

Park Station Newsletter



Thursday, March 30, 2023





Captain's Message

Captain Jack Hart Commanding Officer Park Station

Inside this issue:

mside ims issue.	
Captain's Message	1-2
Community Matters	3-8
Community Meeting	9
Employee/Officer of the Month	10
Park Station Photos	11-12
Crime Stats	13-15
Crime Maps	16-19
Notable Arrests	20
Bias-Free Policing	21-25
SFPAL Youth Programs	26
SFPD Cadet Program	27
ALERT Team	28
SFPD Surveys	29
Safety Tips	30-33
Bike Information	34
SFPD Recruitment	35-36
Definitions	37-38
Resources	39-42

Please follow the below link to SFPD Chief Scott's message: http://sanfranciscopolice.org/chief-police

Hello Park District Residents,

On Thursday January 25th, we had Park Station's Community Police Advisory Board (CPAB) and Station Community Meeting. Even though it was the night before the Memphis videos were released, I had a pretty good idea of what the fact pattern was and what the videos were likely to show. The question on everyone's mind was: "could this happen here at SFPD?" I gave a clear answer: while we are all human beings and everything that is human—good, bad, and evil—rests within us and could theoretically be exposed under the right circumstances, for about 100 reasons including who SFPD is, our culture, our experience, our expertise, our growth over the past 10 years of policy and procedural changes, how we empower leadership from the bottom-up on the organizational chart, and our excellent Critical Mindset Coordinated Response (CMCR) and Crisis Intervention Team (CIT) training, what happened in Memphis is really, really not going to happen here.

I showed two SFPD Training videos to attendees on pre-incident planning and foot pursuits that SFPD members all learned in CMCR, team CIT, and other classes/ trainings. While in Memphis there was no leadership, no teamwork, no plan, no restraint, no emotional intelligence, and no heart, SFPD at its best—and consistently over time—does things better, differently, and courageously. Frame by frame I was able to prove to our community members that SFPD not only acts with integrity and character as a whole, but that we strive to maximize discretionary time, that we meet people with a calm resolve (not the unjustified screaming of expletives), that we have plans to deal with the many phases of foot pursuits, that we have the courage to intervene, and that we immediately render aid. Even without these training videos, we intuitively know that we are better than we were 5 to 10 years ago.



Meeting:
Wednesday, April
26, 2023
See page 9 for more

Next Community

See page 9 for more information

Please follow the below link to subscribe to our newsletter list: http://sanfranciscopo-lice.org/park-newsletters
Please follow us on

Please follow us on Twitter @SFPDPark

CAPTAIN'S MESSAGE (CONTINUED)

Just having someone on an "A" priority run of an armed person in crisis, elicits a frontline leader to say on the radio: "time, distance, formulate a plan." This is an adrenaline pattern-interrupt and an external reminder that we are better and more effective when we manage our emotions, engage the thinking part of our brain while quieting the fight-or-flight amygdala response, and jointly manage our work roles and flow toward the ultimate goal of "Safety with Respect." Patrol Officers across the Department can easily relay individual stories of how they have seen our teamwork improve since they came in the Department, the clear policies, procedures, and culture that dictate clearly how to interact with those in highly volatile situations, and how Memphis is just not who we are.

Please join us at our next virtual community meeting to view these videos, to discuss SFPD's policies, procedures, and culture, and to have your questions answered on crime trends, public safety issues, crime prevention, community building, and neighborhood resilience.

To register for the next community meeting, please click on the link below.

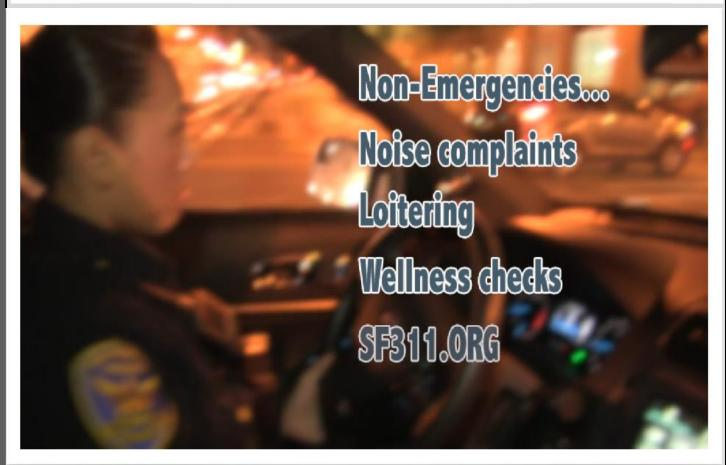
https://bit.ly/ParkCommMtgApril2023

Best,

Jack

COMMUNITY MATTERS





COMMUNITY MATTERS

<u>City Attorney statement on seeking Court clarification in homeless encampments lawsuit to resolve</u> untenable conflict between federal court orders - City Attorney of San Francisco (sfcityattorney.org)

City Attorney statement on seeking Court clarification in homeless encampments lawsuit to resolve untenable conflict between federal court orders

January 3, 2023

City Attorney David Chiu filed a motion today in the U.S. District Court for the Northern District of California seeking clarification on Judge Donna Ryu's order in Coalition on Homelessness v. City and County of San Francisco

SAN FRANCISCO (January 3, 2023) — City Attorney David Chiu filed a motion today in the U.S. District Court for the Northern District of California seeking clarification on Judge Donna Ryu's order in Coalition on Homelessness v. City and County of San Francisco. The December 23 order prohibits San Francisco from threatening to enforce certain sitting, lying, and sleeping laws against "involuntarily homeless individuals" as long as the number of people experiencing homelessness exceeds the number of available shelter beds. However, whether the Court meant "involuntarily homeless individuals" to include all people in San Francisco who are experiencing homelessness is in contention and is what the City is seeking clarification on.



City Attorney David Chiu

In addition to the practical implications,
Judge Ryu's order potentially conflicts with
another federal court order that the City is
subject to in Hastings College of the Law v.
City and County of San Francisco. In that
stipulated injunction, the Court mandated
San Francisco conduct enhanced
enforcement in the Tenderloin against
individuals who have refused shelter offers in
order to prevent re-encampment.

City Attorney Chiu released the following statement on the motion for clarification:

COMMUNITY MEETING

"Without clarification, the Court's order puts San Francisco in an impossible situation, practically and legally. I am concerned that this order, if interpreted broadly, will lead to more people suffering on our City streets.

It defies logic to require that San Francisco have shelter for all persons experiencing homelessness before San Francisco may enforce these laws against any one person, even after that individual has refused adequate shelter. It would take years and an additional \$1.45 billion to build the required shelter beds and provide homeless services, and many beds would go unused as people refused shelter.

The City must be allowed to balance both addressing homelessness with services and shelter with maintaining healthy and safe streets. We sincerely hope the Court will recognize the need for this balance as this case moves forward.


San Francisco must also be able to balance our legal obligations. As of now, one federal court order limits the City's enforcement and another federal court order mandates enhanced enforcement. These two orders cannot exist harmoniously without further clarification, and we urge the Court to interpret the meaning of "involuntarily homeless" consistent with the Ninth Circuit's decisions in *Johnson v. Grants Pass* and *Martin v. Boise*.

San Francisco has invested more in permanent supportive housing and homelessness than any other city in the Western United States. The City engages, shelters, and houses tens of thousands of people each year. City employees work diligently to provide services and shelter to people experiencing homeless to help alleviate what has become a nationwide, intractable problem. The City will continue to offer services and shelter and is committed to addressing our homelessness crisis for the good of all San Franciscans."

The motion for clarification can be found here.

2023-01-03-Dkt-70-CCSFs-Admin-Motion-for-Clarification-of-Order-re-MPI.pdf (sfcityattorney.org)

COMMUNITY POLICE ACADEMY



For community members age 18+

San Francisco Police Academy 350 Amber Drive San Francisco, CA 94131

Schedule and Topics

2/23	6:30 PM-9:00 PM	Introduction & Community Policing
3/02	6:30 PM-9:00 PM	
3/09	6:30 PM-9:00 PM	Bias Training
3/16	6:30 PM-9:00 PM	Crisis Intervention Team
3/18	8:00 AM-5:00 PM	ALERT Seminar (Traffic Mgmt/K9 Operations/Patrol Vehicle Orientation)
3/23	6:30 PM-9:00 PM	D.E.M. Communications
3/30	6:30 PM-9:00 PM	Force Options/Simulator
4/06	6:30 PM-9:00 PM	Officer Involved Shootings
4/13	6:30 PM-9:00 PM	S.W.A.T. Demonstration
4/20	6:30 PM-9:00 PM	Chief Roundtable/ALERT & Community Presentations/Graduation
		T ₂ /

Partner with us to learn more about law enforcement and community policing.

Application and more information will be posted at www.sanfranciscopolice.org/community-police-academy

Hosted by: San Francisco Police Department Community Engagement Division 1245 3rd Street San Francisco, CA 94158 (415) 558-5595

LGBTQ+ COMMUNITY ADVISORY FORUM

SAN FRANCISCO POLICE DEPARTMENT

Chief's LGBTQ+ Community Advisory Forum







The LGBTQ+ Forum is comprised of a broad diversity of LGBTQ+ members from around the city who meet regularly to discuss community needs and concerns, and to help influence SFPD procedure and policy.

Participation in the Forum is open to anyone within the LGBTQ+ community who lives, works, or attends school in San Francisco.

CONTACT US FOR MORE INFORMATION

LGBTQ.Forum@sfgov.org

"Working together to create a safer and stronger community for all"

VANDALISM GRANT



Get a grant for vandalism-related costs for your small business storefront.

This grant provides up to \$2,000 for vandalism-related costs. Examples of damages include broken windows, broken doors, broken locks, etching on windows, graffiti, and more.

What to do

1. Check if your business is eligible

Your business must:

- · Have a storefront
- · Have less than \$8M in gross revenue in 2021
- · No formula retail except franchises with less than \$8M in gross revenue
- · Have been damaged on or after January 1st, 2022
- · Provide proof of damage

2. Gather information about your business

You must complete the application in its entirety, there is no option to save your application.

We will ask you for information on the following (no documentation required):

- Your Business Account Number (BAN). If you don't know it, you can look it up.
- · Your 2021 gross revenue
- Number of full and part-time employees
- · Primary business owner's household income

3. Complete and sign a W9

We need a completed and signed W9 to process your grant application.

Download a blank W9 form (PDF).

You will be required to upload a W9 when you apply.

4. Gather proof of damage

The form will ask you to upload documents showing proof of damage (some documentation required):

Acceptable proof of damage for the \$1,000 grant:

Submit any two of the following:

- · Receipts for repairs of damage of any amount
- · Police Report Number or 311 Service Request Number
- · Photo of damaged storefront

Acceptable proof of damage for the \$2,000 grant:

Submit the following:

· Receipts for repairs of damage of \$2,000 or more AND

At least 1 of the following:

- · Police Report Number or 311 Service Request Number
- · Photo of damaged storefront

If you do not have a police report number, <u>file a police report now</u> (for any type of property damage **except** graffiti). The report number will be **9** digits and must come from the San Francisco Police Department.

You can <u>file a 311 Service request for damage</u> (for graffiti damage only). The service request number will be **8** digits. For other property damage, you should file a police report.

5. Apply

We will ask you questions about the business owner and the business.

You will upload your proof of damage and W9 and agree to our legal terms.

The entire application will take about 15 minutes if you have all the required information.

URL: https://sf.gov/get-grant-vandalism-related-costs-your-small-business-storefront

COMMUNITY MEETING



Please click on the link below:

https://bit.ly/ParkCommMtgApril2023

EMPLOYEE/OFFICER OF THE MONTH

April Cheng and Officer Brett Kaczmarczyk



Park Station's April Cheng and Officer Brett Kaczmarczyk were honored as employee and officer of the month.

April Cheng has served as Park Station's Captain's executive assistant for several years; her dedication to Park Station and its officers exemplify her unwavering support and commitment to excellence.

Officer Brett Kaczmarczyk has served art Park Station for nearly two decades. He was well known amongst the merchants along the Haight Street corridor as the footbeat officer committed to serving the community and resolving issues, concerns, and problems.

PARK PHOTOS

On February 22, 2023, Park Station hosted a Coffee With A Cop event at a local coffee shop in Cole Valley. Officers met and spoke with residents, listened to residents' concerns, and shared stories.



PARK PHOTOS

On March 7, 2023, Park officers visited the Stepping Stones Pre-school. The officers read a book to the students, answered questions about safety, and showed the students the patrol vehicle.



ROBBERY AND AGGRAVATED ASSAULT

(1 reported incident of robbery occurred from 03/20/23 to 03/26/23) ROBBERIES

CASE NO.	INCIDENT TYPE	DATE / TIME	LOCATION	SUSPECT DESC	SUSPECT VEH
230205048	03074 - Robbery, W/ Force	03/23/2023 18:40:00	200 BLOCK COLLINS	(B1) WM	N/A

(2 reported incidents of aggravated assault occurred from 03/20/23 to 03/26/23) **AGGRAVATED ASSAULTS**

CASE NO.	INCIDENT TYPE	DATE / TIME	LOCATION	SUSPECT DESC	SUSPECT VEH
230204852	04013 - Assault, Aggra- vated, W/ Other Weap- on	03/23/2023 17:20:00	1600 BLOCK HAYES	(S1) BM, 40-45, 6'00" 230	Blue 2019 Har- ley-Davidson CA/24F4146
230205311	04013 - Assault, Aggra- vated, W/ Other Weap- on	03/23/2023 20:43:00	1900 BLOCK PAGE	(B1) OM	N/A

Definitions for abbreviations

UNK/U =	UNKNOWN
S =	SUSPECT
M =	MALE
F =	FEMALE
W =	WHITE
B =	BLACK
A =	ASIAN
Н =	HISPANIC
N/A =	NOT APPLICABLE

Park Station weekly statistics for the week of February 13th to February 19th

N/A	Calls for Service (A, B, & C)
N/A	Incident Reports
4	Burglaries
1	Commercial Burglaries
9	Auto Burglaries
1	Robberies
2	Aggravated Assaults
4	Felony Arrest
2	Misdemeanor Arrest

THEFT FROM VEHICLE

<u>Theft from Vehicle</u>: (9 reported incidents of auto burglary occurred from 03/20/23 to 03/26/23) <u>AUTO BURGLARIES</u>

CASE NO.	INCIDENT TYPE	DATE / TIME	LOCATION	SUSPECT DESC	SUSPECT VEH		
236052669	06244 - Theft, From Locked Vehicle, >\$950	03/20/2023 11:44:00	1400 BLOCK HAIGHT	UNKNOWN	UNKNOWN		
230196221	06244 - Theft, From Locked Vehicle, >\$950	03/20/2023 12:00:00	HAIGHT/MASONIC	(S1) BM, 20-30 (S2) BM, 20-30	RED HONDA		
236052722	06244 - Theft, From Locked Vehicle, >\$950	03/21/2023 13:00:00	NANCY PELOSI/ BOWLING GREEN	UNKNOWN	UNKNOWN		
236052750	06244 - Theft, From Locked Vehicle, >\$950	03/22/2023 22:00:00	1300 BLOCK CLAYTON	UNKNOWN	UNKNOWN		
236052744	06224 - Theft, From Unlocked Vehicle, >\$950	03/23/2023 04:00:00	UNIT BLOCK NOE	UNKNOWN	UNKNOWN		
236054239	06244 - Theft, From Locked Vehicle, >\$950	03/24/2023 11:00:00	NANCY PELOSI/ BOWLING GREEN	UNKNOWN	UNKNOWN		
236054132	06244 - Theft, From Locked Vehicle, >\$950	03/24/2023 11:15:00	NANCY PELOSI/ BOWLING GREEN	UNKNOWN	UNKNOWN		
230208826	06244 - Theft, From Locked Vehicle, >\$950	03/25/2023 12:00:00	BURNETT/ TWIN PEAKS BLVD	UNKNOWN	UNKNOWN		
230209363	06244 - Theft, From Locked Vehicle, >\$950	03/25/2023 17:25:00	TWIN PEAKS	(S1) BM	Gray Nissan Altima, with reported sto- len plate 9BA- J300/CA		

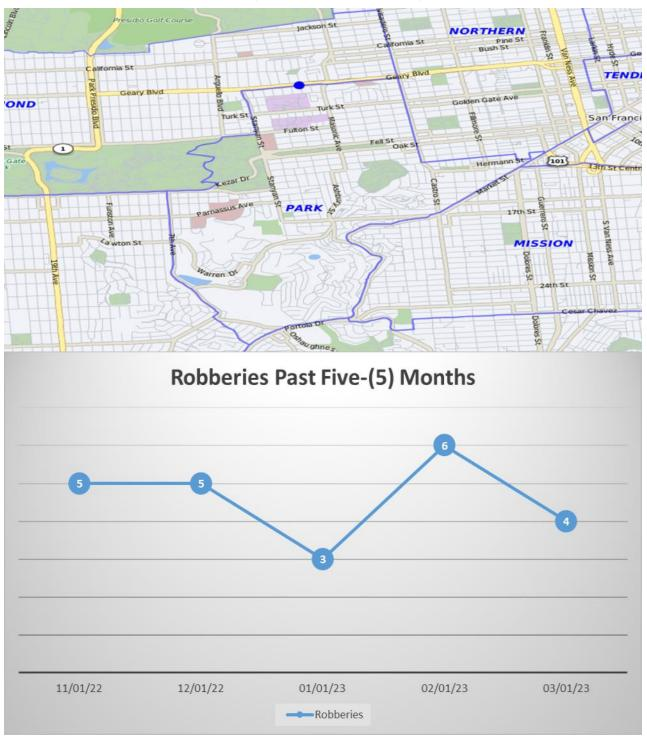
BURGLARY

<u>Burglaries:</u> (5 reported incidents of burglary occurred from 03/20/23 to 03/26/23)

BURGLARIES

CASE NO.	INCIDENT TYPE	DATE / TIME	LOCATION	SUSPECT DESC	SUSPECT VEH
230195320	05011 - Burglary, Apartment House, Forcible Entry	03/20/2023 03:35:00	1400 BLOCK WALLER	UNKNOWN	UNKNOWN
230200402	05041 – Burglary, Residence, Forcible Entry	03/21/2023 16:50:00	UNIT BLOCK FORTUNA	(S1) UM (S2) HM 5'10" 160	STOLEN WHI '97 VOLVO S90, CA/5PQY535
230206018	05173 - Burglary, Other Bldg. Under Constr., Unlawful En- try	03/23/2023 17:00:00	UNIT BLOCK CLAYTON	UNKNOWN	UNKNOWN
230208280	05073 - Burglary, Other Bldg., Unlawful Entry	03/24/2023 17:00:00	2100 BLOCK FULTON	UNKNOWN	UNKNOWN
230210263	05011 - Burglary, Apartment House, Forcible Entry	03/25/2023 09:00:00	1900 BLOCK GROVE	UNKNOWN	UNKNOWN

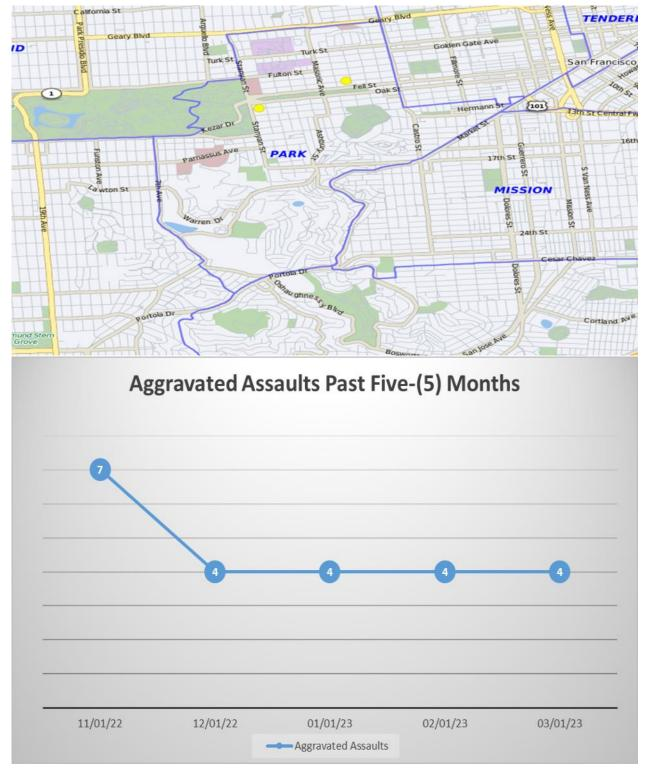
Robberies that occurred in the Park District (from Monday, 03/20/23, to Sunday, 03/26/23)





Assaults that occurred in the Park District

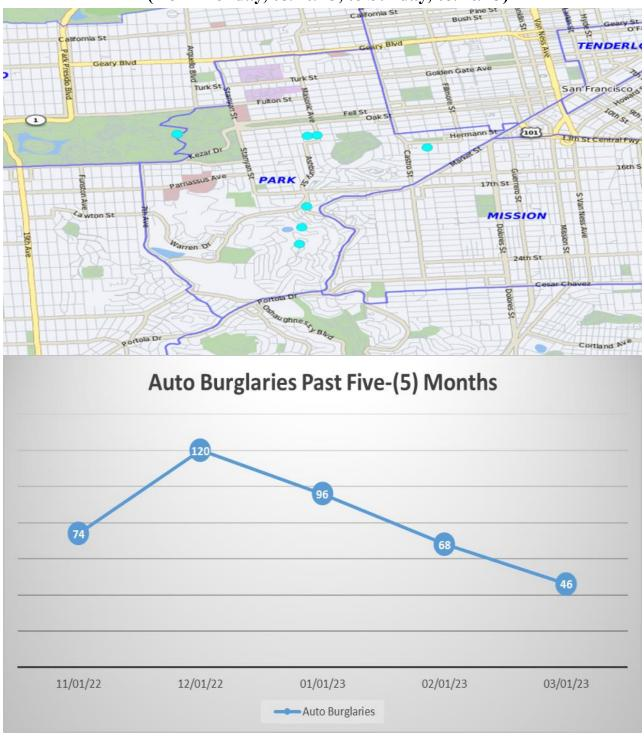
(from Monday, 03/20/23, to Sunday, 03/26/23)





Auto Burglaries that occurred in the Park District

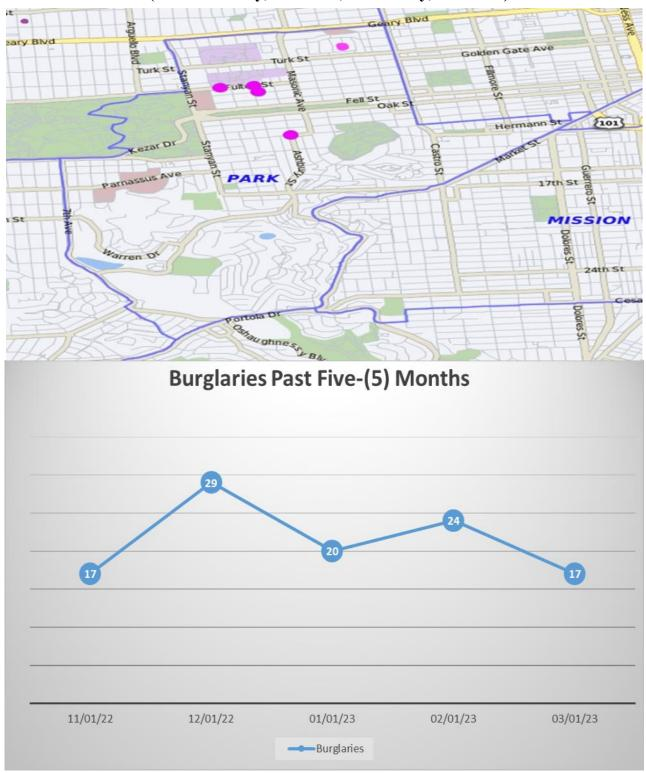
(from Monday, 03/20/23, to Sunday, 03/26/23)





Auto Burglaries

Burglaries that occurred in the Park District (from Monday, 03/20/23, to Sunday, 03/26/23)



NOTABLE CRIMES/ARRESTS

ROBBERY, W/ FORCE; ELDER ADULT OR DEPENDENT ABUSE (NOT EMBEZZLEMENT OR THEFT); NARCOTICS PARA-PHERNALIA, POSSESSION OF; 200 Block Collins St 1840 HRS; #230205048; Arrest made / Assigned to Robbery; In custody at CJ #2; scheduled court appearance 03/24/2023.

Officers responded to the report of a robbery near 200 Collins St. Dispatch informed the officers that an elderly victim was walking home with groceries, when the suspect knocked her down and stole her bag containing groceries. Upon arrival, victim told officers suspect pushed her down and took her bag. Victim pointed across the street towards a group of tents, told the officers that suspect was near on one of the tents, and victim positively identified the suspect who pushed her. Officers detained the suspect without incident and was eventually arrested. During an arrest search on the suspect, officers found the suspect in possession of narcotics paraphernalia.

ASSAULT, AGGRAVATED, W/ OTHER WEAPON; FALSE IMPRISONMENT; SPOUSE, COHABITEE, PARENT OF CHILD IN COMMON, INFLICT INJURY; 1900 Block Page Street; 03/23/2023 2043 HRS; #230205311; Arrest made / Assigned to SVU; In custody at CJ #2; scheduled court appearance 03/24/2023.

Officers responded to the 1900 Block Page St regarding a missing persons report. Upon arrival the initial caller, later identified as the suspect, told the officer that his wife and 6-month-old twins were missing after suspect was unable to contact victim through calls and text messages. During the investigation, victim contacted had dispatch and advised she and her children are safe and not missing. Victim informed dispatch that she had turned off her phone since suspect kept calling and texting her. Victim also told dispatch that she had obtained a DV restraining order against the suspect and was staying temporarily at a friend's home until suspect is served with a TRO. Victim told the officers that a neighbor at her apartment complex contacted her and notified her of the police presence at her home, which prompted her to contact dispatch. Sergeants responded to victim's location, interviewed her and check on the status of her and her children. Officers later responded to victim's location and took over the investigation. Officers then found out that victim previously had unreported DV incident, prompting victim to go to her lawyer and began the filling process of obtaining a restraining order. Due to the TRO currently on file, EPO was not granted by the judge. Officers later responded to the 1900 Block of Page St and arrested the suspect.

BIAS-FREE POLICING

Information for Discussion:

- 1. There are two Department General Orders (DGOs) regarding how to file a complaint against sworn and non-sworn members of the SFPD (DGO 2.04 Citizen Complaints against Officers, DGO 2.05 Citizen Complaints against Non-Sworn Members). If you would like to file a complaint and have a question about to do so after reviewing the text of the DGOs, please contact any district station, where personnel will be happy to walk you through the process.
- 2. If you would like to <u>commend a police officer</u> for exemplary work, follow the hyperlink and choose the option that best suits your taste.
- 3. If you would like to <u>file a complaint about a police officer</u> with the Department of Police Accountability (DPA), please follow the link and use the method that is easiest for you.
- a. The above link regarding filing a complaint also provides you with links to <u>DGO 2.01 General Rules of Conduct</u>, <u>DGO 2.04 Citizen Complaints against Officers</u>, <u>DGO 2.05 Citizen Complaints against Non-Sworn Members</u>, and <u>DGO 2.07 Discipline Process for Sworn Officers</u> if you would like to reference those resources before or after you make a complaint.
- b. The DPA maintains <u>monthly statistical reports</u>, <u>quarterly</u>, <u>and annual reports</u> on its cases and their outcomes. The information is available on its <u>website</u>.
- 4. If you are interested in reviewing the results of <u>quarterly Disciplinary Review Board reports</u> as presented to the Police Commission, the information is available on the Police Commission website.
- 5. On 08/21/2020 the SFPD re-affirmed its commitment to serve the community of San Francisco without bias by updating DGO 5.17 Bias-Free Policing Policy. The SFPD is dedicated to guaranteeing that every person is afforded equal protection under the law. The SFPD's policy is one of the first to incorporate training on "bias by proxy," and explains the best practices to ensure that bias does not affect how its members interact with the community.

BIAS-FREE POLICING

- 6. The Media Relations Unit posts links on Facebook and Twitter quarterly to remind everyone of our whistleblower policy.
- 7. The SFPD is committed to serving the youth in our community, and has created a <u>"Youth Know Your Rights" brochure</u> to explain how it has updated its policies regarding interacting with juveniles. The forms are available in English, Spanish, Chinese, Russian, Vietnamese, and Tagalog. Further information about the SFPD's policies regarding juveniles may be found in <u>DGO 7.01 Policies and Procedures for Juveniles:</u> <u>Detention, Arrest, and Custody.</u>
- 8. Commonly searched for reports:
- a. Use of Force Statistics
- b. Early Intervention System Reports
- c. Firearm Discharge Review Board Quarterly Reports
- d. Internal Affairs Division and Police Commission Sustained Complaints
- e. Demographics of Sworn Members
- 9. Officer-involved shootings (OIS) are complex incidents that are investigated by several different agencies. Prior to May 4, 2019, officer-involved shootings were investigated by the SFPD Homicide Detail, the San Francisco District Attorney's Office, and the SFPD Internal Affairs Division. After that date, the San Francisco District Attorney's Office Independent Investigations Bureau (IIB) replaced the SFPD Homicide Detail as the lead in OIS investigations while the SFPD Investigative Services Detail (ISD) is responsible for examining any ancillary crimes associated with the OIS and assisting the IIB as necessary.
- a. The SFPD is committed to transparency in the wake of an OIS, which is why the Media Relations Unit has an established a <u>protocol for response after an OIS</u>. Media Relations also publishes links on SFPD social media accounts to <u>quarterly updates</u> on OIS investigations.
- b. The SFPD publishes <u>historical data on past OIS</u> incidents.







Everyone deserves to be treated fairly.

SFPD officers undergo Implicit Bias & Procedural Justice training. Our goal is ensure fair, impartial community policing.

We're dedicated to providing Safety With Respect for All.

Learn about our ongoing efforts to eliminate bias and increase accountability at sanfranciscopolice.org/bias-free.





Todos merecemos ser tratados con justicia.

Los oficiales de SFPD se someten a entrenamiento de imparcialidad y justicia procesal. Nuestro objetivo es garantizar policía comunitaria justa y imparcial.

Estamos dedicados a brindar seguridad con respeto para todos.

Conozca nuestros esfuerzos para eliminar el sesgo y elevar la responsabilidad en: sanfranciscopolice.org/bias-free.





每個人都應該得到公平的對待。

SFPD

官員接受不偏不倚的程序及正義 培訓。我們的目標是確保公平 公正的警務。

我們致力提供所有安全及尊重。

想了解更多地消除偏見並增加問責制,

請上網到我們的網站 sanfranciscopolice.org/bias-free。

SFPAL PROGRAM

San Francisco Police Activities League



We offer the following programs to SF youth:

- Fishing
- Flag Football
- SFPAL 49ers
 Football & Cheer
- Jiu-jitsu
- CrossFit
- Law Enforcement Codets
- Virtual Chess
- Virtual Art

Building Community through Youth Sports and Healthy Activities









For More information or registration visit our website a sfpal.org



SFPAL PO Box 31114 San Francisco, CA 94131

SFPD LAW ENFORCEMENT CADET PROGARM



San Francisco Police Activities League



LAW ENFORCEMENT CADETS

-Gain leadership and career skills
-Character development
-Community Service
-Internship at SFPD stations/Bureaus

4-Week summer training

Minimum qualifications:

- -14 20 years old
- Reside or attend school in San Francisco
 - Enrolled in high school/college
 - Have and maintain a 2.0 GPA
- Pass SFPD criminal history background check

Would you like to learn more about the program or SFPAL?
Please visit our website @sfpal.org or contact our office (415) 401-4666





SFPD AUXILIARY LAW ENFORCEMENT RESPONSE TEAM PROGRAM

SAN FRANCISCO POLICE DEPARTMENT

AUXILIARY LAW ENFORCEMENT RESPONSE TEAM







Are you someone who in interested in disaster preparedness and want to help out your community while working hand in hand with Law Enforcement? If so, then the SFPD Volunteer Program, ALERT, is for you!

The San Francisco Police Department's Volunteer Program, ALERT, is a volunteer citizen disaster preparedness and community engagement program. The ALERT program trains members of the public to assist Law Enforcement in essential tasks after a major disaster, and in other identified non-disaster activities. Such tasks may include traffic control, working with other city agencies and community outreach. Volunteers must be 16 years of age, live, work, or attend school in San Francisco.

How to Become an ALERT Volunteer

- ✓ Contact ALERT Program Coordinator to express interest sfpdalert@sfgov.org or call 415-558-5545
- ✓ Pass the DOJ/FBI Background clearance (required every 4 years while you remain an active ALERT Member)
- √ Sign up and complete the two-day new member training and one day Field Training







SFPD SURVEYS



Help Us Improve

Take Our Surveys.

The San Francisco Police Department is committed to excellence in law enforcement and is dedicated to the people, traditions, and diversity of our City. Our mission is to provide service with understanding, response with compassion, performance with integrity and law enforcement with vision.

As part of our ongoing outreach to engage with the community and measure our success, the Department has created a community survey link to obtain valuable community feedback, which will assist the Department in the development of our strategies to meet the needs of the community.

The Department has developed a Foot Beat/Bike Patrol survey to gather valuable community feedback on the effectiveness of the Foot Beat/ Bicycle Patrol, as it relates to community policing and crime strategies and an Implicit Bias survey to measure progress in the Department's commitment to impartial policing and procedural justice.

Please take the time to fill out the Foot Beat/Bicycle and Implicit Bias surveys. If you have already filled out a survey, thank you! Your response will help SFPD better serve our City and continue to support our community through Safety with Respect.

SFPD Foot and Bike Patrol Survey https://www.surveymonkey.com/r/footbeat

SFPD Implicit Bias Survey San Francisco Police Department Implicit Bias Survey (surveymonkey.com)

RESIDENTIAL SAFETY TIPS



Whether you live in a single family home, condo, or a large apartment complex in San Francisco, there are a number of ways you can keep your residence safe and secure. Working together as a community with your neighbors and building management can significantly improve your residential safety.

7 Residential Safety Tips



- Garage: When entering or leaving the garage, watch to ensure door shuts completely. Lock stored bikes to a sturdy rack.
- Car: Always lock your vehicle when parked in your garage and remove all valuables. Never leave garage door opener in your vehicle when parked outside your home.
- Spare Key: Never hide spare keys. If you need to have a spare key available, leave it with a trusted neighbor.

- Open Buzzer: When a visitor rings your bell, confirm who it is by intercom before you grant them access. Similarly, never let strangers follow you through the front door.
- Security Cameras & Alarm Systems: Cost effective tools for preventing crime and identifying criminals.
- Continuous Light Timers: Installing timers on the exterior of your residence is an effective and energy efficient way to deter criminal activity.
- Doors/Windows: Always keep doors and windows locked.

Door and Window Safety

Doors:

- . Should be made of solid wood or metal
- Have a single cylinder deadbolt lock and a 1-inch bolt
- Have a front door viewer or peep hole with a 180-degree range
- · Clearly display unit number

Windows:

- Replace if glass is cracked and replace all damaged or missing locks
- Ground level windows should be burglary resistant: consider purchasing windows with reinforcement wire, laminate, or tempered glass
- Polycarbonate plastic or metal grates can be installed over existing ground level windows
- Windows above ground level are not considered secure: if used for ventilation, lock in position and keep open no more than 3 inches

EAFETY AWARENESS FOR EVERYONE STSAfe.org

San Francisco SAFE

Empowering Communities to Create a Safer San Francisco

- · Neighborhood Watch
- Community Organizing
- · Security Assessments
- Safety Education

Keep property in good repair. Maintain visibility to your neighbors for increased safety.



PACKAGE THEFT PREVENTION



PACKAGE THEFT PREVENTION GUIDE

One rarely falls in love without being as much attracted to what is interestingly wrong with someone as what is objectively healthy

■ WON'T BE HOME?

Use the "Hold Package" option at USPS.com to have packages held at location post office for pick up. You can also arrange for neighborhoods to pick up any packages that might be delivered.

USE SPECIAL SERVICES

Use USPS special services like Signature Confirmation or Registered Mail to add a layer of security.

REQUEST NONDESCRIPT PACKAGING

When completing your online order, opt for packaging that conceals the item or select the 'gift' option to ensure package arrives in a plain box especially when ordering from a high-end store.

NETWORK WITH NEIGHBORS

Neighborhood groups on social media or community apps can provide a system for reporting suspicious activity. This is also a good way to keep your deliveries and neighborhood secure.

PORCH AREA VISIBILITY

Keep the porch area clear and visible. The more likely a would-be thief is to be seen, the more likely they are to choose another target.

CUSTOMIZE DELIVERIES

Customize deliveries by adding specific delivery instructions using USPS.com and your tracking number. You can also schedule packages to arrive when you are home or reroute packages.

DELIVER TO SECURE LOCATIONS

Send packages to secure locations such as Amazon Lockers, FedEx and UPS locations, P.O. Boxes, and local post office.

USE MODERN ALTERNATIVES

Take advantage of contemporary options like smart lockers, lockboxes, cameras, motion detection lighting, alarms like Package Guard, and services like Doorman.



GARAGE DOOR BREAK-IN PREVENTION



PREVENT GARAGE DOOR BREAK-INS

Garages can sometimes be the most vulnerable area of the home and they are often the entry point most targeted by thieves because of the easy access to the home. Here are some tips to help secure your garage and protect it from theft.





ALWAYS CLOSE YOUR GARAGE DOOR

This may seem obvious, but just drive through any residential neighborhood and you'll likely see a few wide-open garage doors. This is an invitation to burglars and at the very least, you're allowing passersby to easily view the contents of your garage.



INSTALL MOTION-SENSITIVE LIGHTS

Homes and garages with poor exterior lighting become more appealing targets for burglars. Ensure all entry points are well-lit. Constant lighting supplemented by motion sensitive lighting is best.



REINFORCE THE GLASS ON THE GARAGE DOOR

Add vinyl adhesive to reinforce garage windows. You can also opt for a frosted or translucent glass design to allow sunlight in while obscuring contents inside.



DON'T LEAVE GARAGE DOOR REMOTE IN YOUR CAR

A garage door remote is basically another key into your home and thieves won't hesitate to use it if they find it. Opt to use a remote on a



INSTALL AN INTERIOR MANUAL GARAGE DOOR LOCK

When leaving on a vacation or for extended periods of time, disconnect automatic door motor and install a manual lock.



TIE EMERGENCY RELEASE CORD

Tving your emergency release cord into a small ball will make it more difficult to reach by thieves who manage to break the garage windows.



INSTALL SURVEILLANCE CAMERAS

There should be at least 1 exterior mounted camera facing the street and registered with the D.A.'s office.



SECURE ANY VALUABLES

Keep all tools in cabinet systems with locks and be sure to hang and lock any bicycles. As much as possible, try to avoid keeping valuable items in the garage or inside vehicles.



HAVE A QUALITY, FUNCTIONING GARAGE DOOR

Garage doors should be as secure, sturdy, and well-built as your front door and should remain in good condition and tight fitting. Deadbolts should also be added to the garage-to-house door.



INSTALL INTERIOR MAIL SLOT HOOD COVER

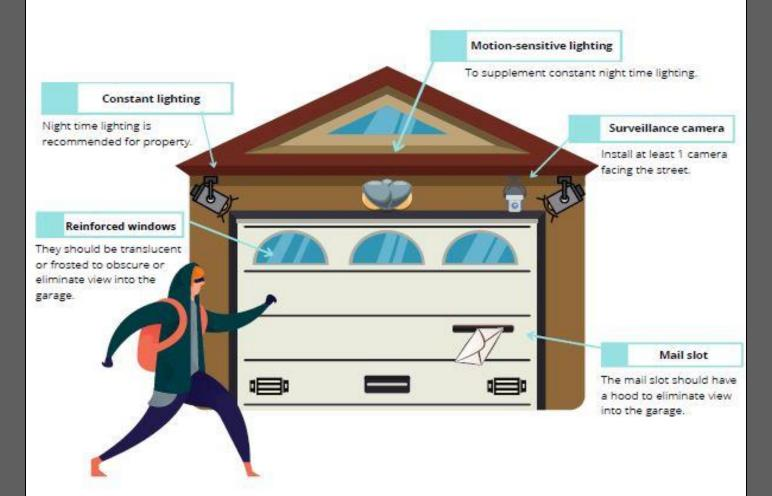
If the garage door is equipped with a mail slot, a hood cover will prevent any view into the garage and its contents, eliminating enticement to enter.

GARAGE DOOR BREAK-IN PREVENTION



PREVENT GARAGE DOOR BREAK-INS

ANATOMY OF A SAFE GARAGE



Your home is only as safe as its weakest entry point.

Your garage is an important part of your home and securing your garage is one of the most essential steps to securing your entire home. It is always recommended to regularly check and update your home's security system and safety measures.

For more information, please contact SF SAFE at (415) 553-1984 or visit sfsafe.org.

BIKE INFORMATION



YOUR BIKE HAS BEEN STOLEN. NOW WHAT?

Here's what you should do next to increase your chances of recovering your bike:

File a Police Report

You can do this in one of three ways:

- Online at sanfranciscopolice.org/reports
- Via phone by calling (415) 553-0123
- In person by going directly to your district police station

Call or Email SF SAFE

Give us a call so we can list your bike as stolen on our database. You can reach us at (415) 553-1984 or info@sfsafe.org.

Register

If you haven't done so already, register your bike at nonprofit bike registry, bikeindex.org. If you are already registered, take action to





Read Up

SF SAFE recommends ready "What to Do After Your Bike Has Been Stolen" on Medium. The article has a multitude of gems about where and how to post about your bike on social media to increase chances of recovering it.

Create a Google Alert

By creating a Google alert for bikes being sold that match the make and model of your bike, you increase your chance of finding it.

non't Recover Your Bike Yourself

If you see your bike for sale on Craigslist or OfferUpNow.com, don't try to recover it yourself. Contact SFPD directly.

Keep in Touch

If the police contact you to return your bike or if you recover it, please let us know! That way, SF SAFE can keep our files updated.



Visit www.sfsafe.org for more safety tips

If you have any questions, please email safebikessf@sfsafe.org



SHARING THE ROAD WITH CYCLISTS

When it comes to safely sharing the road with cyclists, it's paramount for drivers to learn how to coexist.

Share the Road

When out and about, drivers need to be evermindful of sharing the road with cyclists.

Follow the 3 Foot Rule

Maintain a distance of 36 inches from cyclists whenever passing them. If possible, keep an even wider berth if there's bad weather or if in a higher speed limit zone.

Be Cautious with Kids

Kids can be unpredictable since their motor skills and decision-making faculties aren't fully developed. Be on alert when driving near schools and residential areas.

Stay Off the Horn

Sudden hoking might startle a cyclist and can cause them to swerve into traffic or off the road.

Mind Your Blind Spots

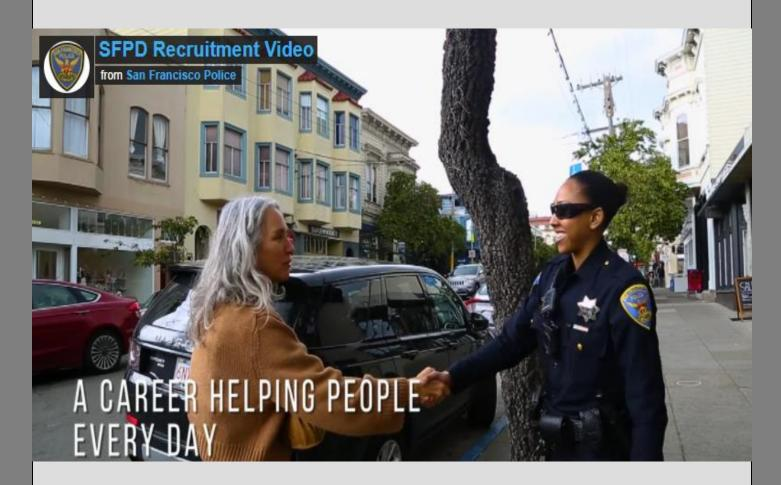
Drivers should double-check their mirrors when changing lanes, making turns, and especially before opening their car door after parking.

Be Patient

Don't tailgate a cyclist. When you need to pass one, patiently wait until it's safe to do so.



SFPD RECRUITMENT



Click on photo to watch SFPD Recruitment Video

NOW'S THE TIME

JOIN THE SFPD GO TO SEPDCAREERS.COM





Join the SFPD - and be part of San Francisco's finest!

San Francisco is a world-class city with a world-class police force. From Fisherman's Wharf to Golden Gate Park and from Nob Hill to the Tenderloin, whether we're on foot patrol, horseback, or in squad cars, investigating felonies, responding to emergencies or leading classes on public safety, we're working with you to help keep our community safe.

"The San Francisco Police Department offers qualified men and women the opportunity to make a positive difference in our citizens' daily lives. I encourage you to apply today to see how you can become one of San Francisco's finest."

- Chief William Scott

Applying is easy!


We are accepting Entry Level (Q-2) Police Officer applications. To apply please follow the 2-step process:

- 1. Apply with the City and County of San Francisco at www.jobaps.com/sf (Entry Level (Q-2) Police Officer)
- Go to <u>www.nationaltestingnetwork.com</u>, choose law enforcement and register to take the San Francisco Police Department's Written Examination*.

*As part of this process, you will need to establish an account with NTN. A fee is required to take the written examination. Candidates with demonstrated financial hardship may submit a request to have the fee waived prior to test registration. See "Candidate FAQ #27" on the NTN website (https://nationaltestingnetwork.com/publicsafetyjobs/faqs.cfm) to learn more on how to apply for a fee waiver.

Have Questions? Contact the San Francisco Police Department Recruitment Unit

1245 3rd Street, 5th Floor, San Francisco, CA 94158 Phone: 415-837-7270







The San Francisco Police Department values diversity in its workforce, and is committed to fair and equal treatment of all applicants for employment. Discrimination on the basis of sex, race, religion, color, national origin, ancestry, disability, medical condition, marital status, sexual orientation, or other protected categories is prohibited and unlawful.

DEFINITION OF SUSPICIOUS ACTIVITY

Suspicious activity is any observed behavior that could indicate a crime-related incident has been committed, or about to be committed. Unusual items or situations: A vehicle is parked in an odd location, a package/luggage is unattended, a window/door is open that is usually closed, or other out-of-the-ordinary situations occur.

Examples of Suspicious Activity:

- An individual peering into vehicles, to try, and locate any valuables left unattended.
- An individual trying door handles to vehicles, and/or residences to gain access to the vehicle and/ or residence.
- An individual checking front doors of residences to locate any unattended packages, or individuals following delivery trucks to see where the truck is dropping off packages.



CRIME DEFINITIONS

Definitions

Robbery – Robbery is the taking of property from another by using force or by using fear.

Assault – An assault is an unlawful attempt, coupled with the present ability, to commit a violent injury on another person.

Battery - (Misdemeanor battery) is any willful and unlawful touching of another.

(Felony battery) is the use of force or violence upon the person of another that causes serious bodily injury.

*Assault is when a person swings their arm and <u>battery</u> is when that arm makes contact with another person.

Aggravated Assault – Assault upon another person with a deadly weapon or instrument other than a firearm or by any means of force likely to produce great bodily injury.

Burglary – The intent upon entry into a property to commit grand theft, petty theft, or any felony.

Grand Theft – Grand theft is theft committed when the value of the money, labor, or property taken exceeds \$950.

Petty Theft – Theft where the value of the property taken is less than \$950.

PARK STATION'S SOCIAL MEDIA

San Francisco Police Department



Connect with the SFPD and Your Community Read Our Park Station Newsletters!

Please follow the link below to subscribe to our newsletter:

http://sanfranciscopolice.org/park-newsletters

Please follow us on Twitter:

@SFPDPark

For any questions or concerns, please contact us at Park Station's email:

sfpdparkstation@sfgov.org

WHO AND WHEN TO CALL?

3-1-1: Please contact 3-1-1 when the issue is a not an emergency, yet requires City services or, if you simply have questions regarding City services. Non-emergency situations include the following examples: damage to public property, public trees that requires pruning, defective streets or sidewalks, homeless-related issues. 3-1-1 was developed to help the community inform the appropriate City agency regarding a service request.

SF 3-1-1 APP is available to use on your mobile device. Download the APP and its easy to use for many Non-emergency.

Non- Emergency San Francisco Dispatch Line: Pease call the non- emergency dispatch line (415-553-0123) when the scenario does not need immediate response from the San Francisco Police Department. For example, if there is a loud party, a group of loud juveniles loitering in front of your residence, noise complaints, doubled parked vehicles, suspicious activities, or a homeless/nuisance related issue. The non-emergency line is for situations that require the police, but do not require an immediate police response.

9-1-1, please call 9-1-1 immediately if there is a police, fire, medical, or any other emergency. The purpose of San Francisco's 9-1-1 Emergency Telephone System is to provide the community an immediate response of police, fire, or medical personnel for emergency occurrences. To accomplish this, it is imperative that the calls received on the 9-1-1 line be restricted to those situations that require immediate dispatching of police, paramedic, or fire department personnel. For example, crimes or fires that are in-progress, or medical emergencies.

The San Francisco Police Department district station telephone numbers and emails are not monitored. Questions will be answered in the order we receive them. Station emails are not for making police reports nor for reporting a crime. If you need to make a police report, you can call 415-553-0123 or go to your district police station. **If you have an emergency, please call 9-1-1**.

PARK STATION CONTACTS

Commanding Officer

Captain Jack Hart Jack.Hart@sfgov.org

Day Lieutenant

Lieutenant Nicholas Chorley Nicholas. Chorley@sfgov.org

Day Lieutenant

Lieutenant Carla Hurley Carla.Hurley@sfgov.org

Night Lieutenant

Lieutenant Jennifer Dorantes Jennifer.Dorantes@sfgov.org

Night Lieutenant

Lieutenant Robert Walker Robert.Walker@sfgov.org

Permits

Officer Ron Quock Ronald.Quock@sfgov.org

District 1 Supervisor

Supervisor Connie Chan Chanstaff@sfgov.org

District 2 Supervisor

Supervisor Catherine Stefani Catherine.Stefani@sfgov.org

District 5 Supervisor

Supervisor Dean Preston Prestonstaff@sfgov.org

District 7 Supervisor

Supervisor Myrna Medgar Melgarstaff@sfgov.org

District 8 Supervisor

Supervisor Rafael Mandelman Rafael.Mandelman@sfgov.org

Park District City Attorney

Marc Price Wolf Marc.price.wolf@sfcityatty.org

CONTACT INFORMATION

Captain Jack Hart Park Police Station

Commanding Officer 1899 Waller Street

Park Police District San Francisco, CA 94117

415-242-3030 415-242-3000

Emergency Crimes in progress: 911

Number to use if calling 911 from a cell phone: 415-553-8090

SFPD Non Emergency line: 415-553-0123

Park Station Tip line: **415-731-2865**

Operation Outreach Homeless Issues: 415-309-0806

Park District Permits: Officer Davies: 415-242-3032

SFPD Website www.sfgov.org/police (Includes on-line reporting of Theft, Lost Property, Vandalism, Vehicle Burglary or Tampering, Harassing Phone Calls. The SFPD website also provides crime maps.)

SAFE - 415-553-1984, call to learn more about SAFE, schedule a home assessment or start a neighborhood watch.

311: Call **3-1-1** / TTY: **415-701-2323**.

For any questions or concerns, please contact us at Park Station's email:

sfpdparkstation@sfgov.org