

Park Station Newsletter



Thursday, October 10, 2019



Captain Una Bailey Commanding Officer Park Station

Inside this issue:	
Captain's Message	1-2
Bike, Walk, Roll to School	3-4
Coffee with a Cop	5
Movie Night	6
Cole Street Fair	7
Cold Cases	8
Property Tax Workshop	9
Arrest of the week	10
Crime Map	11
Crime Stats	12-14
Distracted Driving	15-16
SF Safe Bike Registry	17-20
Syringe Disposal	21
Helpful Tips	22-27
SFPD Recruitment	28
Bias-Free Policing	29-31
Definitions	32-33
730 Stanyan Street	34
Community Meeting	35
Park Station Vision	36
Resources	37-40

Please follow the below link to SFPD Chief Scott's message: <u>http://</u> <u>sanfranciscopolice.org/chief</u>



Captain Bailey's Message

Hello all,

Today I am going to talk to you about the posting of "No Trespassing signs" on the outside of your property. You may notice as you walk down Haight Street yellow "No Trespassing" signs posted in various store fronts and also in many neighborhood residents doorways. These "No Trespassing" signs which are signed by the property owner and posted in conspicuous places on their buildings and in windows request enforcement of Municipal Police Code section 25(a) MPC "No Trespassing" on their property.

When the owner of a property posts the "No trespassing "sign it serves as a notice to all that nobody is allowed to remain on the property. It allows law enforcement to advise or cite any individual for trespassing who is seen to be in violation of the sign. It does not require the owner to call the police to enforce the sign as their signature on the conspicuously posted sign is sufficient to enforce the ordinance in their absence. The sign can be enforced 24hrs 7 days /week if so noted on the sign or the owner can decide that the sign only be enforced at particular times of the day as many business owners do.

The first violation of the Section 25(a) MPC is an infraction. A second violation within 24hrs is a misdemeanor 26MPC. i.e. an individual who was cited once is again at the same location within 24 hours in violation of the posted sign.

Please review a copy of the sign on the next page. The signs are yellow in color and are effective for 12 months at a time. When the sign expires post another sign with a new date.

These signs are available at all Police Stations. You can print the sign in this newsletter, sign it and post it and email a copy of the signed copy to Park Station (sfpdparkstation@sfgov.org).

Be safe

Captain Una Bailey



Next Community Meeting:

Tuesday, November12, 2019 7:00p.m.-8:00p.m.

Park Station's Community Room 1899 Waller Street

Please follow the below link to subscribe to our newsletter list: <u>http://</u> <u>sanfranciscopo-</u> <u>lice.org/park-</u> <u>newsletters</u> Please follow us on Twitter SFPDPark.

NO TRESPASSING

REQUEST FOR ENFORCEMENT OF MUNICIPAL POLICE CODE SECTION 25

San Francisco Municipal Police Code Section 25 provides that no person shall willfully remain upon any private property or business premises after being notified to leave by the owner, lessee, or other person in charge. Notice may be oral or in the form of a written notice posted in a conspicuous place.

A violation of Section 25 is an infraction. A second violation within 24 hours (Section 26) is a misdemeanor.

To the San Francisco Police Department:

I hereby request that the San Francisco Police Department enforce the above Municipal Police Code Sections on my behalf and in my absence. I have given no person(s) permission to sleep, lie, or in any way remain within my doorway located at ________ (private property).

I further state that I will notify the San Francisco Police Department in writing within 24 hours if I do give a person(s) permission to sleep, lie, or in any way remain within said doorway, providing the Police Department with the person(s) name.

I agree to post a copy of this notice in a location where it will be visible to all persons within the said area. I understand that this letter of request expires twelve months after the below – signed date.

Signature of owner or agent	Date:
Address	
2 copies: 1 to Owner and 1 to SFPD	
AGENT TO PO	ST

BIKE, WALK AND ROLL TO SCHOOL

On October 9th students from the Chinese Immersion School participated in the Bike, Walk and Roll to School. Park Station Officers rode and walked with the students from Waller and Stanyan to their school at Waller and Masonic. The weather was perfect and a good time was had by all.



BIKE, WALK AND ROLL TO SCHOOL

Officer Granucci talks with the students from the Chinese Immersion School about biking and walking safety before the start of the event, she emphasized when riding a bike to stop at each intersection and look both ways before continuing.



COFFEE WITH A COP

National Coffee with a Cop, October 2, 2019, community members met with Captain Bailey and Park Station Officers at Wooden Coffee House, approximately 15 community members had chance to talk with Captain Bailey and Park Station Officers about any concerns in their neighborhood.



MOVIE NIGHT

Midtown Terrace Homeowners Association ~Presents~

MOVIE NIGHT IN THE PARK

Midtown Terrace Playground Friday, October 18 Showtime: 6:30pm

Disneys

The Jungle Book

(The original animated version)

Free family-friendly fun Popcorn & beverages Bring blankets & dress warmly



With generous support from Mike Gharib (Twin Peaks Petroleum) and Recology

COLE VALLEY STREET FAIR



On Sunday September 29, 2019, Captain Bailey visited the 17th annual Cole Valley Fair. The above photo shows Captain Bailey with ALERT volunteer members and members of the Cole Valley Improvement Association.



One of the many booths at the Cole Valley Fair was local business Wee Scotty. Wee Scotty located at 609 Clement Street is a fashion school, boutique and design house. Lynne and her staff have taught numerous children to sew, helped countless brides look their best on their wedding day, and designed clothing and prototypes for many local and national brands.

COLD CASES

COLD CASES



PROPERTY TAX WORKSHOP

SF Assessor Carmen Chu

cordially invites you to attend her upcoming

Property Tax Savings Workshops hosted at SF Public Library branch locations



Property Tax Savings is a free educational workshop for families and senior homeowners. The workshop will cover how your property taxes are calculated and share tax savings that you may be eligible for as a homeowner in California.



Join us for one of our free workshops at a local public library near you!

2019 Schedule

July 25 Potrero	Potrero Branch, 1616 20th Street Thursday, July 25, 2019 6:30 - 7:30 pm
August 27 Eureka Valley	Eureka Valley Branch, 1 Jose Sarria Court Tuesday, August 27, 2019 6:30 - 7:30 pm
September 25 Merced	Merced Branch, 155 Winston Drive Wednesday, September 25, 2019 6:30 - 7:30 pm
October 12 Portola	Portola Branch, 380 Bacon Street Saturday, October 12, 2019 1:00 - 2:00 pm
Who should attend:	Current & prospective homeowners Families & seniors
More info:	(415) 554-7434



Some of Park Station's Arrests for the week

Burglary, Hot Prowl, Unlawful Entry; Trespassing, 09/30/19 0816 Hrs. 1200 block of 7th Ave.

On 09/30/19 at approximately 0816 hours, Park Station officers were dispatched to a possible burglary in progress at the apartment complex on 7th Avenue. Dispatch broadcasted a description of the suspect. A Park Station sergeant observed and detained a suspect in the area who matched the burglary suspect's description. The suspect was entering a garage when he was detained. Officers contacted numerous victims of the apartment complex who advised that the suspect was going in and out of the complex's backyard and garage, attempting to take bicycles and other items. A cold show was conducted which positively identified the detained suspect as the burglary suspect. After further investigation, the suspect was arrested and booked accordingly for the above listed charges

<u>Vehicle, Stolen; Theft from Unlocked Vehicle; Possession of Stolen Property, 09/30/19 1852 Hrs.</u> 800 Block of Baker St.

On 09/30/19 at approximately 1852 hours, Park station officers were dispatched to the 800 block of Baker Street regarding a stolen vehicle. Dispatch advised that two suspects were inside of a black Mini Cooper. Upon arrival, officers found a Mini Cooper occupied by a male driver and female passenger. Both suspects were detained without incident. Officers on scene recognized the male suspect from a vehicle burglary report they took earlier in the day. During the earlier call, the officers were able to review surveillance video from the theft and determined that the suspect in the theft was the same male suspect in the stolen vehicle. A search of the stolen vehicle was conducted. Officers located stolen property inside the stolen vehicle which had been taken from the previous theft. A cold show was conducted with the witnesses of the theft who positively identified the male suspect. It could not be established that the female passenger was involved in the theft or any other crime. She was found to have a \$2,500 misdemeanor warrant from Union City for stolen property. After further investigation, the suspect was arrested and booked accordingly for the above listed charges and the passenger was booked for her warrant.

Civil Side Walk Violation, 10/01/19, 08:25 HRS. Area of Haight Street

On 10/01/19 approximately at 0825 hours, the officers were in full uniform and operating marked police vehicle when they observed the subject laying down on the sidewalk in violation of the sit/lie ordinance. They made contact with the subject and cited him for 168 (b) MPC. The officers offered outreach services, but the subject denied services.

Warrant Arrest, Enroute to Adult Authority, 09/30/19, 17:10 HRS. Area of Haight Street

On 9/30/19 at approximately 1720 hours, in full uniform in the area of Masonic Ave and Haight St. Officers noticed two suspects walking in the street outside of the marked crosswalk. Two subjects were walking northbound across Haight St and eventually entered the painted pedestrian crosswalk approximately half way across. Both were approached by the officers and later were identified via SFMUGS. Suspect #1 had an active no-bail warrant for his arrest and was placed in handcuffs and transported to Park Station for booking. Suspect #2 was cited and released at the scene.

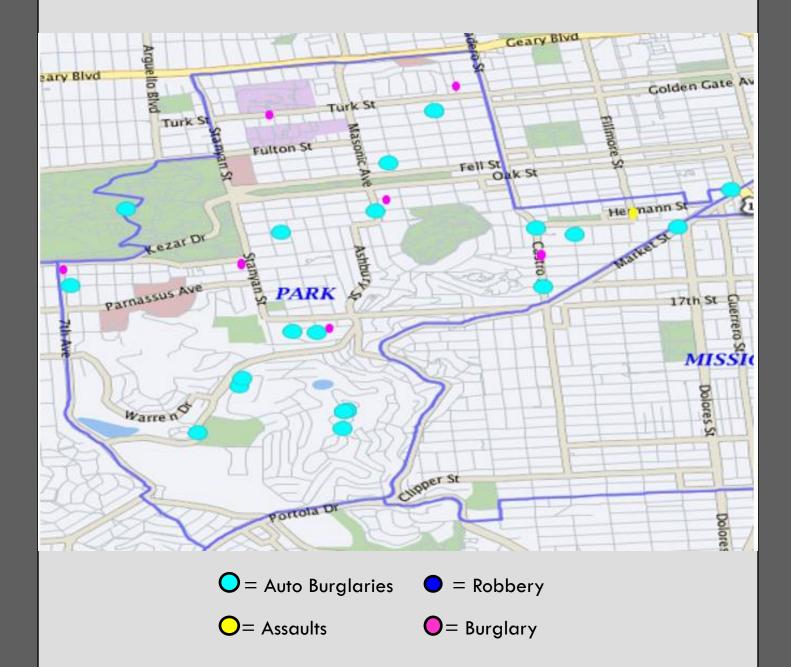
Warrant Arrest, Enroute to outside Jurisdiction, 09/30/19, 10:42 HRS. Area of Haight St.

On 09/30/19, at approximately 1022 hours, officers responded to the above location on a subject who was lying across the sidewalk. The subject's body was from the edge of the sidewalk where his legs were facing the building, blocking the sidewalk. The officers contacted the subject and a computer query for wants revealed that the subject had a warrant from Marin County Sherriff's Department for \$20,000, two warrants from Sonoma County for \$70,000, and a warrant from Sebastopol P.D for \$5,000. The subject was arrested and transported to County Jail.

Page 11

DISTRICT CRIME MAP

Various Crimes that occurred in the Park District (from Monday, 09/30/19 to Sunday, 10/6/19)



THEFT FROM VEHICLE

Theft from a Vehicle:

(28 reported incidents of theft from vehicles occurred from 09/30/19 to 10/6/19)

INCIDENT TYPE	DATE / TIME	LOCATION	SUSPECT DESCRIPTION	SUSPECT VEHICLE
Theft, From Locked Vehicle, >\$950	09/30/2019 09:30:00	Twin Peaks	Unknown	Unknown
Theft, From Locked Vehicle, >\$950	09/30/2019 10:00:00	Baker / Golden Gate	Unknown	Unknown
Theft, From Locked Vehicle, >\$950	09/30/2019 10:15:00	1700 block of Hayes	Unknown	Unknown
Theft, From Locked Vehicle, >\$950	09/30/2019 18:30:00	Unit block of Waller	Unknown	Unknown
Theft, From Unlocked Vehicle, \$50-\$200	09/30/2019 18:48:00	800 block of Baker	НМ	2017 Mini Cooper
Theft, From Locked Vehicle, >\$950	09/30/2019 21:00:00	1500 block of Shrader	Unknown	Unknown
Theft, From Locked Vehicle, >\$950	09/30/2019 21:45:00	500 block of Irving	Unknown	Unknown
Theft, From Locked Vehicle, \$200-\$950	10/01/2019 01:10:00	Twin Peaks	Unknown	Unknown
Theft, From Locked Vehicle, >\$950	10/01/2019 14:00:00	Bowling Green / Nancy Pelosi	Unknown	Unknown
Theft, From Locked Vehicle, Att.	10/01/2019 18:30:00	Unit block of Castro	S1) Unk WM, 30-35, 6'00", 130 (S2) Unk WF	White, 4DR Sedan
Theft, From Locked Vehicle, >\$950	10/03/2019 02:00:00	Clarendon / Galewood	Unknown	Unknown
Theft, From Locked Vehicle, >\$950	10/03/2019 15:30:00	1600 block of Waller	Unknown	Unknown
Theft, From Locked Vehicle, >\$950	10/03/2019 17:45:00	Unit block of Bowling Green	Unknown	Unknown
Theft, From Locked Vehicle, >\$950	10/03/2019 23:20:00	Twin Peaks	Unknown	Unknown
Theft, From Unlocked Vehicle, >\$950	10/04/2019 00:00:00	500 block of Dellbrook	Unknown	Unknown

BURGLARY

Theft from a Vehicle Continued:

(28 reported incidents of theft from vehicles occurred from 09/30/19 to 10/6/19)

INCIDENT TYPE	DATE / TIME	LOCATION	SUSPECT DESCRIPTION	SUSPECT VEHICLE
Theft, From Locked Vehicle, >\$950	10/04/2019 01:00:00	500 block of Dellbrook	Unknown	Unknown
Theft, From Locked Vehicle, >\$950	10/04/2019 04:15:00	Masonic / Haight	Unknown	Unknown
Theft, From Locked Vehicle, \$200-\$950	10/04/2019 11:30:00	Twin Peaks	Unknown	Unknown
Theft, From Locked Vehicle, >\$950	10/04/2019 19:10:00	Twin Peaks	Unknown	Unknown
Theft, From Locked Vehicle, >\$950	10/04/2019 22:00:00	Twin Peaks	Unknown	Unknown
Theft, From Locked Vehicle, >\$950	10/04/2019 22:00:00	Twin Peaks	Unknown	Unknown
Theft, From Locked Vehicle, >\$950	10/05/2019 09:40:00	Twin Peaks	Unknown	Unknown
Theft, From Locked Vehicle, >\$950	10/05/2019 09:40:00	Twin Peaks	Unknown	Unknown
Theft, From Locked Vehicle, \$200-\$950	10/05/2019 10:45:00	Twin Peaks	Unknown	Unknown
Theft, From Unlocked Vehicle, >\$950	10/06/2019 06:00:00	1500 block of Cole	Unknown	Unknown
Theft, From Locked Vehicle, >\$950	10/06/2019 10:30:00	Castro / 16 th St	Unknown	Unknown
Theft, From Locked Vehicle, >\$950	10/06/2019 11:00:00	Unit block of Noe	Unknown	Unknown
Theft, From Locked Vehicle, \$200-\$950	10/06/2019 13:22:00	Twin Peaks	Unknown	Silver, SUV Gen Motors

BURGLARY, AGGRAVATED ASSAULT AND ROBBERY

Burglary Incidents:

(7 reported incidents of aggravated assaults occurred from 09/30/19 to 10/6/19

INCIDENT TYPE	DATE / TIME	LOCATION	SUSPECT DESCRIPTION	SUSPECT VEHICLE
Burglary, Residence, Unlawful Entry	09/30/2019 02:46:00	100 block of Castro	Unknown	Unknown
Burglary, Hot Prowl, Unlawful Entry	09/30/2019 08:00:00	1200 block of 7 th Ave	WM 5'11 143 lb. Brown hair and Brown eyes	N/A
Burglary, Residence, Forcible Entry	09/30/2019 21:00:00	2700 block of Turk	Unknown	Unknown
Burglary, Hot Prowl, Forcible Entry	10/04/2019 17:00:00	1900 block of Eddy	Unk BM, 20-30, 6'00", 200, Blk	Unknown
Burglary, Residence, Unlawful Entry	10/04/2019 23:00:00	1400 block of Page	Unknown	Unknown
Burglary, Apartment House, Unlawful Entry	10/05/2019 07:57:00	500 block of Frederick	Unknown	Unknown
Burglary, Hot Prowl, Unlawful Entry	10/06/2019 06:00:00	1500 block Cole	Unknown	Unknown

Aggravated Assaults Incidents:

(1 reported incidents of aggravated assaults occurred from 09/30/19 to 10/6/19

INCIDENT TYPE	DATE / TIME	LOCATION	SUSPECT DESCRIPTION	SUSPECT VEHICLE
Assault, Aggravated, w/ Force	10/01/2019 17:05:00	Fillmore / Hermann	Unk BM, 30-35, 6'02", 250, Blk	N/A

<u>Robbery Incidents</u>: (0 reported incidents of robbery occurred from 09/30/19 to 10/6/19)

INCIDENT TYPE	DATE / TIME	LOCATION	SUSPECT DESCRIPTION	SUSPECT VEHICLE





Distracted Driving

Distracted driving is anything that takes your eyes or mind off the road. In the smartphone age, distracted driving is the most dangerous when drivers are using their cell phone behind the wheel.

Whether it is talking, emailing, texting, plugging in directions, using an app or scrolling through social media feeds, using a cell phone is not only dangerous, but also illegal.

In 2017, 3,166 people were killed in distracted driving related crashes across the country, or nearly 10 percent of all traffic deaths.

Using a phone to dial, talk or text triples the risk of a driver getting into a crash. Texting is the most alarming distraction. Sending or reading a text takes your eyes off the road for an average of 5 seconds. At 55 mph, that's like driving the length of a football field with your eyes closed.

Other serious driver distractions such as eating, grooming, reaching for objects on the floor, changing clothes or talking with passengers are just as dangerous. The safest thing drivers can do is put down the phone, focus on the road and just drive.



Distracted Driving Prevention Never Text and Drive

Silence your phone before you drive

Pull over to safe parking spot to make a call

Don't text or call someon you know is driving





Cell Phone Law



Holding a phone while driving is illegal. Any electronic device must be used in a hands-free manner, such as speaker or voice commands. The law applies when at a stop sign or signal.



To use a phone while driving, it must be mounted on the dashboard, windshield (seveninch square in lower right corner or five-inch square in lower left corner), or center console.



When the phone is mounted, drivers can swipe or tap the screen once to activate or deactivate a feature. It is illegal to swipe multiple times, enter information or text.



A first offense ticket is \$162, with additional offenses costing even more.



You may use your phone while holding it for true emergencies, like calling 911.

For additional driver safety tips and resources, visit gosafelyca.org.

Be part of the solution by resisting the urge to talk or text while driving and "Go Safely, California."



CONTACTOTS@OTS.CA.GOV 2208 KAUSEN DRIVE, SUITE 300, ELK GROVE, CA 95758 PH [916] 509-3030 FAX [916] 509-3055





Page 16

DISTRACTED DRIVING







It's easy to feel like driving isn't enough when there's so much more to do. It's normal to feel the urge to grab the phone. But we must stay focused on the road. Not only is holding your phone while driving illegal in the State of California, distracted driving is now the number one cause of roadway crashes. Join us in being part of the solution. Grab the wheel with both hands, enjoy the drive and focus on each other. Here are some ways you can prevent driving distracted:


- Silence your phone before you get behind the wheel and keep it mounted in a legally approved location.
- Never text and drive or use apps or social media while driving.
- Do not eat, drink or program your GPS/MP3 player or other devices while driving.
- If a phone call is necessary or you need to reroute your map, pull over to use those devices.
- If something falls to the floor, pull over to a safe parking spot before trying to reach it.





Page 17


SAFE BIKE REGISTRY



Go to sfsafe.org/safe-bikes to register your bicycle with the SFPD and SAFE BIKES and for other bicycle theft prevention resources.

@SFPDBikeTheft on Twitter







LOCK PROTECT REGISTER

sfsafe.org/safe-bikes

SAFE BIKES is a program of Sati Francisco SAFE in partnership with the SFPD

SAFE BIKE REGISTRY

ANTI-BIKE THEFT TIPS



LOCK PROTECT REGISTER

sfsafe.org/safe-bikes

SAFE BIKES and the SFPD recommend the Sheldon Brown Locking Method.

No locking method is 100% foolproof, but this method is highly effective.

GUIDE FOR LOCKING YOUR BIKE:

- Use the smallest U-lock that works for your bike to minimize the amount of space available for a thief to insert a jack or levers.
- Use a hardened steel U-Lock to secure back wheel inside the rear triangle of the bicycle frame.
- Check to make sure U-lock is secured to an immovable metal object.
- Secure front wheel with cable or second U-lock. Loop cable around the down tube of the bicycle or secure second U-lock to front wheel and down tube.
- Replace quick release skewers and nutted wheels with keyed locking skewers and nuts to ensure wheels and saddles are locked to the bike frame at all times.
- Check with local bike shop for proper installation of locking skewers and advice.



SAFE BIKE REGISTRY

YOU JUST BOUGHT A NEW BICYCLE-NOW WHAT?

FOLLOW THESE STEPS:

- Register and upload receipt and photos of your bicycle at sfsafe.org/safe-bikes.
- Buy a hardened steel U-lock and a secondary lock such as a chain or cable (See locking tools list).
- Replace quick release skewers and nutted wheels with uniquely keyed locking skewers and nuts, which keep wheels and saddles locked to the bike frame at all times.
- Lock your bicycle in your garage the same way you would on the street.
- Take an urban bicycling workshop with the San Francisco Bicycle Coalition to learn safe riding practices. Go to sfbike.org for more information.
- Speak with your local bicycle shop for more help and advice.





TOOLS TO LOCK YOUR BICYCLE

There are many different types of locks for bicycles and many incorrect ways of using them. No locking method is 100% effective.

For best security use a hardened steel U-lock, chain and locking skewers.

U-lock	 Very good deterrent Use the smallest U-lock that works for your bike to minimize the amount of space available for thief to insert a jack or levers
Chain	 Hardened alloy steel with thickness of at least %" thick and heaviest is best
Locking Skewers	 Very good deterrent Replace all quick release parts Check local bike shops for proper installation
Cable	 Recommended for secondary locking device Good security for movable parts

sfsafe.org/safe-bikes. Check it out for important safety information, upcoming events and tools!

PREVENTING BICYCLE THEFT IN GARAGES

Garages and multi-unit apartment buildings with common garage are one of the most vulnerable places for bicycles. Thieves are waiting for the perfect opportunity.

Secure your bicycle in the garage the same way you would on the street!

- Secure to an immovable object or an anchor system.
- Never lock your bike near a window or door.
- Always watch your garage door and make sure it closes completely so unwanted visitors do not enter.
- Contact SAFE at 415-553-1984 or info@sfsafe.org for a residential security survey.

SAFE BIKE REGISTRY

YOUR BICYCLE GETS STOLEN-NOW WHAT?

- File a police report through sf-police.org or visit your local police district station.
- Notify SAFE BIKES at info@sfsafe.org or call 415-553-1984.
- Provide pictures and serial numbers for bicycle with the police report and any identifying marks.
- If you don't have a serial number or pictures, track down your serial number from the point of purchase and/or use stock photos and send them to the investigator immediately.
- File an insurance claim.

INTERNET INVESTIGATIONS

- Post pictures of stolen bicycle to Craigslist, set up a Google alert, and use IFTTT.com.
- If bicycle is found, contact the SFPD investigator.
 DO NOT arrange a meeting and attempt to get your bicycle back.
- Check racklove.com and stolenbikeregistry.com to find your bicycle.
- Follow @SFPDBikeTheft on Twitter for updates on bike theft-related information.

REGISTER YOUR BIKE TODAY! sfsafe.org/safe-bikes

LOCK PROTECT REGISTER

sfsafe.org/safe-bikes

Park Police Station

HAIGHT

RESIDENTS

Page 21

SYRINGE DISPOSAL

IF YOU FIND A SYRINGE PLEASE DO NOT IGNORE IT LET'S WORK TOGETHER FOR A SAFER COMMUNITY

IF YOU FEEL COMFORTABLE RESPONDING:

- 1. DO NOT ATTEMPT TO SNAP, BEND OR BREAK ANY PART OF THE NEEDLE. IF THE CAP IS OFF DO NOT ATTEMPT TO RECAP IT.
- 2. DO GET A HARD PLASTIC, PUNCTURE RESISTANT CONTAINER AND A SET OF TONGS OR PLIERS.
- PLACE THE CONTAINER ON THE GROUND NEXT TO THE SYRINGE.
- PICK UP THE SYRINGE IN THE CENTER WITH THE NEEDLE POINTING AWAY FROM YOU AND PLACE THE SYRINGE IN THE CONTAINER.
- 5. SEAL THE CONTAINER AND BRING TO YOUR LOCAL SYRINGE ACCESS PROGRAM OR DROP IT OFF AT A 24-HOUR DISPOSAL SITE.

IF YOU DO NOT FEEL COMFORTABLE RESPONDING:

YOU CAN TEXT HYA AT 415-630-0744 WITH THE LOCATION AND WE WILL RESPOND THE SOONEST WE CAN, MONDAY - FRIDAY.

OR CALL 311

YOUR LOCAL SYRINGE ACCESS PROBRAM IS LOCATED AT 558 CLAYTON (INSIDE THE HAIGHT ACHBURY FREE CLINIC) MONDAY, WEDNESDAY AND FRIDAY FROM 5:30-7:30PM

24 HOUR DISPOSAL BOXES (UNFORTUNATELY THERE ARE NONE NEAR BY) 33D ELLIS ST. GLIDE PARKING LOT 50 IVY STREET NEAR TOM WADDELL CLINIC 76 IVY STREET NEAR PLEASE TOUCH GARDEN 150 GOLDEN GATE AVE. 149 TURK ST. 45 JONES ST.

AWARENESS SAFETY FOR



415) 553-1984



recommend the use of for Video Surveillance Television System SAFE and SFPD Closed Circuit

CCTV relies on strategic placement of cameras, and observation of the

camera's input captured on monitors.

DISCLAIMER

The information provided is intended to assist you in improving the overall level of security of your home or property. It is not intended to replace existing or proposed security measures.

particular company and their cameras SAFE and SFPD do not endorse any

The cameras found on this document are the most commonly used for residential dwellings.

Page 1 of 2

RING SYSTEM www.ring.com

SEPTEMBER 2018



0

Video Doorbell #2

(Basic) Video Doorbell

Battery-powered



1

LED spotlights and siren (Basic) Spotlight Carn

LED spotlights and siren Mounted Hardwired

(Not Central Monitored)

Alarm Security Kit

0

RING PROTECTION PLUS

Professional monitoring with cellular backup, plus unlimited video recordings.



enables/disables the infrared depending

on the light conditions.

Built-in IR cut-switch that automatically

INFRARED (IR)



NEST Carn Outdoor Hardwired



NEST Alarm System



Hardwired

NEST Carn Indoor Hardwired





The camera's viewing angle determines

IN THE KNOW

how much space the camera will cover.































Vider angled lenses help cut down the # of Video Surveillance should be utilized at your property with at least one camera cameras required for overall coverage. facing towards the address street and camera should be registered with the District Attorney's office

REGISTER YOUR CAMERA

24/7 Continuous Recording

Clips and Timelapses

Activity Zones

Intelligent Alerts

NEST AWARE Monthly subscription for sfdistrictattorney.org/register-your-camera

Park Police Station

SAFE VIDEO SURVEILL

If you connect your camera to a DVR or

other device, it will also need to be

Hardwired

Pro

HD Compatible.

HIGH RESOLUTION



FEATURES

 View and Record in wide screen from remote viewing Pre-Installed 500GB Hard Drive (expandable) up to 3TB
 Longer recording times (up to 30 days) available with use of motion detection and/or resolution adjustments
 IP 66 indoor/outdoor weatherproof cameras

24 LEDS for night vision



Arlo Pro 2 (Arlo.com)

FEATURES
• Works with Alexa for voice control
• Flexible powering options use wire-free, plugged in
• 7 Days of Cloud Recordings
• 855 nn LEDS for night vision(25 ft)
Arlo Smart adds powerful intelligence to your cameras.
Customize alerts to detect people, specific zones, and
contact first responders right from your smart phone's
lock screen (optional service, includes 1-month trail)

Note: The following information is specific to commercial and retail establishments; however, can be applied to any location utilizing video surveillance. Overview

Basic set up and maintenance problems can reduce the effectiveness of many systems.

Resolution – is it good enough for facial recognition.

b. Camera position - are they positioned for clear view of suspect.

- c. Lighting is it adequate to capture clear images both day and night.
 - d. Image detail is the recorder set up for best image detail.
- e. Maintenance are you maintaining your system properly so it can do its job when needed?

Set Up and Maintenance

- Backlighting when sun is bright at doorway, images in front appear darker or even black. Use another light source inside to counteract back light.
 - Low Frame Rate saves on drive space and gives better image quality, but you may not get an image at all (now you see him; now you don't)

SAFE VIDEO SURVEILLANCE RECOMENDATIONS

- Obstructions displays and other objects blocking view should be eliminated.
 - Focus Problems must check system regularly to prevent.

Minimum camera resolution should be 480 horizontal lines.

Good cameras have faster lenses (allows more lighting), larger maximum aperture opening (lets more light into the focal point of the camera) and controls image brightness allows brighter images in dim lighting) - the more lighting, the more depth of field (greater depth of field; the more of the scene is in focus)

Focal Length - some cameras zoom in and out while others have a fixed focal length. The type of cameras used depends on what your needs are

Transaction Areas - anything at a transaction point (cash register, toll booth, etc.), the subject's head should fill at least 15% of the total image in the frame, giving the detail you need.

Lines of Sight - lines of sight are always critical, make sure there are no obstructions.

Site Plan - the right site plan is crucial (retail store blueprint or diagram). Key camera spots are at transaction points (cash registers and entry/exit points) - the more cameras, the better.

You want good camera overlap (you want multiple chances to capture good images). Extra coverage is also needed for aisles, restrooms and other key points.

Camera Height - placement is very important, make sure it is as close to eve-level as possible. Otherwise, you might lose out to a baseball cap.

With a good site plan you can make sure you don't have any blind spots (you can toy around with camera positions, and do a test recording to see that you are getting what you want). nterior Lighting - interior lighting can balance bright from one direction (back lighting) by adding another light source from a different location (add a bank of lights).

afternoon sunlight). Adding more light from a different direction balances lighting, giving better camera clarity (if sunlight is shining through large windows you can tent windows or add screens. Example: Artificial lighting (inside store) for cameras may be good in the morning, but by noon, the sun (through a doorway or window) can blow the entire frame out (add lighting to fill in for

Exterior Lighting – if lights are on timers, you must adjust appropriate to seasonal changes (Fall/Winter: gets dark earlier. Spring/Summer: gets dark later).


For more information please contact San Francisco SAFE, | Phone - (415) 553-1984 | Email - info@sfsafe.org

SF311 APP

For non-emergency local government services use

311

For emergency fire, police, and medical services use



311 Mobile App

With the SF311 app, users can quickly and easily obtain information about City services and report quality-of-life issues such as graffiti, blocked sidewalks, and potholes.



Smartphone and web users can search a specialized database, designed to provide information on a wide range of topics including birth certificates, property tax resources, and parking meter enforcement dates.



Learn More at sf311.org/mobile

Park Police Station

Page 25

Laprops & Come ray

PARK SMART CAMPAIGN





If you love it, don't leave it.

Wallets 8 Passports



Car thieves only need seconds to break into your car. So Park Smart, and especially keep your trunk clear.

EU)

Take everything with you.





Safe Habits to Adopt:



Turn off the ignition Never leave your car running unattended

Cell Phones & Tablets

> Luggogs Shopping



Keep your vehicle & tires in good condition to prevent breakdowns—stranding you in a dark or unfamiliar place



Lock your doors when you get in your car



See something, say something If you see a motorist in distress, call 9-1-1 versus stopping to help



Clear your trunk and take your valuables with you every time you leave your car



If you are being followed, drive to the nearest police or fire station a populated area is a good default



San Francisco Police Department Park Station DON'T BE A VICTIM OF A BURGLARY! Burglary Awareness & Prevention Tips for Construction Sites Securing & Preventing 1. Secure all equipment and vehicles at all times. 2. Take effort to reduce the visibility of tools and equipment secured in vehicles or on job sites. 3. Make use of adequate lighting in conjunction with open chain-link fencing on the perimeter to allow for high visibility to the job site.

 Strongly consider the use of security systems such as alarms and video surveillance. Ensure signage for such is clearly visible.

> SFPD Park Station 1899 Waller Street San Francisco, CA 94117 (415) 242-3000

Precautionary Measures

Photograph all tools.
 Ensure photographs
clearly show the
associated serial number
and/or distinctive
markings.
 Ensure job site keys
are marked "Do Not
Duplicate" and are
controlled at all times.
 Attempt to park
employee vehicles within
visual range of the job
site.

Should a Burglary Occur

Immediately contact 911. Be prepared to provide the following information: a) Time of incident.

b) Video (if available).

c) Items taken (include make, model, description, location taken from, value,

- photos and serial numbers).
- d) Insurance information.
- e) Owner's information.

SFPD Park Statio 1899 Waller Stree San Francisco, CA 9411 (415) 242-300



Park Police Station

Page 27



Whether you live in a single family home, condo, or a large apartment complex in San Francisco, there are a number of ways you can keep your residence safe and secure. Working together as a community with your neighbors and building management can significantly improve your residential safety.



- Garage: When entering or leaving the garage, watch to ensure door shuts completely. Lock stored bikes to a sturdy rack.
- O Car: Always lock your vehicle when parked in your garage and remove all valuables. Never leave garage door opener in your vehicle when parked outside your home.
- 8 Spare Key: Never hide spare keys. If you need to have a spare key available, leave it with a trusted neighbor.

- O Door Buzzer: When a visitor rings your bell, confirm who it is by intercom before you grant them access. Similarly, never let strangers follow you through the front door.
- 6 Security Cameras & Alarm Systems: Cost effective tools for preventing crime and identifying criminals.
- 6 Light Timers: Installing timers on the exterior of your residence is an effective and energy efficient way to deter criminal activity.
- Doors/Windows: Always keep doors and windows locked.

Keep property in good repair. Maintain visibility to your neighbors for increased safety.



Door and Window Safety

Doors:

- Should be made of solid wood or metal
- · Have a single cylinder deadbolt lock and a 1-inch bolt
- · Have a front door viewer or peep hole with a 180-degree range
- Clearly display unit number

Windows:

- · Replace if glass is cracked and replace all damaged or missing locks
- · Ground level windows should be burglary resistant: consider purchasing windows with reinforcement wire, laminate, or tempered glass
- Polycarbonate plastic or metal grates can be installed over existing ground level windows
- · Windows above ground level are not considered secure: if used for ventilation, lock in position and keep open no more than 3 inches



sfsafe.org

415-553-198

San Francisco SAFE

Empowering Communities to Create a Safer San Francisco

- Neighborhood Watch
- Community Organizing
- Security Assessments
- Safety Education



NOW'S THE TIME

JOIN THE SFPD GO TO SFPDCAREERS.COM





Join the SFPD - and be part of San Francisco's finest!

San Francisco is a world-class city with a world-class police force. From Fisherman's Wharf to Golden Gate Park and from Nob Hill to the Tenderloin, whether we're on foot patrol, horseback, or in squad cars, investigating felonies, responding to emergencies or leading classes on public safety, we're working with you to help keep our community safe.

"The San Francisco Police Department offers qualified men and women the opportunity to make a positive difference in our citizens' daily lives. I encourage you to apply today to see how you can become one of San Francisco's finest."

- Chief William Scott

Applying is easy!

We are accepting Entry Level (Q-2) Police Officer applications. To apply please follow the 2-step process:

- 1. Apply with the City and County of San Francisco at www.jobaps.com/sf (Entry Level (Q-2) Police Officer)
- Go to <u>www.nationaltestingnetwork.com</u>, choose law enforcement and register to take the San Francisco Police Department's Written Examination*.

*As part of this process, you will need to establish an account with NTN. A fee is required to take the written examination. Candidates with demonstrated financial hardship may submit a request to have the fee waived prior to test registration. See "Candidate FAQ #27" on the NTN website (<u>https://nationaltestingnetwork.com/publicsafetyjobs/faqs.cfm</u>) to learn more on how to apply for a fee waiver.

Have Questions? Contact the San Francisco Police Department Recruitment Unit

1245 3rd Street, 5th Floor, San Francisco, CA 94158 Phone: 415-837-7270 Fax: 415-575-6095





The San Francisco Police Department values diversity in its workforce, and is committed to fair and equal treatment of all applicants for employment. Discrimination on the basis of sex, race, religion, color, national origin, ancestry, disability, medical condition, marital status, sexual orientation, or other protected categories is prohibited and unlawful.



每個人都應該得到公平的對待。



SFPD 官員接受不偏不倚的程序及正義 培訓。我們的目標是確保公平 公正的警務。

我們致力提供所有安全及尊重。

想了解更多地消除偏見並增加問責制,請上網到我們的網站sanfranciscopolice.org/progress。 要提交投訴請訪問sanfranciscopolice.org/complaint。

Park Police Station

Bias-Free Policing



Everyone deserves to be treated fairly.

SFPD officers undergo Implicit Bias & Procedural Justice training. Our goal is ensure fair, impartial community policing.

We're dedicated to providing Safety With Respect for All.

Learn about our ongoing efforts to eliminate bias and increase accountability at sanfranciscopolice.org/progress. To file a complaint, visit sanfranciscopolice.org/complaint.

Policía sin Sesgos



Todos merecemos ser tratados con justicia.

Los oficiales de SFPD se someten a entrenamiento de imparcialidad y justicia procesal. Nuestro objetivo es garantizar policía comunitaria justa y imparcial.

Estamos dedicados a brindar seguridad con respeto para todos.

Conozca nuestros esfuerzos para eliminar el sesgo y elevar la responsabilidad en: sanfranciscopolice.org/progress. Para presentar una queja, visite: sanfranciscopolice.org/complaint.

DEFINITION OF SUSPICIOUS ACTIVITY

Suspicious activity is any observed behavior that could indicate a crime-related incident has been committed, or about to be committed. Unusual items or situations: A vehicle is parked in an odd location, a package/luggage is unattended, a window/door is open that is usually closed, or other out-of-the-ordinary situations occur.

Examples of Suspicious Activity:

- An individual peering into vehicles, to try, and locate any valuables left unattended.
- An individual trying door handles to vehicles, and/or residences to gain access to the vehicle and/ or residence.
- An individual checking front doors of residences to locate any unattended packages, or individuals following delivery trucks to see where the truck is dropping off packages.



CRIME DEFINITIONS

Definitions

Robbery – Robbery is the taking of property from another by using force or by using fear.

Assault – An assault is an unlawful attempt, coupled with the present ability, to commit a violent injury on another person.

Battery - (Misdemeanor battery) is any willful and unlawful touching of another.

(Felony battery) is the use of force or violence upon the person of another that causes serious bodily injury.

*<u>Assault</u> is when a person swings their arm and <u>battery</u> is when that arm makes contact with another person.

Aggravated Assault – Assault upon another person with a deadly weapon or instrument other than a firearm or by any means of force likely to produce great bodily injury.

Burglary – The intent upon entry into a property to commit grand theft, petty theft, or any felony.

Grand Theft – Grand theft is theft committed when the value of the money, labor, or property taken exceeds \$950.

Petty Theft – Theft where the value of the property taken is less than \$950.

INTERIM USE OF 730 STANYAN STREET

If the interim use of this location is important to you then you should contact the Mayor's office of Housing and Community Development at the below listed website.

http://sfmohcd.org/730-stanyan



THE NEXT COMMUNITY MEETING IS ON TUESDAY, 11/12/19. PARK STATION COMMUNITY ROOM 7:00 PM





PARK STATION'S VISION & VALUES



I absolutely love police work and I love all that we as SFPD can do to help victims, solve and prevent crimes, and I am a firm believer in the power of the community. We, as a department, are only as successful as our partnerships with the community. I learned very early in my career how important community involvement is both in solving and preventing crimes and also in the creation of safe desirable neighborhoods. I look forward to building and maintaining community involvement and relationships over the coming years. I know that when we work together, we will create a district that will be safe and sound for all.

Park Station's Social Media

San Francisco Police Department



Connect with the SFPD and Your Community -Read Our Park Station Newsletters!

Please follow the link below to subscribe to our newsletter:

http://sanfranciscopolice.org/park-newsletters

Please follow us on Twitter:

@SFPDPark

For any questions or concerns, please contact us at Park Station's email:

sfpdparkstation@sfgov.org

WHO AND WHEN TO CALL?

3-1-1: Please contact 3-1-1 when the issue is a not an emergency, yet requires City services or, if you simply have questions regarding City services. Non-emergency situations include the following examples: damage to public property, public trees that requires pruning, defective streets or sidewalks, homeless-related issues. 3-1-1 was developed to help the community inform the appropriate City agency regarding a service request.

SF 3-1-1 APP is available to use on your mobile device. Download the APP and its

easy to use for many Non-emergency.



Non- Emergency San Francisco Dispatch Line: Pease call the non- emergency dispatch line (415-553-0123) when the scenario does not need immediate response from the San Francisco Police Department. For example, if there is a loud party, a group of loud juveniles loitering in front of your residence, noise complaints, doubled parked vehicles, suspicious activities, or a homeless/nuisance related issue. The non-emergency line is for situations that require the police, but do not require an <u>immediate</u> police response.

9-1-1, please call 9-1-1 immediately if there is a police, fire, medical, or any other emergency. The purpose of San Francisco's 9-1-1 Emergency Telephone System is to provide the community an immediate response of police, fire, or medical personnel for emergency occurrences. To accomplish this, it is imperative that the calls received on the 9-1-1 line be restricted to those situations that require immediate dispatching of police, paramedic, or fire department personnel. For example, crimes or fires that are in-progress, or medical emergencies.

The San Francisco Police Department district station telephone numbers and emails are not monitored. Questions will be answered in the order we receive them. Station emails are not for making police reports nor for reporting a crime. If you need to make a police report, you can call 415-553-0123 or go to your district police station. **If you have an emergency, please**

call 9-1-1.



PARK STATION SECTOR SERGEANTS CONTACTS

Special Events

Officer Alaric Wu

alaric.j.wu@sfgov.org

Permits/ Code AbatementOfficer Alaric Wualaric.j.wu@sfgov.org

<u>Day Lieutenant</u> Lieutenant Christopher Wilhelm <u>christopher.wilhelm@sfgov.org</u>

Night LieutenantLieutenant David Marondavid.s.maron@sfgov.org

Night LieutenantLieutenant Tammy Halleytammy.halley@sfgov.org

Investigations Lieutenant

Lieutenant Eric Altorfer

eric.altorfer@sfgov.org

Commanding Officer Captain Una Bailey una.bailey@sfgov.org

CONTACT INFORMATION

Captain Una Bailey

Commanding Officer

Park Police District

415-242-3030

Park Police Station

1899 Waller Street

San Francisco, CA 94117

415-242-3000

Emergency Crimes in progress: 911

Number to use if calling 911 from a cell phone: 415-553-8090

SFPD Non Emergency line: 415-553-0123

Park Station Tip line: 415-731-2865

Operation Outreach Homeless Issues: 415-309-0806

Park District Permits: Officer Wu: 415-242-3033

SFPD Website <u>www.sfgov.org/police</u> (Includes on-line reporting of Theft, Lost Property, Vandalism, Vehicle Burglary or Tampering, Harassing Phone Calls. The SFPD website also provides crime maps.)

SAFE - 415-553-1984, call to learn more about SAFE, schedule a home assessment

or start a neighborhood watch.

311: Call **3-1-1** / TTY: **415-701-2323**.

For any questions or concerns, please contact us at Park Station's email:

sfpdparkstation@sfgov.org