

Park Station Newsletter



Thursday, August 15, 2019



Captain Una Bailey Commanding Officer Park Station

Inside this issue:

| National Night Col | |
|--------------------------|----------------|
| NNO Photos | 2-4 |
| Cold Cases | 5 |
| Community Police Academy | 6 |
| Officers of the Month | 7 |
| School Safety Tips | 8-9 |
| Property Tax Workshop | 10 |
| SF Pal Football | 11 |
| Arrest of the Week | 12 |
| Crime Map | 13 |
| Crime Stats | 14-16 |
| Distracted Driving | 1 <i>7</i> -18 |
| SF Safe Bike Registry | 19-22 |
| Syringe Disposal | 23 |
| Helpful Tips | 24-29 |
| SFPD Recruitment | 30 |
| Bias-Free Policing | 31-33 |
| Definitions | 34-35 |
| 730 Stanyan Street | 36 |
| Community Meeting | 37 |
| Park Station Vision | 38 |
| | |

Please follow the below link to SFPD Chief Scott's message:

http://

sanfranciscopolice.org/chief



National Night Out

National Night Out Park Station

What a great turnout for this event! Our community members, CPAB members, Police Officers, The SF Sheriff's Department, SF Firefighters, SF Recreation & Park Rangers, California Highway Patrol, University of San Francisco Public Safety, The District Attorney's Office, SF ALERT, SF SAFE, SF NERT Department Emergency Management (DEM), neighborhood groups such as Friends of Duboce Park, Duboce Triangle Neighborhood Association, Inner Sunset Neighborhood Association, Starbucks, State and City Leaders all gathered together at Duboce Park to celebrate our neighborhood and community.

We had fun games for the kids, a delicious BBQ, dancing entertainment, face painting, a bouncy house and an array of free giveaways for all who attended.

The event was a wonderful way for our residents and community leaders to enjoy an evening getting to know each other.

Thanks to SF SAFE, Sutro Towers, and Gus's Community Market for their generous donation to National Night Out. We appreciate all the above groups, departments and associations who contributed in making this event successful.

National Night Out would not be possible without all of Park Station's CPAB members working tirelessly to make this event successful. Thanks to Tricia Stauber for taking the lead role in National Night Out.

Thanks again for a wonderful Night!



Next Community Meeting:

Tuesday, September 10, 2019 7:00p.m.-8:00p.m.

Park Station's Community Room 1899 Waller Street

Please follow the below link to subscribe to our newsletter list: http://sanfranciscopo-lice.org/park-newsletters
Please follow us on Twitter SFPDPark.

NATIONAL NIGHT OUT





Park Station National Night
Out: SF Park Rangers, SF Fire
Department and SFPD
Explosive Ordnance Disposal
(EOD) unit are depicted in
these photos.







NATIONAL NIGHT OUT





Mayor Breed, Supervisor Brown, SF Police Chief Scott, SF Assistant Chief Moser, Lt. Maron, Lt. Halley, Assembly Member David Chiu, Officer Wu, Mark Scheuer and Charles Dupigny all enjoyed National Night Out.



NATIONAL NIGHT OUT







Officers, CPAB members, "DASH" the wonder dog and community members all had a nice time at National Night Out.



COLD CASES



COMMUNITY POLICE ACADEMY

COMMUNITY PED LICE ACADEMY Class # 36

For community members age 18+

San Francisco Police Academy 350 Amber Drive San Francisco, CA 94131

Schedule and Topics

| 8/22 | 6:30 PM-9:00 PM | Introduction & Community Policing |
|-------|-----------------|---|
| 8/29 | 6:30 PM-9:00 PM | D.E.M. Communications |
| 9/5 | 6:30 PM-9:00 PM | Bias Training |
| 9/12 | 6:30 PM-9:00 PM | Crisis Intervention Team |
| 9/19 | 6:30 PM-9:00 PM | Community Chaplaincy |
| 9/26 | 6:30 PM-9:00 PM | Force Options/Simulator |
| 9/28 | 8:00 AM-5:00 PM | ALERT Seminar (Traffic Mgmt/K9 Operations/Patrol Vehicle Orientation) |
| 10/3 | 6:30 PM-9:00 PM | Officer Involved Shootings |
| 10/10 | 6:30 PM-9:00 PM | Ride- Along Week (Various Stations) |
| 10/17 | 6:30 PM-9:00 PM | S.W.A.T. Demonstration |
| 10/24 | 6:30 PM-9:00 PM | Chief Roundtable/ALERT & Community Presentations/Graduation |

Partner with us to learn more about law enforcement and community policing.

Application and more information will be posted at www.sanfranciscopolice.org/community-police-academy

Hosted by: San Francisco Police Department Community Engagement Division 3401 17th Street San Francisco, CA 94110 (415) 558-5595





OFFICERS OF THE MONTH

Captain Bailey has named Jeremy Mitchell and Orpheos Tarbox, Officers of the Month for the month of August.

These two outstanding Officers have served the citizens of San Francisco for 18 years, they both attended the San Francisco Police Academy class of 203rd. In 2003 they came to Park Station and have been partners ever since. The residents of the Park District are fortunate to have these extremely dedicated Officers protecting them daily. Officer Mitchell and Officer Tarbox have helped many citizens over the years and have arrested numerous criminals.



SCHOOL SAFETY TIPS

With a new school year starting, here are some Safety Tips when walking to school.

Walk to School Safely

- Plan a safe route, always walk with an adult or a friend. Wear bright colored clothes if possible.
- Walk on the sidewalk, watch for cars at every driveway and intersection.
- Always use crosswalks or intersections when crossing the street, do not cross mid block and don't forget to activate the crosswalk signal if one is available.
- Look before you cross the street, look left, right and left again, do not cross the street if you see a car coming, even if you have the right-a-way. The driver may not see you. Try to make eye contact with the driver before you cross the street.
- Do not walk with earbuds or headphones on.
- Do not walk while texting or talking on the phone, be aware of your surroundings.

SCHOOL SAFETY TIPS

Driving safe around schools



- Be aware of school zones, pay extra attention around schools, playgrounds, and parks. A young child may dart in front of your vehicle.
- Don't block the crosswalk when stopped at a stop sign, red light or waiting to make a turn. This forces pedestrians to go around your vehicle and could put them in the path of moving traffic.
- Yield to pedestrians crossing the street or intersection. Always stop for a school crossing guard holding up a stop sign.
- Never pass a vehicle stopped for pedestrians.
- Always stop for pedestrians even if you have the right of way.
- Never pass a school bus when it is stopped to unload children.





PROPERTY TAX WORKSHOP

SF Assessor Carmen Chu

cordially invites you to attend her upcoming

Property Tax Savings Workshops

hosted at SF Public Library branch locations





Property Tax Savings is a free educational workshop for families and senior homeowners. The workshop will cover how your property taxes are calculated and share tax savings that you may be eligible for as a homeowner in California.



Join us for one of our free workshops at a local public library near you!

2019 Schedule

July 25 Potrero Potrero Branch, 1616 20th Street

Thursday, July 25, 2019 6:30 - 7:30 pm

August 27 Eureka Valley

Eureka Valley Branch, 1 Jose Sarria Court

Tuesday, August 27, 2019

6:30 - 7:30 pm

September 25 Merced Merced Branch, 155 Winston Drive Wednesday, September 25, 2019

6:30 - 7:30 pm

October 12 Portola Portola Branch, 380 Bacon Street

Saturday, October 12, 2019

1:00 - 2:00 pm

Who should attend:

Current & prospective homeowners

Families & seniors

More info: (415) 554-7434



SFPAL FOOTBALL



Youth Football & Cheer Registration for the 2019 Season is now Open

Who: Boys and Girls 7-12 years old

Where: Kimbell Playground (Pierce St. & Ellis St.)

Season: August-November

Cost: FREE

Registration: Online at sfpal.org or on-site

For more information please visit our website at sfpal.org or call our office (415)401-4666



Some of Park Station's Arrests for the WEEK

Burglary, Residence, ATT. Forcible Entry / Area of Irving St. 08/06/2019—1618 Hrs.

On August 6th, 2019 officers were dispatched to Irving Street in response to a call regarding a burglary in progress. Upon arrival, the caller told the officer that the suspect had attempted to break into her apartment building by using a credit card to unlock the door. According to the caller, it wasn't his first attempt to break into her building, as she recognized him from a similar incident in April. The suspect was still standing at a building nearby, officers contacted the suspect and arrested him. He was transported to Park Police Station, booked for burglary and later transported to County Jail.

<u>Driving, License Suspended or Revoked; Traffic Violation Arrest / Area of Church St.</u> 08/06/2019 – 0858 Hrs.

On August 6th, 2019, two officers were stopped on Duboce Avenue when they observed a vehicle driving northbound in a marked red transit only lane. The officers conducted a traffic stop and contacted the driver. A computer check revealed that the driver's license was suspended, the vehicle's registration was expired, and the driver had a prior conviction for driving on a suspended license. The driver was also unable to provide proof of insurance. Consequently, the driver was cited for his violations and his vehicle was towed

Municipal Code Violation (General); Warrant Arrest, Enroute to Outside Jurisdiction; Warrant Arrest, Local SF Warrant / Area of Church St. – 08/06/2019 – 0609 Hrs.

On August 6th, 2019, an officer was on patrol in the area of Church Street and Duboce Avenue in response to an increased amount of complaints from business owners and area residents regarding subjects obstructing sidewalks and urinating in doorways. While on patrol, the officer noticed two subjects illegally smoking a vape pen in a Muni bus shelter. The officer contacted the subjects and conducted a warrants check, which revealed that one of the subjects had three outstanding warrants with a combined bail of \$45,000 for a stolen vehicle and drug related offenses, while the other had a misdemeanor warrant for \$7,500. The subjects were arrested and transported to County Jail.

Trespassing / Area of Castro St. -08/09/2019 - 1208 Hrs.

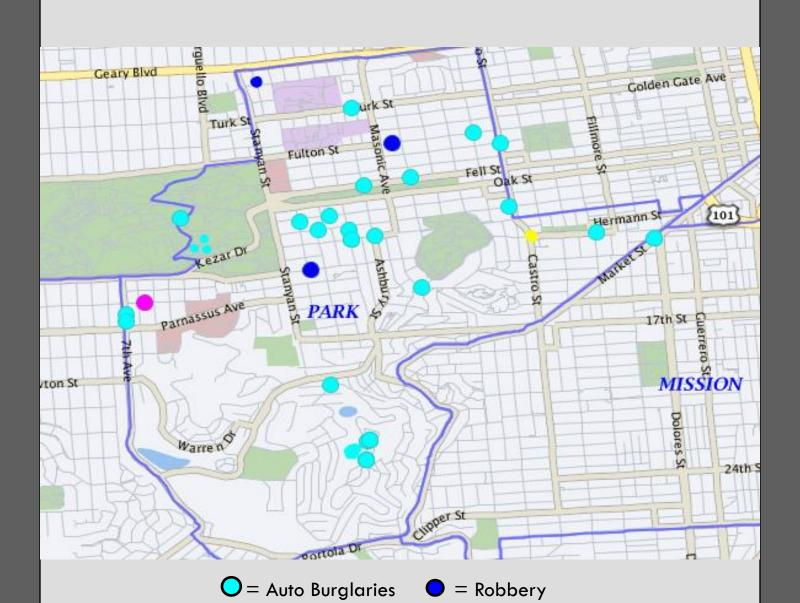
In the early afternoon of August 9th, 2019 officers responded to a call to assist Sutter Health CPMC security officers involved in an altercation with a trespasser. After being released from the hospital in the early morning, the trespasser had repeatedly returned to the hospital after being escorted off the property on multiple occasions throughout the day. The hospital's site manager stated that he wanted to press criminal charges for trespassing. The suspect was cited for trespassing and released from the scene.

Warrant Arrest, Local SF Warrant / Area of Museum Way – 08/11/2019 – 0024 Hrs.

On August 11th, 2019, two officers were dispatched to the Randall Museum regarding a call about a male subject chasing another person at the top of the park. Upon arrival, the officers detained a subject who matched the description from the call. The officers determined he was intoxicated and was unable to care for himself. He was transported to Park Station, where a computer check revealed that he had an outstanding no bail burglary warrant. The subject was booked for his warrant and transported to County Jail.

DISTRICT CRIME MAP

Various Crimes that occurred in the Park District (from Monday, 08/05/19 to Sunday, 08/11/19)



Burglary

= Assaults

THEFT FROM VEHICLE

Theft from a Vehicle:

(36 reported incidents of theft from vehicles occurred from 08/05/19 to 08/11/19)

| INCIDENT TYPE | DATE / TIME | LOCATION | SUSPECT DESCRIPTION | SUSPECT VEHICLE |
|--|------------------------|----------------------------------|-----------------------|---------------------------|
| Theft, From Locked Vehicle, >\$950 | 08/08/2019 01:00:00 | 400 block of Central | Unknown | Unknown |
| Theft, From Locked Vehicle, >\$950 | 08/08/2019 12:00:00 | 900 block of Haight | Unknown | Unknown |
| Theft, From Locked Vehicle, \$50-\$200 | 08/08/2019 12:40:00 | 500 block of Shrader | WM, 20-30 | Red, 4DR |
| Theft, From Locked Vehicle, >\$950 | 08/08/2019 13:00:00 | Clayton / Waller | Unknown | Unknown |
| Theft, From Locked Vehicle, >\$950 | 08/08/2019 13:30:00 | Fell / Ashbury | Unknown | Unknown |
| Theft, From Locked Vehicle, >\$950 | 08/08/2019 14:30:00 | 600 block of Clayton | Unknown | Unknown |
| Theft, From Locked Vehicle, >\$950 | 08/08/2019 15:30:00 | Cole / Haight | Unknown | Unknown |
| Theft, From Locked Vehicle, >\$950 | 08/08/2019 18:00:00 | 100 block of JFK Dr | Unknown | Unknown |
| Theft, From Unlocked Vehicle, >\$950 | 08/09/2019 10:00:00 | 1300 block of 7 th Av | Unknown | Unknown |
| Theft, From Unlocked Vehicle, >\$950 | 08/09/2019 17:00:00 | Clayton / Waller | Unknown | Gray Nissan Pathfinder |
| Theft, From Locked Vehicle, >\$950 | 08/09/2019 20:57:00 | 1300 block of 7 th Av | Unknown | Unknown |
| Theft, From Locked Vehicle, >\$950 | 08/09/2019 23:00:00 | Fulton / Broderick | Unknown | Unknown |
| Theft, From Locked Vehicle, \$50-\$200 | 08/10/2019 00:00:00 | Twin Peaks | HM, 20-25, Black Hair | Unknown |
| Theft, From Locked Vehicle, >\$950 | 08/10/2019 00:30:00 | Sanchez / Duboce | Unknown | Unknown |
| Theft, From Unlocked Vehicle, >\$950 | 08/10/2019 13:00:00 | 1700 block of Page | Unknown | Unknown |
| Theft, From Locked Vehicle, >\$950 | 08/10/2019 13:55:00 | 100 block of JFK Dr | Unknown | Unknown |
| Theft, From Locked Vehicle, >\$950 | 08/10/2019 16:00:00 | 300 block of Bowling Green | Unknown | Unknown |
| Theft, From Locked Vehicle, \$200-\$950 | 08/10/2019 16:30:00 | Waller / Ashbury | Unknown | Unknown |
| | | | | |

THEFT FROM VEHICLE

Theft from a Vehicle Continued:
(36 reported incidents of theft from vehicles occurred from 08/05/19 to 08/11/19)

| INCIDENT TYPE | DATE / TIME | LOCATION | SUSPECT DESCRIPTION | SUSPECT VEHICLE |
|--|---------------------------------|----------------------------------|----------------------|------------------------------------|
| Theft, From Locked Vehicle, Att. | 08/05/2019 01:40:00 | Unit block of Mountain Spring | 3 Unknown | Unknown |
| Theft, From Locked Vehicle, >\$950 | 08/05/2019 10:00:00 | 100 block of JFK Dr | Unknown | Unknown |
| Theft, From Locked Vehicle, \$200-\$950 | 08/05/2019 12:20:00 | Grove / Divisadero | BM, 25-30, 5'9", 150 | 2002 Tan Olds Bravada |
| Theft, From Locked Vehicle, >\$950 | 08/05/2019 15:15:00 | 100 block of Bowling Green Dr | Unknown | Unknown |
| Theft, From Locked Vehicle, >\$950 | 08/05/2019 20:00:00 | 2400 block of Turk | Unknown | Unknown |
| Theft, From Locked Vehicle, >\$950 | 08/05/2019 23:00:00 | Twin Peaks | Unknown | Unknown |
| Theft, From Locked Vehicle, >\$950 | 08/05/2019 23:10:00 | Twin Peaks | ВМ | Unknown |
| Theft, From Locked Vehicle, >\$950 | 08/06/2019 17:30:00 | Nancy Pelosi / Bowling Green | Unknown | Unknown |
| Theft, From Locked Vehicle, >\$950 | 08/06/2019 20:00:00 | Upper Terrace / Masonic | Unknown | Unknown |
| Theft, From Locked Vehicle, >\$950 | 08/07/2019 11:30:00 | 100 block of JFK Dr | Unknown | Unknown |
| Theft, From Locked Vehicle, \$200-\$950 | 08/07/2019 14:50:00 | Twin Peaks | НМ | Chev Malibu dark tinted windows |
| Theft, From Unlocked Vehicle, >\$950 | 08/07/2019 16:30:00 | 14th St / Church | Unknown | Unknown |
| Theft, From Locked Vehicle, \$200-\$950 | 08/07/2019 19:1 <i>5</i> :00 | Twin Peaks | Unknown | Unknown |
| Theft, From Locked Vehicle, >\$950 | 08/07/2019 20:10:00 | Twin Peaks | Unknown | Unknown |
| Theft, From Locked Vehicle, >\$950 | 08/07/2019 20:14:00 | Twin Peaks | Unknown | Unknown |
| Theft, From Locked Vehicle, Att | 08/07/2019 22:22:00 | Twin Peaks | Unknown | Unknown |
| Theft, From Locked Vehicle, \$200-\$950 | 08/07/2019 22:30:00 | Twin Peaks | Unknown | Unknown |
| | | | | |

BURGLARY, AGGRAVATED ASSAULT AND ROBBERY

Burglary Incidents:

(1 reported incidents of burglary occurred from 08/05/19 to 08/11/19)

| INCIDENT TYPE | DATE / TIME | LOCATION | SUSPECT DESCRIPTION | SUSPECT VEHICLE |
|---|------------------------|------------------------|---------------------|--------------------|
| Burglary, Residence, Att. Forcible Entry | 08/06/2019 16:09:00 | 400 block of Irving St | ВМ | Unknown |

Aggravated Assaults Incidents:

(1 reported incidents of aggravated assaults occurred from 08/05/19 to 08/11/19

| INCIDENT TYPE | DATE / TIME | LOCATION | SUSPECT DESCRIPTION | SUSPECT VEHICLE |
|----------------------------------|------------------------|-----------------|---------------------|--------------------|
| Assault, Aggravated, W/ Force | 08/09/2019 19:30:00 | Castro / Duboce | Unknown | N/A |

Robbery Incidents:

(3 reported incidents of robbery occurred from 08/05/19 to 08/11/19)

| INCIDENT TYPE | DATE / TIME | LOCATION | SUSPECT DESCRIPTION | SUSPECT VEHICLE |
|--|------------------------|---------------------------|--|--------------------------|
| Robbery, Street or Public Place, W/ Gun | 08/08/2019 13:05:00 | Unit block of Beaumont Av | (S1-S2) Unk BM, 20-29, 5'8", 140 (S-3-S-4) Unknown | Gry Dodge, 4DR |
| Shoplifting, Force against Agent | 08/09/2019 22:00:00 | 1700 block of Fulton St | (S1) Unk WM, 25-30, 6'02", 170, Bro | Unknown |
| Robbery, Street or Public Place, W/ Other Weapon | 08/10/2019 00:05:00 | 430 Frederick St | (S1) Unk BM, 20-25, 5'3", 135, Blk (S2) Unknown | Older Toy or Hon, 4DR |

DISTRACTED DRIVING



Distracted Driving

Distracted driving is anything that takes your eyes or mind off the road. In the smartphone age, distracted driving is the most dangerous when drivers are using their cell phone behind the wheel.

Whether it is talking, emailing, texting, plugging in directions, using an app or scrolling through social media feeds, using a cell phone is not only dangerous, but also illegal.

In 2017, 3,166 people were killed in distracted driving related crashes across the country, or nearly 10 percent of all traffic deaths.

Using a phone to dial, talk or text triples the risk of a driver getting into a crash. Texting is the most alarming distraction. Sending or reading a text takes your eyes off the road for an average of 5 seconds. At 55 mph, that's like driving the length of a football field with your eyes closed.

Other serious driver distractions such as eating, grooming, reaching for objects on the floor, changing clothes or talking with passengers are just as dangerous. The safest thing drivers can do is put down the phone, focus on the road and just drive.







Cell Phone Law



Holding a phone while driving is illegal. Any electronic device must be used in a hands-free manner, such as speaker or voice commands. The law applies when at a stop sign or signal.



To use a phone while driving, it must be mounted on the dashboard, windshield (seveninch square in lower right corner or five-inch square in lower left corner), or center console.



When the phone is mounted, drivers can swipe or tap the screen once to activate or deactivate a feature. It is illegal to swipe multiple times, enter information or text.



A first offense ticket is \$162, with additional offenses costing even more.



You may use your phone while holding it for true emergencies, like calling 911.

For additional driver safety tips and resources, visit gosafelyca.org.

Be part of the solution by resisting the urge to talk or text while driving and "Go Safely, California."















DISTRACTED DRIVING



CALIFORNIA OFFICE OF TRAFFIC SAFETY







Safety with Respect








It's easy to feel like driving isn't enough when there's so much more to do. It's normal to feel the urge to grab the phone. But we must stay focused on the road. Not only is holding your phone while driving illegal in the State of California, distracted driving is now the number one cause of roadway crashes. Join us in being part of the solution. Grab the wheel with both hands, enjoy the drive and focus on each other. Here are some ways you can prevent driving distracted:

- Silence your phone before you get behind the wheel and keep it mounted in a legally approved location.
- Never text and drive or use apps or social media while driving.
- Do not eat, drink or program your GPS/MP3 player or other devices while driving.
- If a phone call is necessary or you need to reroute your map, pull over to use those dayices
- If something falls to the floor, pull over to a safe parking spot before trying to reach it.







Go to sfsafe.org/safe-bikes to register your bicycle with the SFPD and SAFE BIKES and for other bicycle theft prevention resources.

@SFPDBikeTheft on Twitter
















LOCK PROTECT REGISTER

sfsafe.org/safe-bikes

SAFE BIKES is a program of San Francisco SAFE in partnership with the SFPD

ANTI-BIKE THEFT TIPS



LOCK PROTECT REGISTER

sfsafe.org/safe-bikes

SAFE BIKES and the SFPD recommend the Sheldon Brown Locking Method.

No locking method is 100% foolproof, but this method is highly effective.

GUIDE FOR LOCKING YOUR BIKE:


- Use the smallest U-lock that works for your bike to minimize the amount of space available for a thief to insert a jack or levers.
- Use a hardened steel U-Lock to secure back wheel inside the rear triangle of the bicycle frame.
- Check to make sure U-lock is secured to an immovable metal object.
- Secure front wheel with cable or second U-lock.
 Loop cable around the down tube of the bicycle or secure second U-lock to front wheel and down tube.
- Replace quick release skewers and nutted wheels with keyed locking skewers and nuts to ensure wheels and saddles are locked to the bike frame at all times.
- Check with local bike shop for proper installation of locking skewers and advice.



YOU JUST BOUGHT A NEW BICYCLE-**NOW WHAT?**

FOLLOW THESE STEPS:

- Register and upload receipt and photos of your bicycle at sfsafe.org/safe-bikes.
- Buy a hardened steel U-lock and a secondary lock such as a chain or cable (See locking tools list).
- Replace quick release skewers and nutted wheels with uniquely keyed locking skewers and nuts, which keep wheels and saddles locked to the bike frame at all times.
- Lock your bicycle in your garage the same way you would on the street.
- Take an urban bicycling workshop with the San Francisco Bicycle Coalition to learn safe riding practices. Go to sfbike.org for more information.
- Speak with your local bicycle shop for more help and advice.





TOOLS TO LOCK YOUR BICYCLE

There are many different types of locks for bicycles and many incorrect ways of using them. No locking method is 100% effective.

For best security use a hardened steel U-lock, chain and locking skewers.

U-lock

- Very good deterrent
- · Use the smallest U-lock that works for your bike to minimize the amount of space available for thief to insert a jack or levers

Chain

· Hardened alloy steel with thickness of at least 3/6" thick and heaviest is best

- Locking . Very good deterrent
- Skewers . Replace all quick release parts
 - Check local bike shops for proper installation

Cable

- · Recommended for secondary locking device
- · Good security for movable parts

Bike Theft Prevention Resources can be found at sfsafe.org/safe-bikes. Check it out for important safety information, upcoming events and tools!

PREVENTING BICYCLE THEFT IN GARAGES

Garages and multi-unit apartment buildings with common garage are one of the most vulnerable places for bicycles. Thieves are waiting for the perfect opportunity.

Secure your bicycle in the garage the same way you would on the street!

- Secure to an immovable object or an anchor system.
- Never lock your bike near a window or door.
- Always watch your garage door and make sure it closes completely so unwanted visitors do not enter.
- Contact SAFE at 415-553-1984 or info@sfsafe.org for a residential security survey.

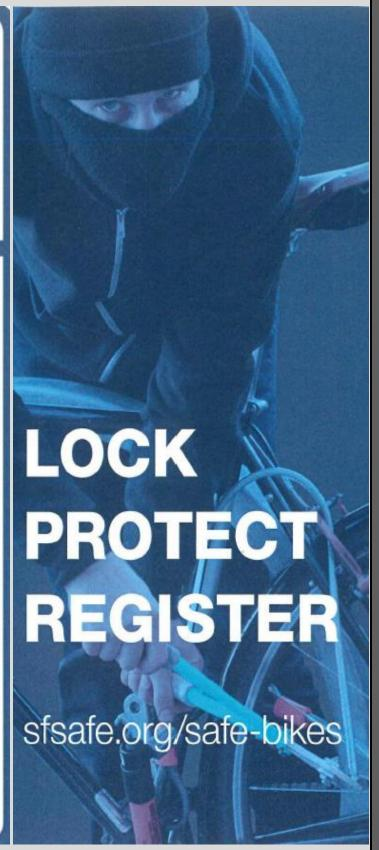


- File a police report through sf-police.org or visit your local police district station.
- Notify SAFE BIKES at info@sfsafe.org or call 415-553-1984.
- Provide pictures and serial numbers for bicycle with the police report and any identifying marks.
- If you don't have a serial number or pictures, track down your serial number from the point of purchase and/or use stock photos and send them to the investigator immediately.
- File an insurance claim.

INTERNET INVESTIGATIONS

- Post pictures of stolen bicycle to Craigslist, set up a Google alert, and use IFTTT.com.
- If bicycle is found, contact the SFPD investigator. DO NOT arrange a meeting and attempt to get your bicycle back.
- Check racklove.com and stolenbikeregistry.com to find your bicycle.
- Follow @SFPDBikeTheft on Twitter for updates on bike theft-related information.

REGISTER YOUR BIKE TODAY! sfsafe.org/safe-bikes



SYRINGE DISPOSAL


HAIGHT ASHBURY & COLE VALLEY RESIDENTS ONLY

IF YOU FIND A SYRINGE

PLEASE DO NOT IGNORE IT
LET'S WORK TOGETHER FOR A SAFER COMMUNITY

IF YOU FEEL COMFORTABLE RESPONDING:

- 1. DO NOT ATTEMPT TO SNAP, BEND OR BREAK ANY PART OF THE NEEDLE. IF THE CAP IS OFF DO NOT ATTEMPT TO RECAP IT.
- 2. DO GET A HARD PLASTIC, PUNCTURE RESISTANT CONTAINER AND A SET OF TONGS OR PLIERS.
- 3. PLACE THE CONTAINER ON THE GROUND NEXT TO THE SYRINGE.
- PICK UP THE SYRINGE IN THE CENTER WITH THE NEEDLE POINTING AWAY FROM YOU AND PLACE THE SYRINGE IN THE CONTAINER.
- 5. SEAL THE CONTAINER AND BRING TO YOUR LOCAL SYRINGE ACCESS PROGRAM OR DROP IT OFF AT A 24-HOUR DISPOSAL SITE.



IF YOU DO NOT FEEL COMFORTABLE RESPONDING:

YOU CAN TEXT HYA AT 415-630-0744 WITH THE LOCATION AND WE WILL RESPOND THE SOONEST WE CAN, MONDAY - FRIDAY.

OR CALL 311

YOUR LOCAL SYRINGE ACCESS PROGRAM IS LOCATED AT 558 CLAYTON (INSIDE THE HAIGHT ASHBURY FREE CLINIC) MONDAY, WEDNESDAY AND FRIDAY FROM 5:30-7:30PM

24 HOUR DISPOSAL BOXES (UNFORTUNATELY THERE ARE NONE NEAR BY)

550 ELLIS ST. GLIDE PARKING LOT 50 IVY STREET NEAR TOM WADDELL CLINIC 76 IVY STREET NEAR PLEASE TOUCH GARDEN 150 GOLDEN GATE AVE. 149 TURK ST. 45 JONES ST.

SAFE VIDEO SURVEILL ANCE RECOMMENDATIONS



www.sfsafe.org

415) 553-1984



recommend the use of for Video Surveillance Television System SAFE and SFPD Closed Circuit

CCTV relies on strategic placement of camera's input captured on monitors. cameras, and observation of the

DISCLAIMER

The information provided is intended to assist you in improving the overall level of security of your home or property. It is not intended to replace existing or proposed security measures.

particular company and their cameras SAFE and SFPD do not endorse any

The cameras found on this document are the most commonly used for residential dwellings.

Page 1 of 2

RING SYSTEM

www.ring.com



(Basic) Video Doorbell

Battery-powered



Video Doorbell #2

Quick-release battery

Hardwired

Pro



0

LED spotlights and siren

(Basic) Spotlight Carn

LED spotlights and siren Mounted Hardwired

(Not Central Monitored) Alarm Security Kit

RING PROTECTION PLUS

Professional monitoring with cellular backup, plus unlimited video recordings.





NEST Carn Outdoor Hardwired



NEST Alarm System



NEST Carn Indoor Hardwired

NEST Hello Doorbell

Hardwired

NEST AWARE

24/7 Continuous Recording Monthly subscription for Clips and Timelapses Intelligent Alerts

Activity Zones


REGISTER YOUR CAMERA



SEPTEMBER 2018

HIGH RESOLUTION

If you connect your camera to a DVR or other device, it will also need to be HD Compatible.



INFRARED (IR)

enables/disables the infrared depending Built-in IR cut-switch that automatically on the light conditions.

IN THE KNOW

Vider angled lenses help cut down the # of The camera's viewing angle determines Video Surveillance should be utilized at how much space the camera will cover. your property with at least one camera cameras required for overall coverage. facing towards the address street and camera should be registered with the

District Attorney's office

sfdistrictattomey.org/register-your-camera

- View and Record in wide-screen from remote viewing
- Pre-Installed 500GB Hard Drive (expandable) up to 3TB use of motion detection and/or resolution adjustments Longer recording times (up to 30 days) available with
- 24 LEDS for night vision

Amcrest.com (CCTV)

IP 66 indoor/outdoor weatherproof cameras



Arlo Pro 2 (Arlo.com)

 Flexible powering options use wire-free, plugged in Works with Alexa for voice control 7 Days of Cloud Recordings

855 nn LEDS for night vision(25 ft)

contact first responders right from your smart phone's Arlo Smart adds powerful intelligence to your cameras Customize alerts to detect people, specific zones, and lock screen (optional service, includes 1-month trail)

Overview

Note: The following information is specific to commercial and retail establishments; however, can be applied to any location utilizing video surveillance.

Basic set up and maintenance problems can reduce the effectiveness of many systems.

- Resolution is it good enough for facial recognition.
- Camera position are they positioned for clear view of suspect.
- c. Lighting is it adequate to capture clear images both day and night
- d. Image detail is the recorder set up for best image detail
- e. Maintenance are you maintaining your system properly so it can do its job when needed?

Set Up and Maintenance

- · Backlighting when sun is bright at doorway, images in front appear darker or even black. Use another light source inside to counteract back light.
 - Low Frame Rate saves on drive space and gives better image quality, but you may not get an image at all (now you see him; now you don't)

SAFE VIDEO SURVEILLANCE RECOMENDATIONS

- Obstructions displays and other objects blocking view should be eliminated.
- Focus Problems must check system regularly to prevent.

Good cameras have faster lenses (allows more lighting), larger maximum aperture opening (lets more light into the focal point of the camera) and controls image brightness Minimum camera resolution should be 480 horizontal lines.

allows brighter images in dim lighting) – the more lighting, the more depth of field (greater depth of field; the more of the scene is in focus)

Focal Length – some cameras zoom in and out while others have a fixed focal length. The type of cameras used depends on what your needs are

Transaction Areas – anything at a transaction point (cash register, toll booth, etc.), the subject's head should fill at least 15% of the total image in the frame, giving the detail you need.

Lines of Sight - lines of sight are always critical, make sure there are no obstructions

Le right site plan is crucial (retail store blueprint or diagram). Key camera spots are at transaction points (cash registers and entry/exit points) – the more cameras, the better

You want good camera overlap (you want multiple chances to capture good images). Extra coverage is also needed for aisles, restrooms and other key points.

Camera Height - placement is very important, make sure it is as close to eye-level as possible. Otherwise, you might lose out to a baseball cap.

With a good site plan you can make sure you don't have any blind spots (you can toy around with camera positions, and do a test recording to see that you are getting what you want).

and sunlight). Adding more light from a different direction balances lighting, giving better camera clarity (if sunlight is shining through large windows you can tent windows or add screens Example: Artificial lighting (inside store) for cameras may be good in the morning, but by noon, the sun (through a doorway or window) can blow the entire frame out (add lighting to fill in for nterior Lighting – interior lighting can balance bright light from one direction (back lighting) by adding another light source from a different location (add a bank of lights).

Exterior Lighting – if lights are on timers, you must adjust appropriate to seasonal changes (Fall/Winter: gets dark earlier. Spring/Summer: gets dark later).

For more information please contact San Francisco SAFE, | Phone - (415) 553-1984 | Email - info@sfsafe.org


SF311 APP

For non-emergency local government services use

311

For emergency fire, police, and medical services use

911



311 Mobile App

With the SF311 app, users can quickly and easily obtain information about City services and report quality-of-life issues such as graffiti, blocked sidewalks, and potholes.



Smartphone and web users can search a specialized database, designed to provide information on a wide range of topics including birth certificates, property tax resources, and parking meter enforcement dates.





Learn More at sf311.org/mobile

PARK SMART CAMPAIGN

Park Smart!



THE KEYS TO PARKED CAR SAFETY ARE IN YOUR HANDS!

If you love it, don't leave it.

DON'T TEMPT A CAR THIEF!

Car thieves only need seconds to break into your car. So Park Smart, and especially keep your trunk clear.

Take everything with you.







Park Smart!

Safe Habits to Adopt:



Turn off the ignition Never leave your car running unattended



Keep your vehicle & tires in good condition to prevent breakdowns—stranding you in a dark or unfamiliar place



Lock your doors when you get in your car



See something, say something If you see a motorist in distress, call 9-1-1 versus stopping to help



Clear your trunk and take your valuables with you every time you leave your car



If you are being followed, drive to the nearest police or fire station a populated area is a good default





San Francisco Police Department Park Station

DON'T BE A VICTIM OF A BURGLARY!

Burglary Awareness & Prevention Tips for Construction Sites



Securing & Preventing

- 1. Secure all equipment and vehicles at all times.
- Take effort to reduce the visibility of tools and equipment secured in vehicles or on job sites.
- Make use of adequate lighting in conjunction with open chain-link fencing on the perimeter to allow for high visibility to the job site.
- Strongly consider the use of security systems such as alarms and video surveillance. Ensure signage for such is clearly visible.

SFPD Park Station 1899 Wallet Street San Francisco, CA 94117 (415) 242-3000

Precautionary Measures

- Photograph all tools.
 Ensure photographs clearly show the associated serial number and/or distinctive markings.
- Ensure job site keys are marked "Do Not Duplicate" and are controlled at all times.
- Attempt to park employee vehicles within visual range of the job site.

Should a Burglary Occur

Immediately contact 911. Be prepared to provide the following information:

- a) Time of incident.
- b) Video (if available).
- c) Items taken (include make, model, description, location taken from, value, photos and serial numbers).
- d) Insurance information.
- e) Owner's information.



SFPD Park Statio 1899 Waller Stree San Francisco, CA 9411 (415) 242-3000







Whether you live in a single family home, condo, or a large apartment complex in San Francisco, there are a number of ways you can keep your residence safe and secure. Working together as a community with your neighbors and building management can significantly improve your residential safety.

7 Residential Safety Tips



- Garage: When entering or leaving the garage, watch to ensure door shuts completely. Lock stored bikes to a sturdy rack.
- Car: Always lock your vehicle when parked in your garage and remove all valuables. Never leave garage door opener in your vehicle when parked outside your home.
- Spare Key: Never hide spare keys. If you need to have a spare key available, leave it with a trusted neighbor.

- Open Buzzer: When a visitor rings your bell, confirm who it is by intercom before you grant them access. Similarly, never let strangers follow you through the front door.
- Security Cameras & Alarm Systems: Cost effective tools for preventing crime and identifying criminals.
- Continuous Light Timers: Installing timers on the exterior of your residence is an effective and energy efficient way to deter criminal activity.
- Doors/Windows: Always keep doors and windows locked.

Door and Window Safety

Doors:

- · Should be made of solid wood or metal
- Have a single cylinder deadbolt lock and a 1-inch bolt
- Have a front door viewer or peep hole with a 180-degree range
- · Clearly display unit number

Windows:

- Replace if glass is cracked and replace all damaged or missing locks
- Ground level windows should be burglary resistant: consider purchasing windows with reinforcement wire, laminate, or tempered glass
- Polycarbonate plastic or metal grates can be installed over existing ground level windows
- Windows above ground level are not considered secure: if used for ventilation, lock in position and keep open no more than 3 inches

SAFE SAFETY AWARENESS FOR EVERYONE SESSEE OFF

415-553-198

San Francisco SAFE

Empowering Communities to Create a Safer San Francisco

- · Neighborhood Watch
- Community Organizing
- Security Assessments
- Safety Education

Keep property in good repair. Maintain visibility to your neighbors for increased safety.



NOW'S THE TIME

JOIN THE SFPD GO TO SEPDCAREERS.COM





Join the SFPD - and be part of San Francisco's finest!

San Francisco is a world-class city with a world-class police force. From Fisherman's Wharf to Golden Gate Park and from Nob Hill to the Tenderloin, whether we're on foot patrol, horseback, or in squad cars, investigating felonies, responding to emergencies or leading classes on public safety, we're working with you to help keep our community safe.

"The San Francisco Police Department offers qualified men and women the opportunity to make a positive difference in our citizens' daily lives. I encourage you to apply today to see how you can become one of San Francisco's finest."

- Chief William Scott

Applying is easy!

We are accepting Entry Level (Q-2) Police Officer applications. To apply please follow the 2-step process:

- 1. Apply with the City and County of San Francisco at www.jobaps.com/sf (Entry Level (Q-2) Police Officer)
- Go to <u>www.nationaltestingnetwork.com</u>, choose law enforcement and register to take the San Francisco Police Department's Written Examination*.

*As part of this process, you will need to establish an account with NTN. A fee is required to take the written examination. Candidates with demonstrated financial hardship may submit a request to have the fee waived prior to test registration. See "Candidate FAQ #27" on the NTN website (https://nationaltestingnetwork.com/publicsafetyjobs/faqs.cfm) to learn more on how to apply for a fee waiver.

Have Questions? Contact the San Francisco Police Department Recruitment Unit

1245 3rd Street, 5th Floor, San Francisco, CA 94158 Phone: 415-837-7270

Fax: 415-575-6095





The San Francisco Police Department values diversity in its workforce, and is committed to fair and equal treatment of all applicants for employment. Discrimination on the basis of sex, race, religion, color, national origin, ancestry, disability, medical condition, marital status, sexual orientation, or other protected categories is prohibited and unlawful.



每個人都應該得到公平的對待。



SFPD

官員接受不偏不倚的程序及正義 培訓。我們的目標是確保公平 公正的警務。

我們致力提供所有安全及尊重。

想了解更多地消除偏見並增加問責制,請上網到我們的網站sanfranciscopolice.org/progress。 要提交投訴請訪問sanfranciscopolice.org/complaint。





Everyone deserves to be treated fairly.

SFPD officers undergo
Implicit Bias & Procedural Justice
training.
Our goal is ensure fair impartial

Our goal is ensure fair, impartial community policing.

We're dedicated to providing Safety With Respect for All.

Learn about our ongoing efforts to eliminate bias and increase accountability at sanfranciscopolice.org/progress.

To file a complaint, visit sanfranciscopolice.org/complaint.





Todos merecemos ser tratados con justicia.

Los oficiales de SFPD se someten a entrenamiento de imparcialidad y justicia procesal. Nuestro objetivo es garantizar policía comunitaria justa y imparcial.

Estamos dedicados a brindar seguridad con respeto para todos.

Conozca nuestros esfuerzos para eliminar el sesgo y elevar la responsabilidad en: sanfranciscopolice.org/progress. Para presentar una queja, visite: sanfranciscopolice.org/complaint.

DEFINITION OF SUSPICIOUS ACTIVITY

Suspicious activity is any observed behavior that could indicate a crime-related incident has been committed, or about to be committed. Unusual items or situations: A vehicle is parked in an odd location, a package/luggage is unattended, a window/door is open that is usually closed, or other out-of-the-ordinary situations occur.

Examples of Suspicious Activity:

- An individual peering into vehicles, to try, and locate any valuables left unattended.
- An individual trying door handles to vehicles, and/or residences to gain access to the vehicle and/ or residence.
- An individual checking front doors of residences to locate any unattended packages, or individuals following delivery trucks to see where the truck is dropping off packages.



CRIME DEFINITIONS

Definitions

Robbery – Robbery is the taking of property from another by using force or by using fear.

Assault – An assault is an unlawful attempt, coupled with the present ability, to commit a violent injury on another person.

Battery - (Misdemeanor battery) is any willful and unlawful touching of another.

(Felony battery) is the use of force or violence upon the person of another that causes serious bodily injury.

*Assault is when a person swings their arm and <u>battery</u> is when that arm makes contact with another person.

Aggravated Assault – Assault upon another person with a deadly weapon or instrument other than a firearm or by any means of force likely to produce great bodily injury.

Burglary – The intent upon entry into a property to commit grand theft, petty theft, or any felony.

Grand Theft – Grand theft is theft committed when the value of the money, labor, or property taken exceeds \$950.

Petty Theft – Theft where the value of the property taken is less than \$950.

INTERIM USE OF 730 STANYAN STREET

If the interim use of this location is important to you then you should contact the Mayor's office of Housing and Community Development at the below listed website.

http://sfmohcd.org/730-stanyan



THE NEXT COMMUNITY MEETING IS ON TUESDAY, 09/10/19.

PARK STATION COMMUNITY ROOM 7:00 PM





PARK STATION'S VISION & VALUES



Captain Una Bailey

I absolutely love police work and I love all that we as SFPD can do to help victims, solve and prevent crimes, and I am a firm believer in the power of the community. We, as a department, are only as successful as our partnerships with the community. I learned very early in my career how important community involvement is both in solving and preventing crimes and also in the creation of safe desirable neighborhoods. I look forward to building and maintaining community involvement and relationships over the coming years. I know that when we work together, we will create a district that will be safe and sound for all.

PARK STATION'S SOCIAL MEDIA

San Francisco Police Department



Connect with the SFPD and Your Community Read Our Park Station Newsletters!

Please follow the link below to subscribe to our newsletter:

http://sanfranciscopolice.org/park-newsletters

Please follow us on Twitter:

@SFPDPark

For any questions or concerns, please contact us at Park Station's email:

sfpdparkstation@sfgov.org

WHO AND WHEN TO CALL?

3-1-1: Please contact 3-1-1 when the issue is a not an emergency, yet requires City services or, if you simply have questions regarding City services. Non-emergency situations include the following examples: damage to public property, public trees that requires pruning, defective streets or sidewalks, homeless-related issues. 3-1-1 was developed to help the community inform the appropriate City agency regarding a service request.

SF 3-1-1 APP is available to use on your mobile device. Download the APP and its easy to use for many Non-emergency.

Non- Emergency San Francisco Dispatch Line: Pease call the non- emergency dispatch line (415-553-0123) when the scenario does not need immediate response from the San Francisco Police Department. For example, if there is a loud party, a group of loud juveniles loitering in front of your residence, noise complaints, doubled parked vehicles, suspicious activities, or a homeless/nuisance related issue. The non-emergency line is for situations that require the police, but do not require an <u>immediate</u> police response.

9-1-1, please call 9-1-1 immediately if there is a police, fire, medical, or any other emergency. The purpose of San Francisco's 9-1-1 Emergency Telephone System is to provide the community an immediate response of police, fire, or medical personnel for emergency occurrences. To accomplish this, it is imperative that the calls received on the 9-1-1 line be restricted to those situations that require immediate dispatching of police, paramedic, or fire department personnel. For example, crimes or fires that are in-progress, or medical emergencies.

The San Francisco Police Department district station telephone numbers and emails are not monitored. Questions will be answered in the order we receive them. Station emails are not for making police reports nor for reporting a crime. If you need to make a police report, you can call 415-553-0123 or go to your district police station. **If you have an emergency, please** call 9-1-1.

PARK STATION SECTOR SERGEANTS CONTACTS

Special Events

Officer Alaric Wu <u>alaric.j.wu@sfgov.org</u>

Permits/ Code Abatement

Officer Alaric Wu alaric.j.wu@sfgov.org

Day Lieutenant

Lieutenant Christopher Wilhelm christopher.wilhelm@sfgov.org

Night Lieutenant

Lieutenant David Maron david.s.maron@sfgov.org

Night Lieutenant

Lieutenant Tammy Halley <u>tammy.halley@sfgov.org</u>

Investigations Lieutenant

Lieutenant Eric Altorfer <u>eric.altorfer@sfgov.org</u>

Commanding Officer

Captain Una Bailey <u>una.bailey@sfgov.org</u>

CONTACT INFORMATION

Captain Una Bailey Park Police Station

Commanding Officer 1899 Waller Street

Park Police District San Francisco, CA 94117

415-242-3030 415-242-3000

Emergency Crimes in progress: 911

Number to use if calling 911 from a cell phone: 415-553-8090

SFPD Non Emergency line: 415-553-0123

Park Station Tip line: **415-731-2865**

Operation Outreach Homeless Issues: 415-309-0806

Park District Permits: Officer Wu: 415-242-3033

SFPD Website www.sfgov.org/police (Includes on-line reporting of Theft, Lost Property, Vandalism, Vehicle Burglary or Tampering, Harassing Phone Calls. The SFPD website also provides crime maps.)

SAFE - 415-553-1984, call to learn more about SAFE, schedule a home assessment or start a neighborhood watch.

311: Call **3-1-1** / TTY: **415-701-2323**.

For any questions or concerns, please contact us at Park Station's email:

sfpdparkstation@sfgov.org