

Park Station Newsletter



Thursday, June 20, 2019



Captain Una Bailey
Commanding Officer
Park Station

Inside this issue: Captain's Message 1-2 SFPD Pride Patch Project 3-4 Officers of the Month Community Engagement 6-10 SFPAL Arrest of the Week 12 Crime Map 13 14-15 Crime Stats Distracted Driving 16-17 18-21 SAFE Bike Registry Syringe Disposal 22 Helpful Tips 23-28 Join SFPD 29 Collaborative Reform 30-32 33-34 **Definitions** 730 Stanyan Street 35 Community Meeting 36 Park Station's Vision 37

Please follow the below link to SFPD Chief Scott's message: http://

Resources

38-41

sanfranciscopolice.org/chief



Captain Bailey's Message

Hello all,

Today I want to review again the importance of reporting crimes you witness or are a victim of. Reporting crimes is crucial in a number of ways.

#1 It is important that incidents are documented at the time of the incident. This ensures that the victim's memory of the Incident is fresh and thereby increases the chances of a more accurate and detailed report. (There are some exception to this i.e. when a person is a victim of a serious traumatizing experience their memory maybe better later.)

#2 It allows immediate follow up by the officers and immediate seizure of evidence that could be lost if there is a delay in reporting.

#3 It allows immediate further follow up by our investigative team on any potential leads.

#4 It formally records the event and even though there may not be any leads to follow at the time the incident was reported, it allows all officers in law enforcement access to the report which may be related to other incidents that have been reported or will be reported later. This is especially true of sexual assaults where there are times it involves a repeat offender. If the victims do not report the crime Law enforcement members do not know the crime happened, nor can we follow up on the case nor can we determine if it is related to other cases. It allows the suspect to continue committing crimes, victimizing others because victims have chosen not to report the crime to police.

Continued on following page.......



Next Community

Meeting:

Tuesday, July 9, 2019 7:00p.m.-8:00p.m.

Park Station's Community Room 1899 Waller Street

Please follow the below link to subscribe to our newsletter list: http://sanfranciscopo-lice.org/park-newsletters
Please follow us on Twitter SFPDPark.

CAPTAIN'S MESSAGE CONTINUED...

#5 Many times when cases are related and a suspect is taken into custody the District Attorney can add additional charges for the related cases. Of course this is contingent on additional evidence but a victim's ability to identify a suspect in a case can be enough to charge the case when there are additional cases.

#6 In addition there are cases where an individual is tormenting a neighborhood with a variety of crimes but if community members are not willing to make a report when they see a crime committed and sign a citizen's arrest, there again incidents go unreported and the criminal behavior continues. A citizen's arrest form needs to be signed when a victim or witness sees a misdemeanor crime being committed and the crime has not been committed in the officer's presence. If the victim/witness does not sign the citizen's arrest then the officer cannot arrest the individual for the crime committed.

#7 A citizen signature is not necessary if the crime committed is a felony. The officer can immediately take the suspect into custody. This can happen at the scene when the victim calls 911 and officers respond.

#8 Most importantly if you do not report and document the crime it is as though the crime never happened. Whatever chance we, the SFPD have of solving a crime that has been reported, we have zero chance of solving a crime that has not been reported.

#9 Always call 911 when you see a crime in progress or anytime you or anyone's life is at risk or threatened.

Please know that reporting incidents on Next Door does not constitute making a police report nor does it constitute a notification to the police. If you see a crime being committed call 911 and if you have been a victim of crime ensure you file a report with us so we can do the necessary follow up. Please always be mindful that what is reported on next door or on any other app is not necessarily accurate information.

Please remember we can only succeed by working together and you the members of the community are the people who most help us succeed. Thank you for all your help and I look forward to our continued collaboration.

Take good care Captain Una Bailey

SFPD PRIDE SUV AND PRIDE PATCH



JUNE IS PRIDE MONTH









NEWS RELEASE



City and County of San Francisco POLICE DEPARTMENT MEDIA RELATIONS UNIT

1245 3RD Street, 6TH Floor San Francisco, California 94158



NEWS RELEASE

June 3, 2018 19-072

SFPD Pride Patch Project

San Francisco Police Department officers are celebrating San Francisco Pride by raising funds for Larkin Street Youth Services (https://larkinstreetyouth.org/). During the month of June, SFPD officers will sport rainbow-patterned versions of the department's signature blue and gold patch. Donations for the patches will benefit Larkin Street Youth Services, which supports homeless San Francisco youth, many of whom are LGBTQ.

This project, organized by the San Francisco Police Officers' Pride Alliance and unanimously approved by the San Francisco Police Commission, was developed to show support for San Francisco LGBTQ communities and highlight the inclusiveness of SFPD. Department members hope to encourage positive conversations and inspire other law enforcement agencies partner with local charities that support LGBTQ communities.

In addition to the patches, San Franciscans and visitors during Pride Month should also keep an eye out for SFPD's special Pride SUV on City streets. The Police Officers' Pride Alliance paid for the cost of wrapping the SUV, which will be used for recruitment and community engagement events. Keep an eye out for it and say hello when you spot our officers! Pictures of the Pride Patches and our rainbow SUV are attached to this news release. A video highlighting the project is available at https://vimeo.com/339595642.

###

Tel. 1-415-837-7395 Fax 1-415-837-7249

E-mail: sfpdmediarelations@sfgov.org



OFFICERS OF THE MONTH

Captain Bailey has named Dylan Baldwin, Colleen Fitzpatrick, Matthew Gippner, Antone Haley, Sean O'Rourke and Ashley Slomowitz Officers of the Month for the month of June.

These Officers work as a team, The Captains' Problem Solving Team. This team of Officers are in the Park District apprehending criminals daily. They develop solid cases, they follow up on these cases, write search warrants when necessary and make arrest. This diligent team are a great asset to the San Francisco Police Department.


Officer Gippner



Officer Haley



Officer Fitzpatrick



Officer Slomowitz



Officer Baldwin



Officer O'Rourke

Picture Not Available

Early in the week, the National Weather Service issued a heat advisory for San Francisco. Park Station Sergeants and Officers handed out water during their shift to individuals to help prevent any heat relayed illnesses.

(See the next page of this newsletter for tips on "How to Beat the Heat")



On Friday, May 31st, Officer Granucci conducted her 4th annual presentation to the 5th grade class at Lelycee Francais School at the Ashbury campus. Officer Granucci congratulated 5th grade class (53 students) on their upcoming graduation and wished them safety & success in their next step into middle school!

Officer Granucci discussed topics of safety with social media, paying attention and not being distracted while in public; crossing the street, riding the bus and general safety reminders. The class was very attentive and asked many excellent questions. The class and staff thoroughly enjoyed the presentation, however, the hi-light of the day was the opportunity for the students & staff to check out the SFPD Patrol SUV! Officer Granucci spent some time at the beginning of her shift detailing the car so it looked like new! Officer Granucci handed out stickers calculator rulers to all students

Officer Granucci also presented a set of 4-square balls to the school Administrators & Directors which they were thrilled to receive.



NOPNA BLOCK PARTY

Lieutenant Wilhelm and Sergeant Pereira had chance to visit and talk with Park Districts residents at the NOPNA Block Party on June 1, 2019. The weather was great and everyone had a nice time.



Students from the Chinese Immersion School participated in the Bike, Walk and Roll to School Day. Park Station Officers escorted the students along Waller Street to their school.





Captain Bailey spoke to the students about biking and walking safety before the start of the event.



COFFEE WITH A COP

On Tuesday April 9, 2019 community members met with Captain Bailey and Park Station Officers at Martha & Bros Coffee for Coffee with a Cop. Approximately 25 community members had the chance to talk with Captain Bailey and Park Station Officers about concerns in their neighborhood.

Safety with Respect



SFPAL FOOTBALL



Youth Football & Cheer Registration for the 2019 Season is now Open

Who: Boys and Girls 7-12 years old

Where: Kimbell Playground (Pierce St. & Ellis St.)

Season: August-November

Cost: FREE

Registration: Online at sfpal.org or on-site

For more information please visit our website at sfpal.org or call our office (415)401-4666



SOME OF PARK STATION'S ARRESTS FOR THE WEEK

Driving While Under the Influence/ Area of Portola Dr. -06/09/19 01:18

Officers were stopped at a solid red light west bound on Portola Drive. While waiting for the traffic light to turn green, officers observed a vehicle traveling westbound, drive past their patrol vehicle. The vehicle entered the intersection against the red light, in violation of 21452(a) CVC—and made a right turn at the following intersection without attempting to stop. Officers activated their overhead lights and sirens, and conducted a traffic stop. Upon contact with the driver, officers observed the driver sweating from his face, spoke with a slur, had red and watery eyes, and had the odor of an alcoholic beverage emanating from his breath and person. The driver admitted to the officers that he had a couple of mixed drinks. Officers conducted a field sobriety test and concluded that there was reasonable suspicion the driver was driving under the influence of an alcoholic beverage. Based on results of the field sobriety test, his statements, objective signs he displayed and based on the officers' training and experience. The driver was placed under arrest for 23152(a) CVC (Driving under the influence of any alcoholic beverage). He was transported to County Jail.

Malicious Mischief, Vandalism to Property, Warrant Arrest, Enroute to Outside Jurisdiction / Area of Page St. 06/09/19 20:18

Officers responded to the area of Page Street regarding a report of a vandalism. Dispatch informed officers that a former tenant of the building had broken the back gate door and was last see walking towards Central Ave. and Oak St. While searching for the former tenant in the area and additional call for service was broadcasted regarding a subject acting erratic inside Panhandle Park. Officers responded to the scene and detained the subject. During the investigation officers responded to the scene and detained the subject. During the investigation, officers were able to identify the subject and confirmed he was the former tenant. A computer query revealed the subject had four out of county misdemeanor warrants totaling \$97,500. Subject was placed under arrest and transported to county jail.

Municipal Police Code Violation/ Area of Church Street. - 06/10/19 19:15

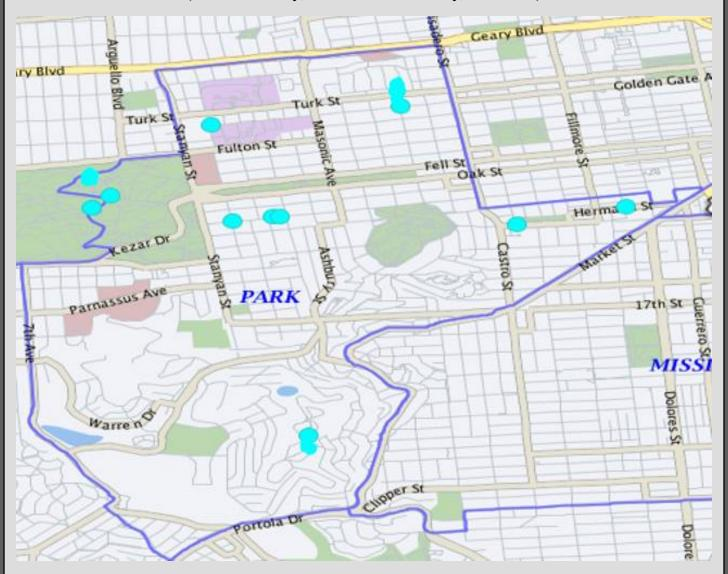
On the above date and time, Officers were dispatched to the area of Church Street and Duboce Avenue, regarding a male subject brandishing a firearm. The caller stated, while riding his bicycle near the southeast corner of Duboce Ave. and Church Street, he observed a male subject yelling at other subjects. He then observed a pistol sticking out of the subject's shorts. He immediately called 911. Dispatch broadcasted the subjects description. Officers arrived and located the subject walking in the area of Buchanan towards Waller Street. Officers exited their patrol vehicle and detained the subject. Officers conducted a search of the subject and located a pellet gun in the subjects back pack. Officers read the subjects Miranda Rights, subject was transported to Park Police Station for further investigation.

Methamphetamine Offense, Warrant Arrest, Enroute to Outside Jurisdiction/ Area of Haight St. -06/11/19 20:01

Officers conducted passing calls in the area of Haight Street. Officers observed an unidentified male standing in front of an establishment swinging a golf club. The area is known as a popular tourist destination and there are frequently large groups of people walking in the area. Officers made contact with the male subject and conducted a wants and warrants check. The computer query revealed he had a \$10,000 warrant for his arrest out of San Mateo County for a violation of 11377(a) H&S and a warrant from Bart Police Department for violation of 647(f) PC with a bail of \$10,000. A query also revealed he was on probation out of San Francisco for a violation of 245(a)(4) PC. Officers conducted a search incident to arrest. Inside the subjects pant pocket, officers located a small amount of crystalline substance (Suspected Methamphetamine).

DISTRICT CRIME MAP

Various Crimes that occurred in the Park District (from Monday, 06/10/19 to Sunday, 06/16/19)



 \bigcirc = Auto Burglaries \bigcirc = Robbery

THEFT FROM VEHICLE

Theft from a Vehicle:

(13 reported incidents of theft from vehicles occurred from 06/10/19 to 06/16/19)

INCIDENT TYPE	DATE / TIME	LOCATION	SUSPECT DESCRIPTION	SUSPECT VEHICLE
06244 - Theft, From Locked Vehicle, >\$950	06/10/2019 09:44:00	Twin Peaks	Unknown	Unknown
06244 - Theft, From Locked Vehicle, >\$950	06/10/2019 11:30:00	Nancy Pelosi Dr / JFK Dr	Unknown	Unknown
06244 - Theft, From Locked Vehicle, >\$950	06/10/2019 15:50:00	Twin Peaks	Unknown	Unknown
06244 - Theft, From Locked Vehicle, >\$950	06/10/2019 19:19:00	Haight St / Shrader St	Unknown	Unknown
06243 - Theft, From Locked Vehicle, \$200-\$950	06/12/2019 03:26:00	Webster St / Hermann St	Unknown	Unknown
06244 - Theft, From Locked Vehicle, >\$950	06/12/2019 10:00:00	Nancy Pelosi Dr / JFK Dr	Unknown	Unknown
06243 - Theft, From Locked Vehicle, \$200-\$950	06/12/2019 15:30:00	1600 Block of Haight St	Unknown	Unknown
06244 - Theft, From Locked Vehicle, >\$950	06/12/2019 23:00:00	Parker Av / Golden Gate Av	Unknown	Unknown
06244 - Theft, From Locked Vehicle, >\$950	06/13/2019 22:00:00	300 Block of Buena Vista Av East	Unknown	Unknown
06244 - Theft, From Locked Vehicle, >\$950	06/14/2019 12:00:00	Nancy Pelosi Dr / Bowling Green Dr	Unknown	Unknown
06233 - Theft, Vehicle Strip, \$200-\$950	06/15/2019 16:00:00	Baker St / Golden Gate Ave	Unknown	Unknown
06244 - Theft, From Locked Vehicle, >\$950	06/15/2019 22:00:00	1600 Block of Haight St.	Unknown	Unknown
06242 - Theft, From Locked Vehicle, \$50-\$200	06/16/2019 14:35:00	Duboce Ave. / Scott St.	Unknown	Unknown

AGGRAVATED ASSAULTS, BURGLARY AND ROBBERY

Aggravated Assault Incidents:

(1 reported incident of aggravated assaults occurred from 06/10/19 to 06/16/19)

INCIDENT TYPE	DATE / TIME	LOCATION	SUSPECT DESCRIPTION	SUSPECT VEHICLE
04013 - Assault, Aggravated, W/ Other Weapon	06/12/2019 03:26:00	Webster St / Hermann St	(B1) Gonzalez, Julian (HM 03/02/64)	N/A

Burglary Incidents:

(2 reported incidents of burglary occurred from 06/10/19 to 06/16/19)

INCIDENT TYPE	DATE / TIME	LOCATION	SUSPECT DESCRIPTION	SUSPECT VEHICLE
05151 - Burglary, Non-residential, For- cible Entry	06/10/2019 03:50:00	700 Block of 14th St	Unknown	Unknown
05012-Burglary, Apartment House, Att. Forcible Entry	06/14/2019 16:30:00	2100 Block of Grove St.	Unknown	Unknown

Robbery Incidents:

(1 reported incidents of robbery occurred from 06/10/19 to 06/16/19)

INCIDENT TYPE	DATE / TIME	LOCATION	SUSPECT DESCRIPTION	SUSPECT VEHICLE
Robbery, Chain Store, W/ Other Weapon	06/16/19 19:36:00	100 Block of Parnassus Ave.	(S1) Unk WF, 35-40, 5'00", 110, BRO	N/A

DISTRACTED DRIVING



Distracted Driving

Distracted driving is anything that takes your eyes or mind off the road. In the smartphone age, distracted driving is the most dangerous when drivers are using their cell phone behind the wheel.

Whether it is talking, emailing, texting, plugging in directions, using an app or scrolling through social media feeds, using a cell phone is not only dangerous, but also illegal.

In 2017, 3,166 people were killed in distracted driving related crashes across the country, or nearly 10 percent of all traffic deaths.

Using a phone to dial, talk or text triples the risk of a driver getting into a crash. Texting is the most alarming distraction. Sending or reading a text takes your eyes off the road for an average of 5 seconds. At 55 mph, that's like driving the length of a football field with your eyes closed.

Other serious driver distractions such as eating, grooming, reaching for objects on the floor, changing clothes or talking with passengers are just as dangerous. The safest thing drivers can do is put down the phone, focus on the road and just drive.







Cell Phone Law



Holding a phone while driving is illegal. Any electronic device must be used in a hands-free manner, such as speaker or voice commands. The law applies when at a stop sign or signal.



To use a phone while driving, it must be mounted on the dashboard, windshield (seveninch square in lower right corner or five-inch square in lower left corner), or center console.



When the phone is mounted, drivers can swipe or tap the screen once to activate or deactivate a feature. It is illegal to swipe multiple times, enter information or text.



A first offense ticket is \$162, with additional offenses costing even more.



You may use your phone while holding it for true emergencies, like calling 911.

For additional driver safety tips and resources, visit gosafelyca.org.

Be part of the solution by resisting the urge to talk or text while driving and "Go Safely, California."















DISTRACTED DRIVING



CALIFORNIA OFFICE OF TRAFFIC SAFETY














It's easy to feel like driving isn't enough when there's so much more to do. It's normal to feel the urge to grab the phone. But we must stay focused on the road. Not only is holding your phone while driving illegal in the State of California, distracted driving is now the number one cause of roadway crashes. Join us in being part of the solution. Grab the wheel with both hands, enjoy the drive and focus on each other. Here are some ways you can prevent driving distracted:

- Silence your phone before you get behind the wheel and keep it mounted in a legally approved location.
- Never text and drive or use apps or social media while driving.
- Do not eat, drink or program your GPS/MP3 player or other devices while driving.
- If a phone call is necessary or you need to reroute your map, pull over to use those dayless.
- If something falls to the floor, pull over to a safe parking spot before trying to reach it.







Go to sfsafe.org/safe-bikes to register your bicycle with the SFPD and SAFE BIKES and for other bicycle theft prevention resources.

@SFPDBikeTheft on Twitter
















LOCK PROTECT REGISTER

sfsafe.org/safe-bikes

SAFE BIKES is a program of San Francisco SAFE in partnership with the SFPD

ANTI-BIKE THEFT TIPS



LOCK PROTECT REGISTER

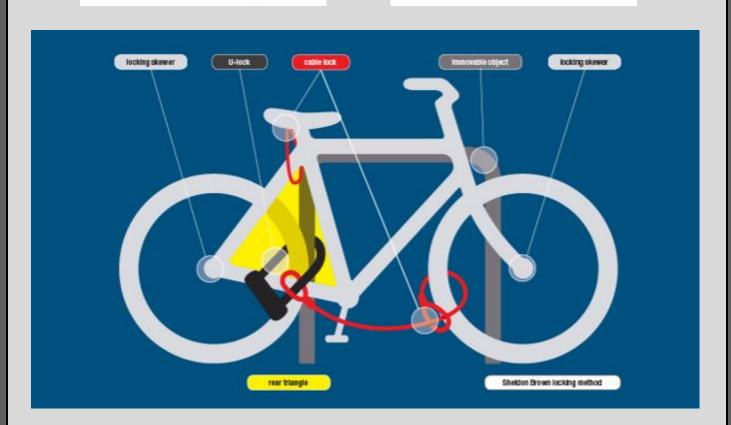
sfsafe.org/safe-bikes

SAFE BIKES and the SFPD recommend the Sheldon Brown Locking Method.

No locking method is 100% foolproof, but this method is highly effective.

GUIDE FOR LOCKING YOUR BIKE:

- Use the smallest U-lock that works for your bike to minimize the amount of space available for a thief to insert a jack or levers.
- Use a hardened steel U-Lock to secure back wheel inside the rear triangle of the bicycle frame.
- Check to make sure U-lock is secured to an immovable metal object.
- Secure front wheel with cable or second U-lock.
 Loop cable around the down tube of the bicycle or secure second U-lock to front wheel and down tube.
- Replace quick release skewers and nutted wheels with keyed locking skewers and nuts to ensure wheels and saddles are locked to the bike frame at all times.
- Check with local bike shop for proper installation of locking skewers and advice.



YOU JUST BOUGHT A NEW BICYCLE-**NOW WHAT?**

FOLLOW THESE STEPS:

- Register and upload receipt and photos of your bicycle at sfsafe.org/safe-bikes.
- Buy a hardened steel U-lock and a secondary lock such as a chain or cable (See locking tools list).
- Replace quick release skewers and nutted wheels with uniquely keyed locking skewers and nuts, which keep wheels and saddles locked to the bike frame at all times.
- Lock your bicycle in your garage the same way you would on the street.
- Take an urban bicycling workshop with the San Francisco Bicycle Coalition to learn safe riding practices. Go to sfbike.org for more information.
- Speak with your local bicycle shop for more help and advice.





TOOLS TO LOCK YOUR BICYCLE

There are many different types of locks for bicycles and many incorrect ways of using them. No locking method is 100% effective.

For best security use a hardened steel U-lock, chain and locking skewers.

U-lock

- · Very good deterrent
- · Use the smallest U-lock that works for your bike to minimize the amount of space available for thief to insert a jack or levers

Chain

· Hardened alloy steel with thickness of at least 3/6" thick and heaviest is best

- Locking . Very good deterrent
- Skewers . Replace all quick release parts
 - Check local bike shops for proper installation

Cable

- · Recommended for secondary locking device
- Good security for movable parts

Bike Theft Prevention Resources can be found at sfsafe.org/safe-bikes. Check it out for important safety information, upcoming events and tools!

PREVENTING BICYCLE THEFT IN GARAGES

Garages and multi-unit apartment buildings with common garage are one of the most vulnerable places for bicycles. Thieves are waiting for the perfect opportunity.

Secure your bicycle in the garage the same way you would on the street!

- Secure to an immovable object or an anchor system.
- Never lock your bike near a window or door.
- Always watch your garage door and make sure it closes completely so unwanted visitors do not enter.
- Contact SAFE at 415-553-1984 or info@sfsafe.org for a residential security survey.

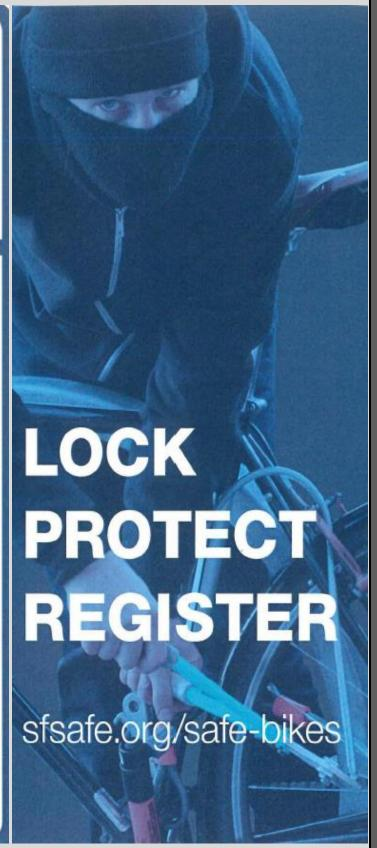


- File a police report through sf-police.org or visit your local police district station.
- Notify SAFE BIKES at info@sfsafe.org or call 415-553-1984.
- Provide pictures and serial numbers for bicycle with the police report and any identifying marks.
- If you don't have a serial number or pictures, track down your serial number from the point of purchase and/or use stock photos and send them to the investigator immediately.
- File an insurance claim.

INTERNET INVESTIGATIONS

- Post pictures of stolen bicycle to Craigslist, set up a Google alert, and use IFTTT.com.
- If bicycle is found, contact the SFPD investigator. DO NOT arrange a meeting and attempt to get your bicycle back.
- Check racklove.com and stolenbikeregistry.com to find your bicycle.
- Follow @SFPDBikeTheft on Twitter for updates on bike theft-related information.

REGISTER YOUR BIKE TODAY! sfsafe.org/safe-bikes



SYRINGE DISPOSAL


HAIGHT ASHBURY & COLE VALLEY RESIDENTS ONLY

IF YOU FIND A SYRINGE

PLEASE DO NOT IGNORE IT
LET'S WORK TOGETHER FOR A SAFER COMMUNITY

IF YOU FEEL COMFORTABLE RESPONDING:

- 1. DO NOT ATTEMPT TO SNAP, BEND OR BREAK ANY PART OF THE NEEDLE. IF THE CAP IS OFF DO NOT ATTEMPT TO RECAP IT.
- 2. DO GET A HARD PLASTIC, PUNCTURE RESISTANT CONTAINER AND A SET OF TONGS OR PLIERS.
- 3. PLACE THE CONTAINER ON THE GROUND NEXT TO THE SYRINGE.
- 4. PICK UP THE SYRINGE IN THE CENTER WITH THE NEEDLE POINTING AWAY FROM YOU AND PLACE THE SYRINGE IN THE CONTAINER.
- 5. SEAL THE CONTAINER AND BRING TO YOUR LOCAL SYRINGE ACCESS PROGRAM OR DROP IT OFF AT A 24-HOUR DISPOSAL SITE.



IF YOU DO NOT FEEL COMFORTABLE RESPONDING:

YOU CAN TEXT HYA AT 415-630-0744 WITH THE LOCATION AND WE WILL RESPOND THE SOONEST WE CAN, MONDAY - FRIDAY.

OR CALL 311

YOUR LOCAL SYRINGE ACCESS PROGRAM IS LOCATED AT 558 CLAYTON (INSIDE THE HAIGHT ASHBURY FREE CLINIC) MONDAY, WEDNESDAY AND FRIDAY FROM 5:30-7:30PM

24 HOUR DISPOSAL BOXES (UNFORTUNATELY THERE ARE NONE NEAR BY)

330 ELLIS ST. GLIDE PARKING LOT 50 IVY STREET NEAR TOM WADDELL CLINIC 76 IVY STREET NEAR PLEASE TOUCH GARDEN 150 GOLDEN GATE AVE. 149 TURK ST. 45 JONES ST.

RING SYSTEM

www.ring.com



(Basic) Video Doorbell

www.sfsafe.org 415) 553-1984

AWARENESS EVERYONE

SAFETY FOR Battery-powered



Quick-release battery Video Doorbell #2



Hardwired Pro

0

(Not Central Monitored) Alarm Security Kit

RING PROTECTION PLUS

LED spotlights and siren

LED spotlights and siren

(Basic) Spotlight Carn

Mounted Hardwired

Professional monitoring with cellular backup, plus unlimited video recordings.

recommend the use of

Closed Circuit

SAFE and SFPD

www.nest.com



NEST Carn Indoor Hardwired

> NEST Carn Outdoor Hardwired

The information provided is intended to

DISCLAIMER

assist you in improving the overall level

of security of your home or property. It is not intended to replace existing

CCTV relies on strategic placement of

cameras, and observation of the

camera's input captured on monitors.

for Video Surveillance

Television System

NEST Hello Doorbell Hardwired

NEST AWARE

24/7 Continuous Recording Monthly subscription for Intelligent Alerts

Clips and Timelapses Activity Zones


SEPTEMBER 2018



HIGH RESOLUTION

If you connect your camera to a DVR or other device, it will also need to be HD Compatible.

SAFE VIDEO SURVEILL



INFRARED (IR)

enables/disables the infrared depending Built-in IR cut-switch that automatically on the light conditions.

IN THE KNOW

ANCE RECOMMENDATIONS

Vider angled lenses help cut down the # of The camera's viewing angle determines Video Surveillance should be utilized at how much space the camera will cover. your property with at least one camera cameras required for overall coverage. facing towards the address street and camera should be registered with the

REGISTER YOUR CAMERA District Attorney's office

sfdistrictattomey.org/register-your-camera

NEST Alarm System

Page 1 of 2

are the most commonly used for

residential dwellings.

particular company and their cameras The cameras found on this document

SAFE and SFPD do not endorse any

or proposed security measures.

RES

- · View and Record in wide-screen from remote viewing
- Pre-Installed 500GB Hard Drive (expandable) up to 3TB
 Longer recording times (up to 30 days) available with use of motion detection and/or resolution adjustments
- 24 LEDS for night vision

Amcrest.com (CCTV)

IP 66 indoor/outdoor weatherproof cameras



Arlo Pro 2 (Arlo.com)

FEATURE

Works with Alexa for voice control
 Flexible powering options use wire-free, plugged in
 7 Days of Cloud Recordings

 855 nn LEDS for night vision(25 ft)
 Arlo Smart adds powerful intelligence to your cameras Customize alerts to detect people, specific zones, and

contact first responders right from your smart phone's lock screen (optional service, includes 1-month trail)

Overview

Note: The following information is specific to commercial and retail establishments; however, can be applied to any location utilizing video surveillance.

Basic set up and maintenance problems can reduce the effectiveness of many systems.

- Resolution is it good enough for facial recognition.
- Camera position are they positioned for clear view of suspect.
- Lighting is it adequate to capture clear images both day and night
- d. Image detail is the recorder set up for best image detail
- e. Maintenance are you maintaining your system properly so it can do its job when needed?

Set Up and Maintenance

- · Backlighting when sun is bright at doorway, images in front appear darker or even black. Use another light source inside to counteract back light.
 - Low Frame Rate saves on drive space and gives better image quality, but you may not get an image at all (now you see him; now you don't)

SAFE VIDEO SURVEILLANCE RECOMENDATIONS

- Obstructions displays and other objects blocking view should be eliminated.
 - Focus Problems must check system regularly to prevent.

Minimum camera resolution should be 480 horizontal lines.

Good cameras have faster lenses (allows more lighting), larger maximum aperture opening (lets more light into the focal point of the camera) and controls image brightness allows brighter images in dim lighting) – the more lighting, the more depth of field (greater depth of field; the more of the scene is in focus)

Focal Length – some cameras zoom in and out while others have a fixed focal length. The type of cameras used depends on what your needs are

Transaction Areas – anything at a transaction point (cash register, toll booth, etc.), the subject's head should fill at least 15% of the total image in the frame, giving the detail you need.

Lines of Sight – lines of sight are always critical, make sure there are no obstructions.

Le right site plan is crucial (retail store blueprint or diagram). Key camera spots are at transaction points (cash registers and entry/exit points) – the more cameras, the better

You want good camera overlap (you want multiple chances to capture good images). Extra coverage is also needed for aisles, restrooms and other key points.

Camera Height - placement is very important, make sure it is as close to eye-level as possible. Otherwise, you might lose out to a baseball cap.

With a good site plan you can make sure you don't have any blind spots (you can toy around with camera positions, and do a test recording to see that you are getting what you want).

and sunlight). Adding more light from a different direction balances lighting, giving better camera clarity (if sunlight is shining through large windows you can tent windows or add screens Example: Artificial lighting (inside store) for cameras may be good in the morning, but by noon, the sun (through a doorway or window) can blow the entire frame out (add lighting to fill in for nterior Lighting – interior lighting can balance bright light from one direction (back lighting) by adding another light source from a different location (add a bank of lights).

Exterior Lighting – if lights are on timers, you must adjust appropriate to seasonal changes (Fall/Winter: gets dark earlier. Spring/Summer: gets dark later).

For more information please contact San Francisco SAFE, | Phone - (415) 553-1984 | Email - info@sfsafe.org

Page 2 of 2


SF311 APP

For non-emergency local government services use

311

For emergency fire, police, and medical services use

911



311 Mobile App

With the SF311 app, users can quickly and easily obtain information about City services and report quality-of-life issues such as graffiti, blocked sidewalks, and potholes.



Smartphone and web users can search a specialized database, designed to provide information on a wide range of topics including birth certificates, property tax resources, and parking meter enforcement dates.





Learn More at sf311.org/mobile

PARK SMART CAMPAIGN

Park Smart!



THE KEYS TO PARKED CAR SAFETY ARE IN YOUR HANDS!

If you love it, don't leave it.

DON'T TEMPT A CAR THIEF!

Car thieves only need seconds to break into your car. So Park Smart, and especially keep your trunk clear.

Take everything with you.







Park Smart!

Safe Habits to Adopt:



Turn off the ignition Never leave your car running unattended



Keep your vehicle & tires in good condition to prevent breakdowns—stranding you in a dark or unfamiliar place



Lock your doors when you get in your car



See something, say something If you see a motorist in distress, call 9-1-1 versus stopping to help



Clear your trunk and take your valuables with you every time you leave your car



If you are being followed, drive to the nearest police or fire station a populated area is a good default





San Francisco Police Department Park Station

DON'T BE A VICTIM OF A BURGLARY!

Burglary Awareness & Prevention Tips for Construction Sites



Securing & Preventing

- 1. Secure all equipment and vehicles at all times.
- Take effort to reduce the visibility of tools and equipment secured in vehicles or on job sites.
- Make use of adequate lighting in conjunction with open chain-link fencing on the perimeter to allow for high visibility to the job site.
- Strongly consider the use of security systems such as alarms and video surveillance. Ensure signage for such is clearly visible.

SPPD Park Station 1899 Waller Street San Francisco, CA 9417 (415) 242-3000

Precautionary Measures

- Photograph all tools.
 Ensure photographs clearly show the associated serial number and/or distinctive markings.
- Ensure job site keys are marked "Do Not Duplicate" and are controlled at all times.
- Attempt to park employee vehicles within visual range of the job site.

Should a Burglary Occur

Immediately contact 911. Be prepared to provide the following information:

- a) Time of incident.
- b) Video (if available).
- c) Items taken (include make, model, description, location taken from, value, photos and serial numbers).
- d) Insurance information.
- e) Owner's information.



SFPD Park Station 1899 Waller Street San Francisco, CA 9411 (415) 242-3000







Whether you live in a single family home, condo, or a large apartment complex in San Francisco, there are a number of ways you can keep your residence safe and secure. Working together as a community with your neighbors and building management can significantly improve your residential safety.

7 Residential Safety Tips



- Garage: When entering or leaving the garage, watch to ensure door shuts completely. Lock stored bikes to a sturdy rack.
- Car: Always lock your vehicle when parked in your garage and remove all valuables. Never leave garage door opener in your vehicle when parked outside your home.
- Spare Key: Never hide spare keys. If you need to have a spare key available, leave it with a trusted neighbor.

- Open Buzzer: When a visitor rings your bell, confirm who it is by intercom before you grant them access. Similarly, never let strangers follow you through the front door.
- Security Cameras & Alarm Systems: Cost effective tools for preventing crime and identifying criminals.
- Clight Timers: Installing timers on the exterior of your residence is an effective and energy efficient way to deter criminal activity.
- Doors/Windows: Always keep doors and windows locked.

Door and Window Safety

Doors:

- · Should be made of solid wood or metal
- Have a single cylinder deadbolt lock and a 1-inch bolt
- Have a front door viewer or peep hole with a 180-degree range
- · Clearly display unit number

Windows:

- Replace if glass is cracked and replace all damaged or missing locks
- Ground level windows should be burglary resistant: consider purchasing windows with reinforcement wire, laminate, or tempered glass
- Polycarbonate plastic or metal grates can be installed over existing ground level windows
- Windows above ground level are not considered secure: if used for ventilation, lock in position and keep open no more than 3 inches

SAFE SAFEY AWARENESS FOR EVERYONE STSAFE OFF

415-553-198

San Francisco SAFE

Empowering Communities to Create a Safer San Francisco

- · Neighborhood Watch
- Community Organizing
- Security Assessments
- Safety Education

Keep property in good repair. Maintain visibility to your neighbors for increased safety.



NOW'S THE TIME

JOIN THE SFPD GO TO SEPDCAREERS.COM





Join the SFPD - and be part of San Francisco's finest!

San Francisco is a world-class city with a world-class police force. From Fisherman's Wharf to Golden Gate Park and from Nob Hill to the Tenderloin, whether we're on foot patrol, horseback, or in squad cars, investigating felonies, responding to emergencies or leading classes on public safety, we're working with you to help keep our community safe.

"The San Francisco Police Department offers qualified men and women the opportunity to make a positive difference in our citizens' daily lives. I encourage you to apply today to see how you can become one of San Francisco's finest."

- Chief William Scott

Applying is easy!

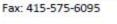
We are accepting Entry Level (Q-2) Police Officer applications. To apply please follow the 2-step process:

- 1. Apply with the City and County of San Francisco at www.jobaps.com/sf (Entry Level (Q-2) Police Officer)
- Go to <u>www.nationaltestingnetwork.com</u>, choose law enforcement and register to take the San Francisco Police Department's Written Examination*.

*As part of this process, you will need to establish an account with NTN. A fee is required to take the written examination. Candidates with demonstrated financial hardship may submit a request to have the fee waived prior to test registration. See "Candidate FAQ #27" on the NTN website (https://nationaltestingnetwork.com/publicsafetyjobs/faqs.cfm) to learn more on how to apply for a fee waiver.

Have Questions? Contact the San Francisco Police Department Recruitment Unit

1245 3rd Street, 5th Floor, San Francisco, CA 94158 Phone: 415-837-7270







The San Francisco Police Department values diversity in its workforce, and is committed to fair and equal treatment of all applicants for employment. Discrimination on the basis of sex, race, religion, color, national origin, ancestry, disability, medical condition, marital status, sexual orientation, or other protected categories is prohibited and unlawful.





- Listening to the communities we serve
- Collaborating to create solutions
- Increasing foot patrols to make neighborhoods safer

We're dedicated to providing Safety With Respect for All.

sanfranciscopolice.org/transparency





Everyone deserves to be treated fairly.

SFPD officers undergo Implicit Bias training. Our goal is ensure fair, impartial community policing.

We're dedicated to providing Safety With Respect for All.

sanfranciscopolice.org/transparency





Through updated policies, new training and de-escalation techniques, we've reduced our use of force by 30% since 2016.

We're dedicated to providing Safety With Respect for All.

sanfranciscopolice.org/transparency

DEFINITION OF SUSPICIOUS ACTIVITY

Suspicious activity is any observed behavior that could indicate a crime-related incident has been committed, or about to be committed. Unusual items or situations: A vehicle is parked in an odd location, a package/luggage is unattended, a window/door is open that is usually closed, or other out-of-the-ordinary situations occur.

Examples of Suspicious Activity:

- An individual peering into vehicles, to try, and locate any valuables left unattended.
- An individual trying door handles to vehicles, and/or residences to gain access to the vehicle and/ or residence.
- An individual checking front doors of residences to locate any unattended packages, or individuals following delivery trucks to see where the truck is dropping off packages.



CRIME DEFINITIONS

Definitions

Robbery – Robbery is the taking of property from another by using force or by using fear.

Assault – An assault is an unlawful attempt, coupled with the present ability, to commit a violent injury on another person.

Battery - (Misdemeanor battery) is any willful and unlawful touching of another.

(Felony battery) is the use of force or violence upon the person of another that causes serious bodily injury.

*Assault is when a person swings their arm and <u>battery</u> is when that arm makes contact with another person.

Aggravated Assault – Assault upon another person with a deadly weapon or instrument other than a firearm or by any means of force likely to produce great bodily injury.

Burglary – The intent upon entry into a property to commit grand theft, petty theft, or any felony.

Grand Theft – Grand theft is theft committed when the value of the money, labor, or property taken exceeds \$950.

Petty Theft – Theft where the value of the property taken is less than \$950.

INTERIM USE OF 730 STANYAN STREET

If the interim use of this location is important to you then you should contact the Mayor's office of Housing and Community Development at the below listed website.

http://sfmohcd.org/730-stanyan



THE NEXT COMMUNITY MEETING IS ON TUESDAY, 07/9/19.

PARK STATION COMMUNITY ROOM 7:00 PM





PARK STATION'S VISION & VALUES



Captain Una Bailey

I absolutely love police work and I love all that we as SFPD can do to help victims, solve and prevent crimes, and I am a firm believer in the power of the community. We, as a department, are only as successful as our partnerships with the community. I learned very early in my career how important community involvement is both in solving and preventing crimes and also in the creation of safe desirable neighborhoods. I look forward to building and maintaining community involvement and relationships over the coming years. I know that when we work together, we will create a district that will be safe and sound for all.

PARK STATION'S SOCIAL MEDIA

San Francisco Police Department



Connect with the SFPD and Your Community Read Our Park Station Newsletters!

Please follow the link below to subscribe to our newsletter:

http://sanfranciscopolice.org/park-newsletters

Please follow us on Twitter:

@SFPDPark

For any questions or concerns, please contact us at Park Station's email:

sfpdparkstation@sfgov.org

WHO AND WHEN TO CALL?

3-1-1: Please contact 3-1-1 when the issue is a not an emergency, yet requires City services or, if you simply have questions regarding City services. Non-emergency situations include the following examples: damage to public property, public trees that requires pruning, defective streets or sidewalks, homeless-related issues. 3-1-1 was developed to help the community inform the appropriate City agency regarding a service request.

SF 3-1-1 APP is available to use on your mobile device. Download the APP and its easy to use for many Non-emergency.

Non- Emergency San Francisco Dispatch Line: Pease call the non- emergency dispatch line (415-553-0123) when the scenario does not need immediate response from the San Francisco Police Department. For example, if there is a loud party, a group of loud juveniles loitering in front of your residence, noise complaints, doubled parked vehicles, suspicious activities, or a homeless/nuisance related issue. The non-emergency line is for situations that require the police, but do not require an <u>immediate</u> police response.

9-1-1, please call 9-1-1 immediately if there is a police, fire, medical, or any other emergency. The purpose of San Francisco's 9-1-1 Emergency Telephone System is to provide the community an immediate response of police, fire, or medical personnel for emergency occurrences. To accomplish this, it is imperative that the calls received on the 9-1-1 line be restricted to those situations that require immediate dispatching of police, paramedic, or fire department personnel. For example, crimes or fires that are in-progress, or medical emergencies.

The San Francisco Police Department district station telephone numbers and emails are not monitored. Questions will be answered in the order we receive them. Station emails are not for making police reports nor for reporting a crime. If you need to make a police report, you can call 415-553-0123 or go to your district police station. **If you have an emergency, please** call 9-1-1.

PARK STATION SECTOR SERGEANTS CONTACTS

Special Events

Officer Alaric Wu <u>alaric.j.wu@sfgov.org</u>

Permits/ Code Abatement

Officer Alaric Wu alaric.j.wu@sfgov.org

Day Lieutenant

Lieutenant Randy Caturay <u>randy.caturay@sfgov.org</u>

Day Lieutenant

Lieutenant Christopher Wilhelm christopher.wilhelm@sfgov.org

Night Lieutenant

Lieutenant David Maron <u>david.s.maron@sfgov.org</u>

Night Lieutenant

Lieutenant Tammy Halley <u>tammy.halley@sfgov.org</u>

Investigations Lieutenant

Lieutenant Eric Altorfer <u>eric.altorfer@sfgov.org</u>

Commanding Officer

Captain Una Bailey una.bailey@sfgov.org

CONTACT INFORMATION

Captain Una Bailey Park Police Station

Commanding Officer 1899 Waller Street

Park Police District San Francisco, CA 94117

415-242-3030 415-242-3000

Emergency Crimes in progress: 911

Number to use if calling 911 from a cell phone: 415-553-8090

SFPD Non Emergency line: **415-553-0123**

Park Station Tip line: 415-731-2865

Operation Outreach Homeless Issues: 415-309-0806

Park District Permits: Officer Wu: 415-242-3033

SFPD Website www.sfgov.org/police (Includes on-line reporting of Theft, Lost Property, Vandalism, Vehicle Burglary or Tampering, Harassing Phone Calls. The SFPD website also provides crime maps.)

SAFE - 415-553-1984, call to learn more about SAFE, schedule a home assessment or start a neighborhood watch.

311: Call **3-1-1** / TTY: **415-701-2323**.

For any questions or concerns, please contact us at Park Station's email:

sfpdparkstation@sfgov.org