

Park Station Newsletter



Thursday, May 2, 2019



Captain Una Bailey Commanding Officer Park Station

Inside this issue:

Captain's Message	1-2
Distracted Driving	3-4
The Kids' Games	5
Community Engagement	6-9
New Playground	10
Job well Done	11
Citizen of the Month	12
Officer of the Month	13
Arrest of the Week	14
Crime Map	15
Crime Stats	16-1 <i>7</i>
Up Coming Events	18-21
SAFE Bile Registry	22-25
Syringe Disposal	26
Helpful Tips	27-32
Definitions	33-34
730 Stanyan Street	35
Community Meeting	36
Park Station's Vision	37
	00 41

Please follow the below link to SFPD Chief Scott's message: http://

sanfranciscopolice.org/chief



Captain Bailey's Message

Hello all,

San Francisco Police Activities League and San Francisco Recreation and Parks will present "The Kids' Games" for track and Field events for girls and boys 5-14 at Kezar Stadium this Sunday, May 5th. All are welcome and its free. Check page 5 of this newsletter for more information.

I want to take the time to remind you all of some basic road safety tips as we make our way through the summer months.

Distracted driving is a big issue and caused 10% of traffic deaths in 2017. Please when driving give your full attention to driving. Please review the following 2 pages of this newsletter for preventative tips on how not to be a distracted driver.

Pedestrians please wear bright clothing especially when walking in the dark. Before entering a cross walk always look at on coming vehicles to ensure they see you. Do not just walk into crosswalk assuming drivers have seen you. If they have not seen you and it requires a sudden stop they may not be able to stop on time. Don't take that risk. Pedestrians please do not cross the street mid-block or out-side the crosswalk. Over the years I have seen numerous reports of pedestrians getting hit by vehicles because they dashed out mid-block to cross the street.

CONTINUED ON THE NEXT PAGE



Next Community

Meeting:

Tuesday, May14, 2019 7:00p.m.-8:00p.m.

Park Station's Community Room 1899 Waller Street

Please follow the below link to subscribe to our newsletter list: http://sanfranciscopolice.org/park-newsletters
Please follow us on Twitter SFPDPark.

CAPTAIN BAILEY'S MESSAGE CONTINUED

Drivers please drive slowly and leave plenty of space between you and the car in front of you. This is just a good tip to follow. Please keep a close eye for pedestrians entering crosswalks and road ways. Drivers remember speed kills and even though you may arrive a few minutes sooner ask yourself is it worth
Striking a pedestrian or bicyclist or the stroller with a child on board?
Arrest and booking?
Weeks of trial/Cost of Court?
\$1000 in fines?
Unito 3 years in prison?

..... Life forever changed?

Learn more about pedestrian safety in San Francisco at walksf.org

Be safe, drive slow and pedestrians be alert.

Captain Una Bailey,

..... Loss of driving privilege?

Park Station

DISTRACTED DRIVING



Distracted Driving

Distracted driving is anything that takes your eyes or mind off the road. In the smartphone age, distracted driving is the most dangerous when drivers are using their cell phone behind the wheel.

Whether it is talking, emailing, texting, plugging in directions, using an app or scrolling through social media feeds, using a cell phone is not only dangerous, but also illegal.

In 2017, 3,166 people were killed in distracted driving related crashes across the country, or nearly 10 percent of all traffic deaths.

Using a phone to dial, talk or text triples the risk of a driver getting into a crash. Texting is the most alarming distraction. Sending or reading a text takes your eyes off the road for an average of 5 seconds. At 55 mph, that's like driving the length of a football field with your eyes closed.

Other serious driver distractions such as eating, grooming, reaching for objects on the floor, changing clothes or talking with passengers are just as dangerous. The safest thing drivers can do is put down the phone, focus on the road and just drive.







Cell Phone Law



Holding a phone while driving is illegal. Any electronic device must be used in a hands-free manner, such as speaker or voice commands. The law applies when at a stop sign or signal.



To use a phone while driving, it must be mounted on the dashboard, windshield (seveninch square in lower right corner or five-inch square in lower left corner), or center console.



When the phone is mounted, drivers can swipe or tap the screen once to activate or deactivate a feature. It is illegal to swipe multiple times, enter information or text.



A first offense ticket is \$162, with additional offenses costing even more.



You may use your phone while holding it for true emergencies, like calling 911.

For additional driver safety tips and resources, visit gosafelyca.org.

Be part of the solution by resisting the urge to talk or text while driving and "Go Safely, California."















DISTRACTED DRIVING



CALIFORNIA OFFICE OF TRAFFIC SAFETY













It's easy to feel like driving isn't enough when there's so much more to do. It's normal to feel the urge to grab the phone. But we must stay focused on the road. Not only is holding your phone while driving illegal in the State of California, distracted driving is now the number one cause of roadway crashes. Join us in being part of the solution. Grab the wheel with both hands, enjoy the drive and focus on each other. Here are some ways you can prevent driving distracted:

- Silence your phone before you get behind the wheel and keep it mounted in a legally approved location.
- Never text and drive or use apps or social media while driving.
- Do not eat, drink or program your GPS/MP3 player or other devices while driving.
- If a phone call is necessary or you need to reroute your map, pull over to use those dayices
- If something falls to the floor, pull over to a safe parking spot before trying to reach it.





THE KIDS' GAMES

SFPAL AND SAN FRANCISCO RECREATION & PARKS PRESENT

THE KIDS' CAMIES

EREE!

AT KEZAR

TRACK & FIELD EVENTS FOR GIRLS AND BOYS 5-14

SUNDAY, MAY 5



50 METERS



100 METERS



LONG JUMP

SCHEDULE

8AM: Registration

9AM—9:30AM: Opening Ceremony

9:30AM—12PM: Heats

12PM: Lunch



REGISTER ONLINE AT SFRECPARK.ORG/REGISTER

Activity #20574

For sponsorship information please contact Sabine Medrano at admin@sfpal.org



KEZAR STADIUM

670 KEZAR DRIVE

SAN FRANCISCO



NEXT COFFEE WITH A COP

COFFEE WITH A COP



Safety with Respect

Join Park Station Police Officers for **Coffee with a Cop** at this popular Haight Street coffee shop. **COFFEE CANTATA** is located at 1708 Haight Street. On Tuesday May 14, 2019 Officers will be available from 10-11:30 AM. At this informal event you can meet and get to know your local Police Officers.



COFFEE WITH A COP

On Tuesday April 9, 2019 community members met with Captain Bailey and Park Station Officers at Martha & Bros Coffee for Coffee with a Cop. Approximately 25 community members had the chance to talk with Captain Bailey and Park Station Officers about concerns in their neighborhood.

Safety with Respect



COMMUNITY ENGAGEMENT

Students from the Chinese Immersion School participated in the Bike, Walk and Roll to School Day. Park Station Officers escorted the students along Waller Street to their school.






Captain Bailey spoke to the students about biking and walking safety before the start of the event.



COMMUNITY ENGAGEMENT

On April 25,2019, Officer Granucci discussed traffic and community safety awareness at Clarendon Elementary School, the picture below shows Officer Granucci in Ms. Rauchwerger 2nd grade class. All students were given SFPD stickers, SFPD safety coloring books & crayons.



NEW PLAYGROUND

On April 25, 2019, a groundbreaking event took place at the Panhandle Park for the new Panhandle Playground. The picture below shows Captain Bailey and children participating in the ceremonial, "First Shovel of Dirt."







The above picture is Mayor Breed during the groundbreaking ceremony.

THANK YOU

A JOB WELL DONE

On February 10, 2019 at approximately 6:00 PM Officers responded to Fulton and Masonic and a report of a stolen laptop. The first Officers arrived on scene and met with the victim and a witness. Officer Villaarin and Officer Salazar gave a detailed description over their police radios of the suspects and the laptop that was stolen.

The following Sergeants and Officers responded to the area to search for the suspects and stolen laptop: Sgt. O'Malley, Sgt. Friedman, Sgt. Salazar, Ofc. Aguirre, Ofc. Riechsteiner, Ofc. Cheng, Ofc. Asare, Ofc. Lewis, Ofc. Coronado, Ofc. Prescott, Ofc. Murphy, and Ofc. Street. A short time later one of the suspects was seen hiding between two vehicles, this suspect was detained. The victim and witness could not positively identify the suspect as the person who stole the laptop, so he was released.

The above Sergeants and Officers continued to search the area for the others suspects and stolen laptop. Unfortunately they were not located, but the laptop was found in the area where the suspect was hiding and it was returned to the victim. This investigation took a total team effort. The victim was very appreciative of the all the work the Sergeants and Officers did to get her laptop back and sent the following thank you note.

I WANT TO MAKE SURE THE SUPERVISOR OF OFFICER AARON VILLARING HE3355 AND AIS TEAM IS AWARE OF THEIR INCREDIBLE PERFORMANCE LAST WEEK, I'M SPREADING THE WORD ABOUT THE AWESOME JOB THE STAD IN THE RETRIEVAL AND RETURN OF MY STOLEN LAPTOR, YOUR INCIDENT 4190 102 702. THIS IS A REAT PRACTICALLY UNKEARD OF THESE THAYS, YET OFFICER VILLARIN AND HIS TEAM SOMEHOW PULLED, IT OFF, FOR WHICH THEY ARE SO APPRECIATED AND I AM SO GRATEFUL.

THANK YOU THANK YOU THANK YOU AGAIN, YOU GUYS, FOR AN AWESOME JOB-YOU REALLY CAME THROUGH AND TOTALLY ROCKED MY WORLD I (KEEP UP THE SUPERIERO HOTON AND SOON YOU'LL HAVE EVERYONE LOVING YOU)

A HAM!

ARPIL.

A HAM!

ARPIL.

ARPILL.

ARPIL.

ARPIL.

ARPIL.

ARPIL.

ARPIL.

ARPIL.

ARPILL.

ARRIVELL.

ARRIVE

CITIZEN OF THE MONTH

Captain Bailey has named Marylou Para and her cousin Olivia Para Citizens Of The Month for the month of April

This month I am nominating Marylou Para and Oliva Para as our citizens of the month. Although their home was a victim of a burglary Marylou and Olivia had taken several steps that allowed us the SFPD to successfully arrest the perpetrator in their case.

#1 The home has an app (part of the NEST program) which notifies them when someone opens their door.

#2 The home has a surveillance camera that provided video footage of the suspect entering their home and exiting with the stolen items

#3 One of the stolen items taken was a device that had a tracker which allowed them to track the device to a tent in the Mission.

#4 At this time they smartly called the police. Marylou assured me she would never have approached the suspect/s and that is why she immediately called the police.

#5 Police responded and made the arrest of the individual who was in possession of the stolen property. This individual was on probation for burglary. All the victim's property was recovered.

What a great end to an invasion of their home. This victim's success was based on all the steps she and her cousin had taken to keep their home secure and safe and even though the culprit had made entry into her home her proactive steps allowed us to make an arrest.

Thank you Marylou and Olivia, congratulations.

Takeaway lesson- get your surveillance camera, your app that notifies you of someone entering your home and put a tracker on any device that is of value.

Be safe and do everything you can to prevent being a victim but if you are take all the precautions that will allow us to take these predators into custody.

OFFICER OF THE MONTH

Captain Bailey has named Mike Chicas Officer of the Month for the month

of April



OFFICER OF THE MONTH
Mike Chicas

Officer Chicas began his career in law enforcement in 1996. He worked for the Redwood City Police Dept. for 4 years, followed by 13 years with the Belmont Police Department before joining the SFPD in 2013. He has held many specialty assignments during his career and is currently assigned as one of the traffic units for Park Station. Officer Chicas has been a Specialist with the Department's Special Operations Group for almost 4 years. Officer Chicas enjoys working in the Park District because of the scenery. In his off time he enjoys playing soccer with the SFPD soccer team, ice hockey, working out and enjoys commuting on his bicycle to work.

Some of Park Station's Arrests for the Week

Burglary, Vehicle (arrest made) 400 block of Warren Drive 4/22/19 06:35

Park Station Officers were flagged down by a frantic citizen regarding an auto boost that had just occurred. The citizen told the officers that he discovered a person in his vehicle and that person was now at a muni bus stop. The citizen provided the officers with a cell phone picture of the suspect. Additional officers responded to assist and were able to locate and detain the suspect a short distance away. A positive cold show was conducted and the suspect was placed under arrest at the scene. The suspect was booked accordingly for the above listed charge and transferred to County Jail.

Warrant Arrest, Local SF Warrant/ Area of Fell St. -04/22/19 04:18

Officers observed a female in a parking lot who was in violation of 25(a) MPC (No Trespassing). Officers made contact with subject and a warrants check revealed that she had an outstanding no bail felony burglary warrant for her arrest. Female subject was transported to County Jail.

Sex Offender, Failure to Register for Sexual Assault of Adult; Warrant Arrest 4/24/19 0737 hours

Officers responded to Central / Page Streets regarding an unknown suspect looking into garages and windows. Upon arrival, officers made contact with an individual, on the unit block Central Ave, matching the description of the unknown suspect. The unknown suspect was identified as Edward Van Right. A computer query of Van Right revealed that he had an active No Bail CDC Parole Arrest Warrant and was a sex offender who had failed to register. Subsequently, officers took Van Right into custody and transported him to County Jail.

Driving, License Suspended or Revoked/ Area of Nancy Pelosi Drive. 04/24/19 20:12

While Officers were approaching the area of Nancy Pelosi Drive, Officers observed a vehicle failing to come to a full and complete stop. The vehicle continued to travel at a high rate of speed. Officers made contact with the driver of the vehicle, a records check was conducted and showed that the driver had a suspended license. Driver was issued a citation. The driver's vehicle was parked at the scene.

Malicious Mischief, vandalism to property, Battery/ Area of Haight Street. 04/26/19 15:50

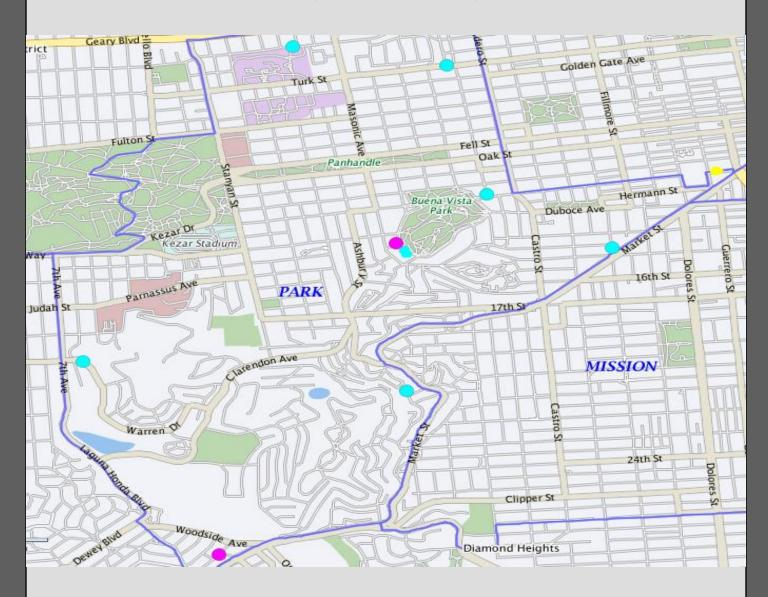
Officers were flagged down by an employee of a Goodwill store in the area of Haight Street. An employee pointed at a female subject who was yelling profanities. Officers observed the female subject shouting profanities and making erratic movements. Officers announced their presence and gave verbal commands, but the female subject continued to ignore the Officers and tried to walk away from the scene. Additional units arrived at the scene, Officers were able to detain the female subject. The Officers conducted an investigation and determined that the subject vandalized the dressing room door at the Goodwill store, by kicking the door. The employee at the Goodwill store signed a Citizen's Arrest Form for vandalism. The subject was cited for vandalism and released from the scene. Due to her erratic behavior, unintelligible speech, and her disheveled appearance, a medic was called to assess the subject. The subject told the medic that she ingested "crystal." The medic transported the subject to the hospital for further treatment.

Malicious Mischief, Vandalism to Property 4/27/19 1448 hours

Park Station Officer responded to Duboce Ave and Church St. regarding a suspect who just broke several Muni bus stop glass panels. Dispatch put out the description of the suspect for the responding Officers. Shortly after, the suspect was detained without further incident. After the Officer's initial investigation and interviews of witnesses at the scene, the suspect was placed under arrest. Later the suspect admitted to breaking the windows because he was mad. The suspect was booked accordingly for the above listed charge and transported to County Jail.

DISTRICT CRIME MAP

Various Crimes that occurred in the Park District (from Monday, 04/22/19 to Sunday, 04/28/19)



 \bigcirc = Auto Burglaries \bigcirc = Robbery

O= Assaults O= Burglary

THEFT FROM VEHICLE

Theft from a Vehicle:
(7 reported incidents of theft from vehicles occurred from 04/22/19 to 04/28/19)

INCIDENT TYPE	DATE / TIME	LOCATION	SUSPECT DESCRIPTION	SUSPECT VEHICLE
Theft, From Locked Vehicle, >\$950	04/22/2019 06:35:00	400 block of Warren Dr	Donaldson, Elijah	N/A
Theft, From Locked Vehicle, >\$950	04/23/2019 04:00:00	Unit block of Broderick St	Unknown	Unknown
Theft, From Locked Vehicle, >\$950	04/24/2019 15:00:00	100 block of Sanchez St	Unknown	Unknown
Theft, From Locked Vehicle, >\$950	04/25/2019 03:00:00	Graystone Tr / Corbett Ave	Unknown	Unknown
Theft, From Locked Vehicle, >\$950	04/27/2019 00:00:00	500 block of Buena Vista Ave West	Unknown	Unknown
Theft, From Locked Vehicle, >\$950	04/27/2019 02:00:00	300 block of Anza St	Unknown	Unknown
Theft, From Locked Vehicle, >\$950	04/27/2019 10:00:00	Turk St / St Joseph's Ave	(S1) BM 20-25, (S2) BM 20-25	Black Volvo CA 4MYX635

AGGRAVATED ASSAULTS AND BURGLARY

Aggravated Assault Incidents:

(1 reported incident of aggravated assaults occurred from 04/22/19 to 04/28/19)

INCIDENT TYPE	DATE / TIME	LOCATION	SUSPECT DESCRIPTION	SUSPECT VEHICLE
Assault, Aggravated, W/ Other Weapon	04/25/2019 09:35:00	Unit block of Waller St	Gordon, Carlos	N/A

Burglary Incidents:

(2 reported incidents of burglary occurred from 04/22/19 to 04/28/19)

INCIDENT TYPE	DATE / TIME	LOCATION	SUSPECT DESCRIPTION	SUSPECT VEHICLE
Burglary, Hot Prowl, Unlawful Entry	04/24/2019 04:20:00	Unit block of Ulloa St	Unknown	Unknown
Burglary, Apartment House, Unlawful Entry	04/27/2019 00:00:00	Unit block of Java St	Unknown	Unknown

Robbery Incidents:

(0 reported incidents of robbery occurred from 04/22/19 to 04/28/19)

INCIDENT TYPE	DATE / TIME	LOCATION	SUSPECT DESCRIPTION	SUSPECT VEHICLE

LAW ENFORCEMENT CADETS

San Francisco Police Activities League

LAW **ENFORCEMENT** CADETS

- Gain leadership and career skills
 - Character development
 - Community service
- Internship at SFPD Stations/ Bureaus

4-week summer training at the SF Police Academy June 10 - July 3, 2019

Minimum qualifications:

- 14 20 years old
- Reside or attend school in San Francisco
 - Enrolled in high school/college
 - Have and maintain a 2.0 CPA
- Pass SFPD criminal history background check

Interested?

Attend the information session: Saturday, April 6th

10:30am - 11:30am

Wednesday, April 10th 6:00pm -7:00pm

Complete the application online http://www.sfpal.org/programs/law-enforcement-cadets

Cadets@SFPAL.org. (415) 401-4666

Application due by 5:00pm Monday, May 6, 2019







SFPAL FOOTBALL



Youth Football & Cheer Registration for the 2019 Season is now Open

Who: Boys and Girls 7-12 years old

Where: Kimbell Playground (Pierce St. & Ellis St.)

Season: August-November

Cost: FREE

Registration: Online at sfpal.org or on-site

For more information please visit our website at sfpal.org or call our office (415)401-4666



UP COMING EVENTS



Family
Wealth
Forum
May 11, 2019

Register today: sfassessor.org/familywealthforum

Learn about building your family's assets and estate planning for the future

Date: Saturday, May 11, 2019

Time: 10:00 am - 1:00 pm

Location: Southeast Community Facility

1800 Oakdale Avenue San Francisco, CA 94124

Event offers: One-on-one counseling with experts

Multilingual workshops Informative exhibitors

Who should Current & prospective homeowners

attend: Families & seniors

Those seeking advice on estate planning

and family finances

Register for

the event: sfassessor.org/familywealthforum

More info: (415) 554-7434

Brought to Office of San Francisco you by: Assessor Carmen Chu

Free admission!



UP COMING EVENTS



SFBAYOU

Benefiting Special Olympics Northern California Torch Run



DATE: Saturday, June 1, 2019
TIME: 5:00 P.M.—9:00 P.M.

Cost: \$55 Per Person or \$550 a Table

LOCATION: Recology

900-7th Street

San Francisco, CA 94107


Join our Masquerade Banquet! Enjoy a fabulous evening with

Cajun food, live music and a silent auction. All proceeds benefit

Special Olympics. To register for the event please visit www.sfpdforsonc.com or contact Sergeant Ray Padmore

415-558-5539 or Ms. Katie Ostrom 925-212-3852 or

katieo@sonc.org for additional information.









Go to sfsafe.org/safe-bikes to register your bicycle with the SFPD and SAFE BIKES and for other bicycle theft prevention resources.

@SFPDBikeTheft on Twitter
















LOCK PROTECT REGISTER

sfsafe.org/safe-bikes

SAFE BIKES is a program of San Francisco SAFE in partnership with the SFPD

ANTI-BIKE THEFT TIPS



LOCK PROTECT REGISTER

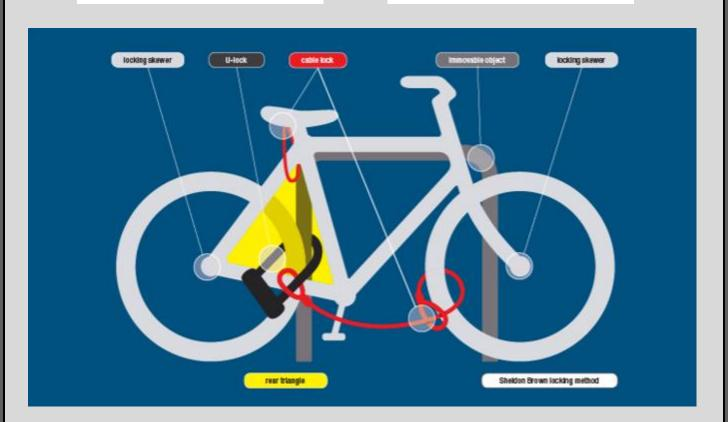
sfsafe.org/safe-bikes

SAFE BIKES and the SFPD recommend the Sheldon Brown Locking Method.

No locking method is 100% foolproof, but this method is highly effective.

GUIDE FOR LOCKING YOUR BIKE:


- Use the smallest U-lock that works for your bike to minimize the amount of space available for a thief to insert a jack or levers.
- Use a hardened steel U-Lock to secure back wheel inside the rear triangle of the bicycle frame.
- Check to make sure U-lock is secured to an immovable metal object.
- Secure front wheel with cable or second U-lock.
 Loop cable around the down tube of the bicycle or secure second U-lock to front wheel and down tube.
- Replace quick release skewers and nutted wheels with keyed locking skewers and nuts to ensure wheels and saddles are locked to the bike frame at all times.
- Check with local bike shop for proper installation of locking skewers and advice.



YOU JUST BOUGHT A NEW BICYCLE-**NOW WHAT?**

FOLLOW THESE STEPS:

- Register and upload receipt and photos of your bicycle at sfsafe.org/safe-bikes.
- Buy a hardened steel U-lock and a secondary lock such as a chain or cable (See locking tools list).
- Replace quick release skewers and nutted wheels with uniquely keyed locking skewers and nuts, which keep wheels and saddles locked to the bike frame at all times.
- Lock your bicycle in your garage the same way you would on the street.
- Take an urban bicycling workshop with the San Francisco Bicycle Coalition to learn safe riding practices. Go to sfbike.org for more information.
- Speak with your local bicycle shop for more help and advice.





TOOLS TO LOCK YOUR BICYCLE

There are many different types of locks for bicycles and many incorrect ways of using them. No locking method is 100% effective.

For best security use a hardened steel U-lock, chain and locking skewers.

U-lock

- Very good deterrent
- · Use the smallest U-lock that works for your bike to minimize the amount of space available for thief to insert a jack or levers

Chain

· Hardened alloy steel with thickness of at least 3/6" thick and heaviest is best

- Locking . Very good deterrent
- Skewers . Replace all quick release parts
 - Check local bike shops for proper installation

Cable

- · Recommended for secondary locking device
- · Good security for movable parts

Bike Theft Prevention Resources can be found at sfsafe.org/safe-bikes. Check it out for important safety information, upcoming events and tools!

PREVENTING BICYCLE THEFT IN GARAGES

Garages and multi-unit apartment buildings with common garage are one of the most vulnerable places for bicycles. Thieves are waiting for the perfect opportunity.

Secure your bicycle in the garage the same way you would on the street!

- Secure to an immovable object or an anchor system.
- Never lock your bike near a window or door.
- Always watch your garage door and make sure it closes completely so unwanted visitors do not enter.
- Contact SAFE at 415-553-1984 or info@sfsafe.org for a residential security survey.

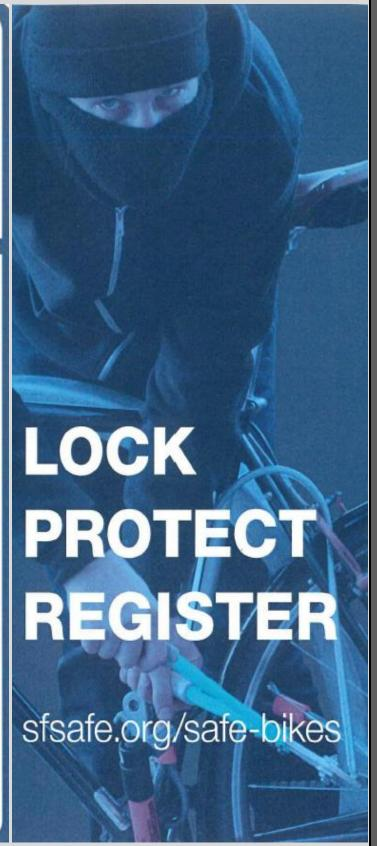


- File a police report through sf-police.org or visit your local police district station.
- Notify SAFE BIKES at info@sfsafe.org or call 415-553-1984.
- Provide pictures and serial numbers for bicycle with the police report and any identifying marks.
- If you don't have a serial number or pictures, track down your serial number from the point of purchase and/or use stock photos and send them to the investigator immediately.
- File an insurance claim.

INTERNET INVESTIGATIONS

- Post pictures of stolen bicycle to Craigslist, set up a Google alert, and use IFTTT.com.
- If bicycle is found, contact the SFPD investigator. DO NOT arrange a meeting and attempt to get your bicycle back.
- Check racklove.com and stolenbikeregistry.com to find your bicycle.
- Follow @SFPDBikeTheft on Twitter for updates on bike theft-related information.

REGISTER YOUR BIKE TODAY! sfsafe.org/safe-bikes



SYRINGE DISPOSAL

HAIGHT ASHBURY & COLE VALLEY RESIDENTS ONLY

IF YOU FIND A SYRINGE

PLEASE DO NOT IGNORE IT
LET'S WORK TOGETHER FOR A SAFER COMMUNITY

IF YOU FEEL COMFORTABLE RESPONDING:

- 1. DO NOT ATTEMPT TO SNAP, BEND OR BREAK ANY PART OF THE NEEDLE. IF THE CAP IS OFF DO NOT ATTEMPT TO RECAP IT.
- 2. DO GET A HARD PLASTIC, PUNCTURE RESISTANT CONTAINER AND A SET OF TONGS OR PLIERS.
- 3. PLACE THE CONTAINER ON THE GROUND NEXT TO THE SYRINGE.
- 4. PICK UP THE SYRINGE IN THE CENTER WITH THE NEEDLE POINTING AWAY FROM YOU AND PLACE THE SYRINGE IN THE CONTAINER.
- 5. SEAL THE CONTAINER AND BRING TO YOUR LOCAL SYRINGE ACCESS PROGRAM OR DROP IT OFF AT A 24-HOUR DISPOSAL SITE.



IF YOU DO NOT FEEL COMFORTABLE RESPONDING:

YOU CAN TEXT HYA AT 415-630-0744 WITH THE LOCATION AND WE WILL RESPOND THE SOONEST WE CAN, MONDAY - FRIDAY.

OR CALL 311

YOUR LOCAL SYRINGE ACCESS PROGRAM IS LOCATED AT 558 CLAYTON (INSIDE THE HAIGHT ASHBURY FREE CLINIC) MONDAY, WEDNESDAY AND FRIDAY FROM 5:30-7:30PM

24 HOUR DISPOSAL BOXES (UNFORTUNATELY THERE ARE NONE NEAR BY)


330 ELLIS ST. GLIDE PARKING LOT 50 IVY STREET NEAR TOM WADDELL CLINIC 76 IVY STREET NEAR PLEASE TOUCH GARDEN 150 GOLDEN GATE AVE. 149 TURK ST. 45 JONES ST.

SAFE VIDEO SURVEILL

SEPTEMBER 2018

HIGH RESOLUTION

If you connect your camera to a DVR or other device, it will also need to be HD Compatible.



INFRARED (IR)

enables/disables the infrared depending Built-in IR cut-switch that automatically on the light conditions.

IN THE KNOW

ANCE RECOMMENDATIONS

Vider angled lenses help cut down the # of The camera's viewing angle determines Video Surveillance should be utilized at how much space the camera will cover. your property with at least one camera cameras required for overall coverage. facing towards the address street and camera should be registered with the

REGISTER YOUR CAMERA District Attorney's office

sfdistrictattomey.org/register-your-camera

RING SYSTEM www.ring.com



(Basic) Video Doorbell

www.sfsafe.org 415) 553-1984

AWARENESS EVERYONE

SAFETY FOR Battery-powered



Quick-release battery Video Doorbell #2



Hardwired

Pro

0

LED spotlights and siren Mounted Hardwired

LED spotlights and siren

(Basic) Spotlight Carn

(Not Central Monitored) Alarm Security Kit

RING PROTECTION PLUS

Professional monitoring with cellular backup, plus unlimited video recordings.

recommend the use of

Closed Circuit

SAFE and SFPD



NEST Carn Indoor Hardwired

> NEST Carn Outdoor Hardwired

The information provided is intended to

DISCLAIMER

assist you in improving the overall level

of security of your home or property. It is not intended to replace existing

NEST Hello Doorbell Hardwired

NEST AWARE

24/7 Continuous Recording Clips and Timelapses Intelligent Alerts

Activity Zones

www.nest.com

CCTV relies on strategic placement of

cameras, and observation of the

camera's input captured on monitors.

for Video Surveillance

Television System



Monthly subscription for



particular company and their cameras The cameras found on this document

SAFE and SFPD do not endorse any

or proposed security measures.

NEST Alarm System

Page 1 of 2

are the most commonly used for

residential dwellings.

- View and Record in wide-screen from remote viewing
- Pre-Installed 500GB Hard Drive (expandable) up to 3TB Longer recording times (up to 30 days) available with
- use of motion detection and/or resolution adjustments IP 66 indoor/outdoor weatherproof cameras
- 24 LEDS for night vision

Amcrest.com (CCTV)



Arlo Pro 2 (Arlo.com)

 Flexible powering options use wire-free, plugged in 855 nn LEDS for night vision(25 ft) Works with Alexa for voice control 7 Days of Cloud Recordings

contact first responders right from your smart phone's Arlo Smart adds powerful intelligence to your cameras Customize alerts to detect people, specific zones, and lock screen (optional service, includes 1-month trail)

Overview

Note: The following information is specific to commercial and retail establishments; however, can be applied to any location utilizing video surveillance.

Basic set up and maintenance problems can reduce the effectiveness of many systems.

- Resolution is it good enough for facial recognition.
- Camera position are they positioned for clear view of suspect.
- c. Lighting is it adequate to capture clear images both day and night
- d. Image detail is the recorder set up for best image detail
- e. Maintenance are you maintaining your system properly so it can do its job when needed?

Set Up and Maintenance

- · Backlighting when sun is bright at doorway, images in front appear darker or even black. Use another light source inside to counteract back light.
 - Low Frame Rate saves on drive space and gives better image quality, but you may not get an image at all (now you see him; now you don't)

SAFE VIDEO SURVEILLANCE RECOMENDATIONS

- Obstructions displays and other objects blocking view should be eliminated.
- Focus Problems must check system regularly to prevent.

Minimum camera resolution should be 480 horizontal lines.

Good cameras have faster lenses (allows more lighting), larger maximum aperture opening (lets more light into the focal point of the camera) and controls image brightness allows brighter images in dim lighting) – the more lighting, the more depth of field (greater depth of field; the more of the scene is in focus)

Focal Length – some cameras zoom in and out while others have a fixed focal length. The type of cameras used depends on what your needs are

Transaction Areas – anything at a transaction point (cash register, toll booth, etc.), the subject's head should fill at least 15% of the total image in the frame, giving the detail you need.

Lines of Sight - lines of sight are always critical, make sure there are no obstructions

Le right site plan is crucial (retail store blueprint or diagram). Key camera spots are at transaction points (cash registers and entry/exit points) – the more cameras, the better

You want good camera overlap (you want multiple chances to capture good images). Extra coverage is also needed for aisles, restrooms and other key points.

With a good site plan you can make sure you don't have any blind spots (you can toy around with camera positions, and do a test recording to see that you are getting what you want). Camera Height - placement is very important, make sure it is as close to eye-level as possible. Otherwise, you might lose out to a baseball cap.

nterior Lighting – interior lighting can balance bright light from one direction (back lighting) by adding another light source from a different location (add a bank of lights).

and sunlight). Adding more light from a different direction balances lighting, giving better camera clarity (if sunlight is shining through large windows you can tent windows or add screens Example: Artificial lighting (inside store) for cameras may be good in the morning, but by noon, the sun (through a doorway or window) can blow the entire frame out (add lighting to fill in for

Exterior Lighting – if lights are on timers, you must adjust appropriate to seasonal changes (Fall/Winter: gets dark earlier. Spring/Summer: gets dark later).

For more information please contact San Francisco SAFE, | Phone - (415) 553-1984 | Email - info@sfsafe.org

Page 2 of 2


SF311 APP

For non-emergency local government services use

311

For emergency fire, police, and medical services use

911



311 Mobile App

With the SF311 app, users can quickly and easily obtain information about City services and report quality-of-life issues such as graffiti, blocked sidewalks, and potholes.



Smartphone and web users can search a specialized database, designed to provide information on a wide range of topics including birth certificates, property tax resources, and parking meter enforcement dates.





Learn More at sf311.org/mobile

PARK SMART CAMPAIGN

Park Smart!



THE KEYS TO PARKED CAR SAFETY ARE IN YOUR HANDS!

If you love it, don't leave it.

DON'T TEMPT A CAR THIEF!

Car thieves only need seconds to break into your car. So Park Smart, and especially keep your trunk clear.

Take everything with you.







Park Smart!

Safe Habits to Adopt:



Turn off the ignition Never leave your car running unattended



Keep your vehicle & tires in good condition to prevent breakdowns—stranding you in a dark or unfamiliar place



Lock your doors when you get in your car



See something, say something If you see a motorist in distress, call 9-1-1 versus stopping to help



Clear your trunk and take your valuables with you every time you leave your car



If you are being followed, drive to the nearest police or fire station a populated area is a good default





San Francisco Police Department Park Station

DON'T BE A VICTIM OF A BURGLARY!

Burglary Awareness & Prevention Tips for Construction Sites



Securing & Preventing

- 1. Secure all equipment and vehicles at all times.
- Take effort to reduce the visibility of tools and equipment secured in vehicles or on job sites.
- Make use of adequate lighting in conjunction with open chain-link fencing on the perimeter to allow for high visibility to the job site.
- Strongly consider the use of security systems such as alarms and video surveillance. Ensure signage for such is clearly visible.

SFPD Park Station 1899 Waller Street San Francisco, CA 94117 (415) 242-3000

Precautionary Measures

- Photograph all tools.
 Ensure photographs clearly show the associated serial number and/or distinctive markings.
- Ensure job site keys are marked "Do Not Duplicate" and are controlled at all times.
- Attempt to park employee vehicles within visual range of the job site.

Should a Burglary Occur

Immediately contact 911. Be prepared to provide the following information:

- a) Time of incident.
- b) Video (if available).
- c) Items taken (include make, model, description, location taken from, value, photos and serial numbers).
- d) Insurance information.
- e) Owner's information.



SFPD Park Statio 1899 Waller Stree San Francisco, CA 9411 (415) 242-300







Whether you live in a single family home, condo, or a large apartment complex in San Francisco, there are a number of ways you can keep your residence safe and secure. Working together as a community with your neighbors and building management can significantly improve your residential safety.

7 Residential Safety Tips



- Garage: When entering or leaving the garage, watch to ensure door shuts completely. Lock stored bikes to a sturdy rack.
- Car: Always lock your vehicle when parked in your garage and remove all valuables. Never leave garage door opener in your vehicle when parked outside your home.
- Spare Key: Never hide spare keys. If you need to have a spare key available, leave it with a trusted neighbor.

- Open Buzzer: When a visitor rings your bell, confirm who it is by intercom before you grant them access. Similarly, never let strangers follow you through the front door.
- Security Cameras & Alarm Systems: Cost effective tools for preventing crime and identifying criminals.
- Clight Timers: Installing timers on the exterior of your residence is an effective and energy efficient way to deter criminal activity.
- Doors/Windows: Always keep doors and windows locked.

Door and Window Safety

Doors:

- · Should be made of solid wood or metal
- Have a single cylinder deadbolt lock and a 1-inch bolt
- Have a front door viewer or peep hole with a 180-degree range
- · Clearly display unit number

Windows:

- Replace if glass is cracked and replace all damaged or missing locks
- Ground level windows should be burglary resistant: consider purchasing windows with reinforcement wire, laminate, or tempered glass
- Polycarbonate plastic or metal grates can be installed over existing ground level windows
- Windows above ground level are not considered secure: if used for ventilation, lock in position and keep open no more than 3 inches

SAFE SAFETY AWARENESS FOR EVERYONE SESSES OFF

415-553-198

San Francisco SAFE

Empowering Communities to Create a Safer San Francisco

- · Neighborhood Watch
- Community Organizing
- Security Assessments
- Safety Education

Keep property in good repair. Maintain visibility to your neighbors for increased safety.



DEFINITION OF SUSPICIOUS ACTIVITY

Suspicious activity is any observed behavior that could indicate a crime-related incident has been committed, or about to be committed. Unusual items or situations: A vehicle is parked in an odd location, a package/luggage is unattended, a window/door is open that is usually closed, or other out-of-the-ordinary situations occur.

Examples of Suspicious Activity:

- An individual peering into vehicles, to try, and locate any valuables left unattended.
- An individual trying door handles to vehicles, and/or residences to gain access to the vehicle and/ or residence.
- An individual checking front doors of residences to locate any unattended packages, or individuals following delivery trucks to see where the truck is dropping off packages.



CRIME DEFINITIONS

Definitions

Robbery – Robbery is the taking of property from another by using force or by using fear.

Assault – An assault is an unlawful attempt, coupled with the present ability, to commit a violent injury on another person.

Battery - (Misdemeanor battery) is any willful and unlawful touching of another.

(Felony battery) is the use of force or violence upon the person of another that causes serious bodily injury.

*Assault is when a person swings their arm and <u>battery</u> is when that arm makes contact with another person.

Aggravated Assault – Assault upon another person with a deadly weapon or instrument other than a firearm or by any means of force likely to produce great bodily injury.

Burglary – The intent upon entry into a property to commit grand theft, petty theft, or any felony.

Grand Theft – Grand theft is theft committed when the value of the money, labor, or property taken exceeds \$950.

Petty Theft – Theft where the value of the property taken is less than \$950.

INTERIM USE OF 730 STANYAN STREET

If the interim use of this location is important to you then you should contact the Mayor's office of Housing and Community Development at the below listed website.

http://sfmohcd.org/730-stanyan



THE NEXT COMMUNITY MEETING IS ON TUESDAY, 05/14/19.

PARK STATION COMMUNITY ROOM 7:00 PM





PARK STATION'S VISION & VALUES



Captain Una Bailey

I absolutely love police work and I love all that we as SFPD can do to help victims, solve and prevent crimes, and I am a firm believer in the power of the community. We, as a department, are only as successful as our partnerships with the community. I learned very early in my career how important community involvement is both in solving and preventing crimes and also in the creation of safe desirable neighborhoods. I look forward to building and maintaining community involvement and relationships over the coming years. I know that when we work together, we will create a district that will be safe and sound for all.

PARK STATION'S SOCIAL MEDIA

San Francisco Police Department



Connect with the SFPD and Your Community Read Our Park Station Newsletters!

Please follow the link below to subscribe to our newsletter:

http://sanfranciscopolice.org/park-newsletters

Please follow us on Twitter:

@SFPDPark

For any questions or concerns, please contact us at Park Station's email:

sfpdparkstation@sfgov.org

WHO AND WHEN TO CALL?

3-1-1: Please contact 3-1-1 when the issue is a not an emergency, yet requires City services or, if you simply have questions regarding City services. Non-emergency situations include the following examples: damage to public property, public trees that requires pruning, defective streets or sidewalks, homeless-related issues. 3-1-1 was developed to help the community inform the appropriate City agency regarding a service request.

SF 3-1-1 APP is available to use on your mobile device. Download the APP and its easy to use for many Non-emergency.

Non- Emergency San Francisco Dispatch Line: Pease call the non- emergency dispatch line (415-553-0123) when the scenario does not need immediate response from the San Francisco Police Department. For example, if there is a loud party, a group of loud juveniles loitering in front of your residence, noise complaints, doubled parked vehicles, suspicious activities, or a homeless/nuisance related issue. The non-emergency line is for situations that require the police, but do not require an <u>immediate</u> police response.

9-1-1, please call 9-1-1 immediately if there is a police, fire, medical, or any other emergency. The purpose of San Francisco's 9-1-1 Emergency Telephone System is to provide the community an immediate response of police, fire, or medical personnel for emergency occurrences. To accomplish this, it is imperative that the calls received on the 9-1-1 line be restricted to those situations that require immediate dispatching of police, paramedic, or fire department personnel. For example, crimes or fires that are in-progress, or medical emergencies.

The San Francisco Police Department district station telephone numbers and emails are not monitored. Questions will be answered in the order we receive them. Station emails are not for making police reports nor for reporting a crime. If you need to make a police report, you can call 415-553-0123 or go to your district police station. **If you have an emergency, please** call 9-1-1.

PARK STATION SECTOR SERGEANTS CONTACTS

Special Events

Officer Alaric Wu <u>alaric.j.wu@sfgov.org</u>

Permits/ Code Abatement

Officer Alaric Wu alaric.j.wu@sfgov.org

Day Lieutenant

Lieutenant Randy Caturay <u>randy.caturay@sfgov.org</u>

Day Lieutenant

Lieutenant Christopher Wilhelm christopher.wilhelm@sfgov.org

Night Lieutenant

Lieutenant David Maron <u>david.s.maron@sfgov.org</u>

Night Lieutenant

Lieutenant Tammy Halley <u>tammy.halley@sfgov.org</u>

Investigations Lieutenant

Lieutenant Eric Altorfer <u>eric.altorfer@sfgov.org</u>

Commanding Officer

Captain Una Bailey una.bailey@sfgov.org

CONTACT INFORMATION

Captain Una Bailey Park Police Station

Commanding Officer 1899 Waller Street

Park Police District San Francisco, CA 94117

415-242-3030 415-242-3000

Emergency Crimes in progress: 911

Number to use if calling 911 from a cell phone: 415-553-8090

SFPD Non Emergency line: **415-553-0123**

Park Station Tip line: 415-731-2865

Operation Outreach Homeless Issues: 415-309-0806

Park District Permits: Officer Wu: 415-242-3033

SFPD Website www.sfgov.org/police (Includes on-line reporting of Theft, Lost Property, Vandalism, Vehicle Burglary or Tampering, Harassing Phone Calls. The SFPD website also provides crime maps.)

SAFE - 415-553-1984, call to learn more about SAFE, schedule a home assessment or start a neighborhood watch.

311: Call **3-1-1** / TTY: **415-701-2323**.

For any questions or concerns, please contact us at Park Station's email:

sfpdparkstation@sfgov.org